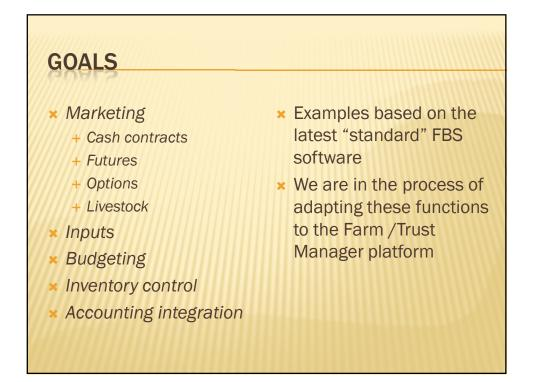
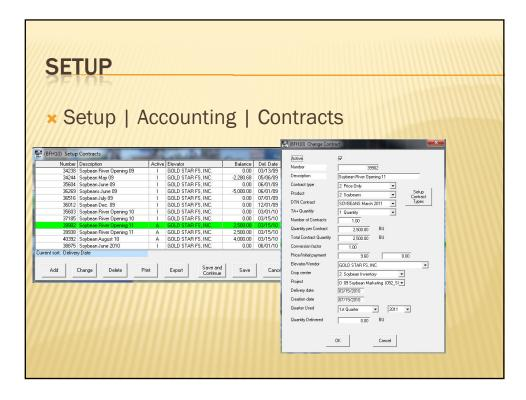
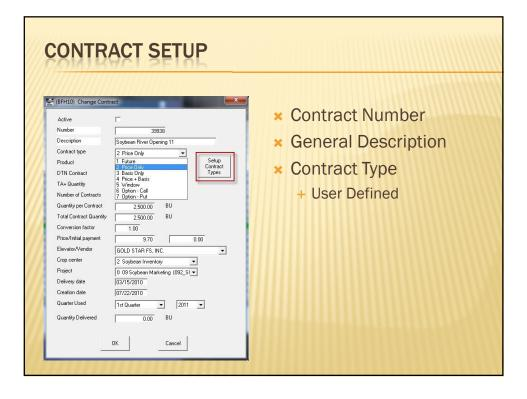
Norm Brown GRAIN CONTRACT REPORTING



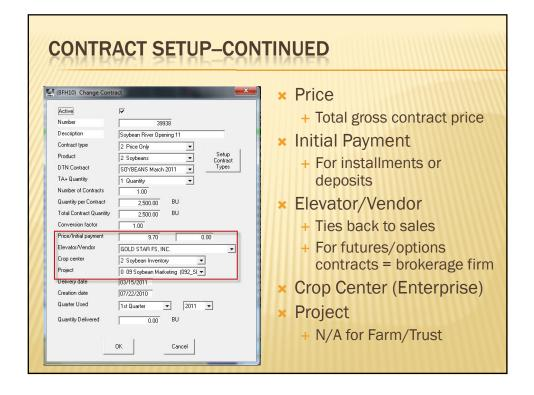




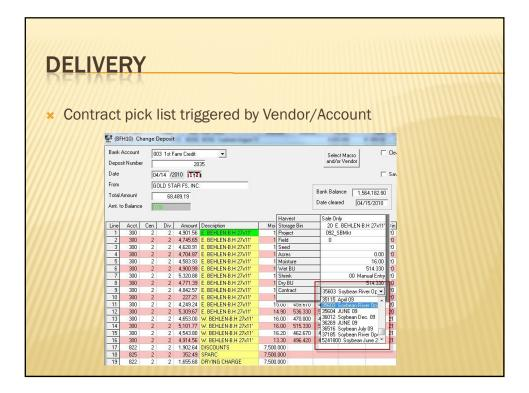
(BFH10) Change Contr	ract	
Active Number Description Contract type Product DTN Contract TA+ Quantity Number of Contracts Quantity per Contract Total Contract Quantity Conversion factor Price/Initial payment Elevator/Vendor Crop center Project Delivery date Creation date Quantity Delivered	39338 Soybean River Opening 11 2 Soybean River Opening 11 2 Soybean River Opening 11 1 Com 3 What 4 Cotion 5 Hoga 6 Calle 7 Other Livestock 8 Other Gran 2 Soybean Inventory 0 39 Soybean Marketing (092_SI + 0375/2010 107/22/2010 11 Quarter 0.00 BU	 Product + Hard-coded + Used for report selection and recaps + Can be used for inputs × Fuel × Feed × Chemicals × Seed × Fertilizer




(IFH10) Change Contra Active Number Description Contract type Product DTN Contract TA+ Quantity per Contract Quantity per Contract Total Contract Quantity Conversion factor Price/Initial payment Elevator/Vendor Crop center Project Delivery date Creation date Quantity Delivered	act	 TA+ Quantity 1 Quantity for grain 2 Weight for livestock Number of Contracts For this combination of Delivery/Sale dates Quantity per Contract Total Contract Quantity
--	-----	---



(BFH10) Change Contr Active Number Description Contract type Product DTN Contract TA+ Quanity Number of Contracts Quantity per Contract Total Contract Quantity Conversion factor Price/Initial payment Elevator/Vendor Crop center Project Delivery date Creation date Quantity Delivered	act	 Delivery Date For futures/options = Expiration Date For cash = last date in delivery period Creation Date When contract is written Quarter Used Primarily for matching livestock sales and inputs Quantity Delivered Updates from sales/purchases
--	-----	---





	Entry Type	Date	Stor, Stor, Desc.	Moisture	Wet BU	Drv BU	Value	Unit Price	Long Description
DEDODTC	Contracted		40392 40392 Sovbean August 10	monscore	1100 00	4.000.000	41.800.00	10.4500	Long Description
REPORTS	Total					4,000.000	41,800.00	10.4500	
	_								
1849, 184 / 1846, 18 1846, 18 / July 2010 - 18 18 18 18 18 18 18 18 18 18 18 18 18	Sales	04/14/2010	20 E. BEHLEN-B.H 27x11'	16.00	514.330	514.330	4,901.56		[Contract=35603
	Sales	04/14/2010	20 E. BEHLEN-B.H 27x11'	15.30	503.000	497.970	4,745.65		[Contract=35603
	Sales	04/14/2010	20 E. BEHLEN-B.H 27x11'	15.80	487.670	485.720	4,628.91		[Contract=35603
	Sales	04/14/2010	20 E. BEHLEN-B.H 27x11'	15.00	497.670	493.690	4,704.87		[Contract=35603
	Sales Sales	04/14/2010 04/14/2010	20 E. BEHLEN-B.H 27x11' 20 E. BEHLEN-B.H 27x11'	15.20	481.000 516.330	481.000 514.270	4,583.93		[Contract=35603 [Contract=35603
× Report Crops	Sales	04/14/2010	20 E. BEHLEN-B.H 27x11 20 E. BEHLEN-B.H 27x11'	14.90	516.330	514.270	4,900.99		[Contract=35603 [Contract=35603
	Sales	04/14/2010	20 E. BEHLEN-B.H 27x11 20 E. BEHLEN-B.H 27x11	15.00	500.670	500.670	4,771.39		[Contract=35603 [Contract=35603
	Sales	04/14/2010	20 E. BEHLEN-B.H 27x11'	14.90	509.670	508.140	4,771.33		[Contract=35603
Crap Invantary	Sales	04/14/2010	20 E. BEHLEN-B.H 27x11'	15.00	23.660	22.950	227.21		[Contract=37185
Crop Inventory	Sales	04/14/2010	20 E. BEHLEN-B.H 27x11'	15.00	459.670	445.880	4.249.24		[Contract=35603
	Sales	04/14/2010	20 E. BEHLEN-B.H 27x11'	14.90	536.330	536.330	5.309.67		[Contract=37185
	Sales	04/14/2010	21 W. BEHLEN-B.H 27x11'	16.00	470.000	470.000	4,653.00		[Contract=37185
	Sales	04/14/2010	21 W. BEHLEN-B.H 27x11'	16.00	515.330	515.330	5,101.77	9.9000	[Contract=37185
	Sales	04/14/2010	21 W. BEHLEN-B.H 27x11'	16.20	462.670	462.670	4,543.80	9.8208	[Contract=37185
	Sales	04/14/2010	21 W. BEHLEN-B.H 27x11'	13.30	496.420	496.420	4,914.56	9.9000	[Contract=37185
	Sales	06/23/2010	40 N.RANDALL 22x15'	14.70	473.670	473.670	4,735.70	10.0000	
	Sales	06/23/2010	40 N.RANDALL 22x15'	15.90	467.330	467.330	4,673.30		[Contract=38837
	Sales	06/23/2010	40 N.RANDALL 22x15'	16.40	482.670	482.670	4,826.70		[Contract=38837
	Sales	07/06/2010	40 N.RANDALL 22x15'	13.20	517.330	517.330	5,173.30		[Contract=52418
	Sales	07/06/2010	40 N.RANDALL 22x15'	12.00	159.390	159.390	1,593.90		[Contract=52418
	Sales	07/06/2010	40 N.RANDALL 22x15'	12.00	402.840	399.610	3,996.10		[Contract=52418
	Sales	07/06/2010	40 N.RANDALL 22x15'	12.00	122.830	121.850	1,156.36	9.4900	
	Sales Total	07/06/2010	40 N.RANDALL 22x15'	13.30	505.670 10.664.480	504.150 10.629.700	4,784.38	9.4900	
	Total				10,004.400	10,023.100	100,040,74	5.7215	
			Beginning Inventory		21,466.821	15,026.320	150,263.20	10.0000	
			Additions to Inventory						
			Harvest		0.000	0.000	0.00	0.0000	
			Purchases		0.000	0.000	0.00	0.0000	
			Transferred In		0.000	0.000	0.00	0.0000	
			Adjustments (+)		0.000	0.000	0.00	0.0000	
			Total Additions		0.000	0.000	0.00	0.0000	
			Deductions from Inventor Sales		10,664.480	10,629.700	103,340.74	9,7219	
			Transferred Out		0.000	0.000	0.00	0.0000	
			Adjustments (-)		0.000	0.000	0.00	0.0000	
			Total Subtractions		10,664.480	10,629.700	103,340.74	9.7219	
			Ending Inventory		10,802.341	4,396.620	41,328.23	9.4000	
			Contracted			4,000.000	41,800.00	10.4500	
			Open Inventory			396.620	-471.77	-1.1895	