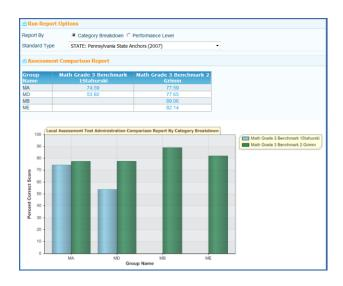
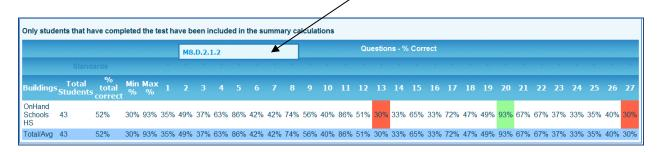
New Features

Local Assessment

Test Administrations Comparison Report - Compare different administrations of same test or different tests.



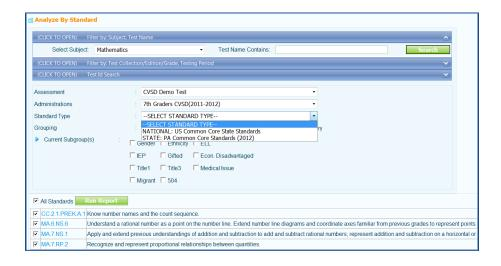
Building and **Teacher Comparison Reports** – now shows standards for each question if you hover over the **standards** section.



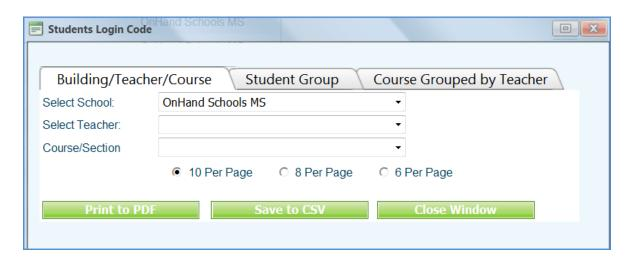
When generating login codes for a test administration you **must** now use an **Administration ID** along with the **Login Code**.



When running the **Analyze By Standard** or **Item Analysis Reports** you can now run the report by selecting any **Standard Type** associated with that test.



Students Login Codes - You can print the student login codes by choosing one of the following tabs: "Building/Teacher/Course", "Student Group", or "Course Grouped by Teacher". You can also choose how many codes to print per page and to either print to a PDF or CSV file.



Teacher Classroom Reports - Item Analysis for Benchmark Tests and Single Year Analysis for Benchmark Tests have been added to the teacher view.

New Report - Analyze By Higher Order Thinking Skills - DoK, Blooms, Difficulty Reports

Analyze by Standard Report - two new radio buttons have been added - "Group by Reporting Category" and "Do Not Group by Reporting Category" along with additional sorting options and average totals added to grid.

You will now be able to preview an online test from either the Manage Assessments, Edit Assessments pages or when you are editing individual questions.

Single Year Analysis for Benchmark Tests – the chart is now drillable at the district level for the Performance level, the testing period has been added to the grid and the report grids are drillable.

Added audio and video support to local assessments and curriculum/lessons.

Examview, state released questions and OHS assessments can now be updated via a web service under a System Administrator login when in vendor data entry mode.

Curriculum

Standards have been added for the following: NGSS Science, NSFL Financial Literacy

New - utility to create maps from lessons

New – sysadmin utility to create critical content clusters (Focus, SLOs or Power standards would be ways to use this feature) for your state's standards. This utility can be found under the curriculum mgmt tab under maintenance.

Reports

Spotlight Report - Fountas and Pinnell has been added.

Spotlight Report - the **Risk Score** is now drillable.


Dibels Next – new and improved reporting categories.

Student Subject Reports - added GMADE and GRADE

Keystone Anchor Reports

Lesson Plans

Remove multiple standards from a lesson



Student View

Keystone - Add Best Score information

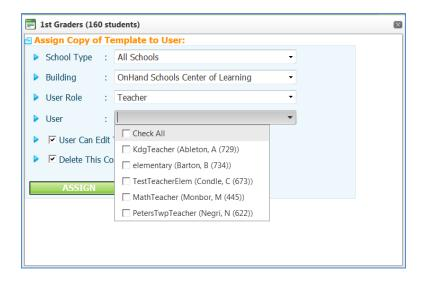
Assessment	Gr	Alg Mod1	Alg Mod2	Alg Overall	Bio Mod1	Bio Mod2	Bio Overall	Lit Mod1	Lit Mod2	Lit Overall
Keystone Exams 2012-2013 Winter	11	Pass(1558)	Pass(1586)	Advanced(1569)				Pass(1556)	Pass(1581)	Proficient(1569)
Keystone Exams Best		Pass(1558)	Pass(1586)	Advanced(1569)				Pass(1556)	Pass(1581)	Proficient(1569)

RTI

The entire RTI module has be redesigned for better process flow and configurability. Give us a call for a demo or to help you set up this module.

Sysadmin User

Maintain Data – Student Groups - A sysadmin user can create a template group and assign copies of it to as many users as they want. You can assign template groups to teachers, principals and superintendents. You can also choose if a "user can edit their copy" or to "delete this copy at the end of school year".



Data Analyst

PSSA - Add PASA to filters and reporting fields

New – way to create Edinsight student groups from analyst groups. You can edit an analyst group and publish that group to other users. Choose the role and users you want to assign to the group.

