


10 Ideas for Communicating Worksite Wellness Programs

- 1. Research and test the wellness program
- 2. Target communications to employee interests
- 3. Brand wellness communications
- 4. Consider the timing of wellness communications
- 5. Use visual communication for the wellness program
- 6. Use internal social media to support the wellness program
- 7. Regular prompts and reminders to maintain motivation
- 8. User-generated worksite wellness magazine
- 9. Maximize the value of wellness resources and events
- 10. Measurement, tracking trends and benchmarking



Worksite wellness programs have the potential to significantly impact an organization's profitability in terms of savings such as; healthcare costs, worker compensation claims and reduced absenteeism. Wellness programs can also help increase employee engagement and positively impact; productivity, innovation, creativity and customer satisfaction. They are also a great ways to attract and retain employee talent.

Effective internal communication driving high employee participation in a wellness program is critical if the program is to achieve its desired outcomes. Unfortunately, in today's environment of information overload, cutting through the noise of other competing messages and work priorities can be a real challenge.

Here are some ideas for innovative and effective worksite wellness communication:

Wellness communication tool: Desktop Survey tool

Tip 1 - Research and test the wellness program

When developing a worksite wellness program, survey employees to assess their interest, intent and to understand the wellness incentives they value. This will allow you to focus on the wellness initiatives of greatest interest and with the biggest potential impact.

Once the wellness program has been developed, pre-test the various aspects of the program and the related communications, then adapt the program in order to ensure success.



Consider using a survey tool that is delivered onto targeted employee screens with recurrence and escalation options built in. This increases employee participation rates and allows you to collect representative data from across the employee population with less risk of skew due to 'self-select' bias.

Tip 2 - Target communications to employee interests

To ensure relevance and avoid information overload, target wellness communications to the relevant employee demographics and interest groups. One size will not fit all and prior your research will help you to tailor the program for locality, demographics and specific health issues

- Delegate area champions who can target employees within a specific interest group with relevant communications and updates.
- · Wellness communication tool: SnapComms targeting features and delegated of administration rights

Tip 3 – Brand wellness communication

- Brand wellness communications with a unique name and visual icon(s) to build recognition and engagement.
- Wellness communication tool: SnapComms internal channel branding features.



Tip 4 – Consider the timing of wellness communications

Think about when worksite wellness programs will have the most impact. When will it get the most attention? Perhaps early in the new year when people have good intentions? Or in spring when people tend to come out of hibernation.

The time of day / week / month for wellness communications should also be considered. When are employees likely to be most receptive? For example, Monday morning versus Friday night? Wherever possible, schedule wellness communications to be delivered at optimum times for maximum readership. Include regular prompts and reminders to maintain momentum and coordinate with other related events both internally and externally, for example, national no smoking day.

Wellness communication tool: SnapComms' internal communication scheduling features.

Tip 5 – Use visual communication for the wellness program

Digital signage on screensavers can provide a great way to raise the profile of a worksite wellness program and its related initiatives. Screensaver messages are particularly powerful in open plan office environments as they are act as digital billboards throughout the organization.

Wellness screensaver messaging can be used to:

- Advertise the program, related events and the ongoing program of activity
- Educate and raise employee awareness of wellness incentives for employees (e.g. discounted gym membership, free health checks, flu jabs etc.)
- Communicate the impact of lifestyle choices
- Promote supporting services available to employees (e.g. showers, secure bike storage, lunchtime education sessions, workshops and support groups)
- Publically recognize people who meet their wellness goals
- Promote the availability of healthy food options within the organization
- Visually represent program participation rates to create friendly competition between departments

Screensaver targeting features mean that special interest groups and/or specified locations can receive content relevant only to those employees.

Wellness communication tool: Screensaver Messaging channel

Tip 6 - Use internal social media to support the wellness program

Internal social media are a great way to provide support for a worksite wellness program. For example:

- Executives can provide endorsement by writing a personal blog of their efforts
- Online support groups can share tips, offer suggestions, ask questions etc.
- Employees can submit ideas related to a health topic or practices. E.g. Ex-smokers can contribute the "Tips I used to quit"

Wellness communication tool: Internal Social Media channels

Tip 7 – Regular prompts and reminders to maintain motivation

Launching a worksite wellness initiative or program is one thing, sustaining ongoing participation and creating a long term culture of wellness is another. Effective worksite wellness communication requires frequent contact through multiple







communications channels. Communicators need to think beyond the launch and provide a series of ongoing reminders and tips.

Behavior change requires consistent effort and focus over a period of time. Consider using tools such as desktop scrolling news feeds to deliver daily tips, reminders and inspiration for special interest groups.

Wellness communication tool: Desktop newsfeeds



Personal Trainer Sessions

Hygiene Management

Swine Flu Update 29/06



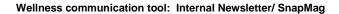
Tip 8 - User-generated worksite wellness magazine

A user-generated internal newsletter tool, such as SnapMag, makes it easy to create a wellness newsletter with limited resource. Employees can contribute their own news and articles such as:

- Special interest groups can have own section to tell stories, advertise support meetings and share tips
- Individuals can advertise group wellness activities such as walking/ running clubs in lunch time, onsite bike races, group fitness sessions etc.
- Employees can appreciate and recognize one another for support and inspiration etc.
- Groups can publically recognize members who meet their wellness goals

In addition any area of the business (including wellness partners if you grant them access rights) can contribute features such as:

- · Interviews with participants
- Ask the expert features
- · Updates on health trends and risk factors
- Links to tools, estimators and gadgets
- Tips, exercises, information, advice, resources available for staff



Tip 9 – Maximize the value of wellness resources and events

Provide flexible options and booking systems for wellness events and resources such as; health fairs, health screening, vaccination clinics, weight loss classes, onsite massages, stress counseling workshops, fitness classes and so on. Flexible options can maximize the number of employees who can take advantage of these resources.

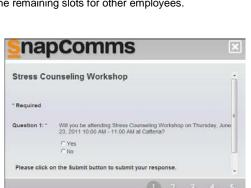
Use a customized desktop invite tool that employees options for multiple time slots and venues. Targeting features will allow you to target high priority staff / special interest groups first and then open up the remaining slots for other employees.

Wellness communication tool: RSVP Desktop Alert

Tip 10 – Measuring the impact of a worksite wellness program

Wellness programs need to be outcome oriented and employee participation is a very important early measure.

The actual gains from a worksite wellness program may be realized over the long term rather than the short term. However this is not a reason to delay early measurement, you can track behavior data as an early indicator. For







example; the increase in company gym memberships, changes in food choices in the cafeteria, walking and pedometer results, number of vaccinations and so on.

In addition you can:

- Use benchmark surveys to track perceptions What is popular what is not? Did it meet needs?
- Interview employees to see how the program is affecting and influencing attitudes
- Review in-house data to assess benefits For example; changes to sick leave, health claims, absenteeism etc

Wellness communication resource: Measuring internal communications

Related resources

Visit our White Papers page for additional resources:

