Learning.com
EXCEL IN A DIGITAL WORLD

3rd period

Class Assessment Report

PRELIMINARY REPORT: This report was generated before the end of the overall assessment window. Assessment-wide aggregate data represents scores for all students who have been scored up to the time of generation, but not for all students for this assessment.

Assessment:	ES Pretest 14/15 - TechLiteracy Assessment		
School:	SCHOOL NAME	**Proctor:**	PROCTOR NAME
District:	DISTRICT NAME	**Class:**	3rd period
Report Group:	TechLiteracy Assessment 14-15	**Report Date:**	10/09/2014

Class Summary Statistics

Testing Period:	9/02/2014 - 9/02/2014	**Average Scaled Score:**	242
Students Tested:	22	**Scaled Score Range:**	178 - 287
Average Duration:	14 minutes	**Standard Deviation:**	29
% Students Proficient:	82% (18/22)	**Standard Error:**	±14
% Students Not Proficient:	18% (4/22)		

Scaled Score Results

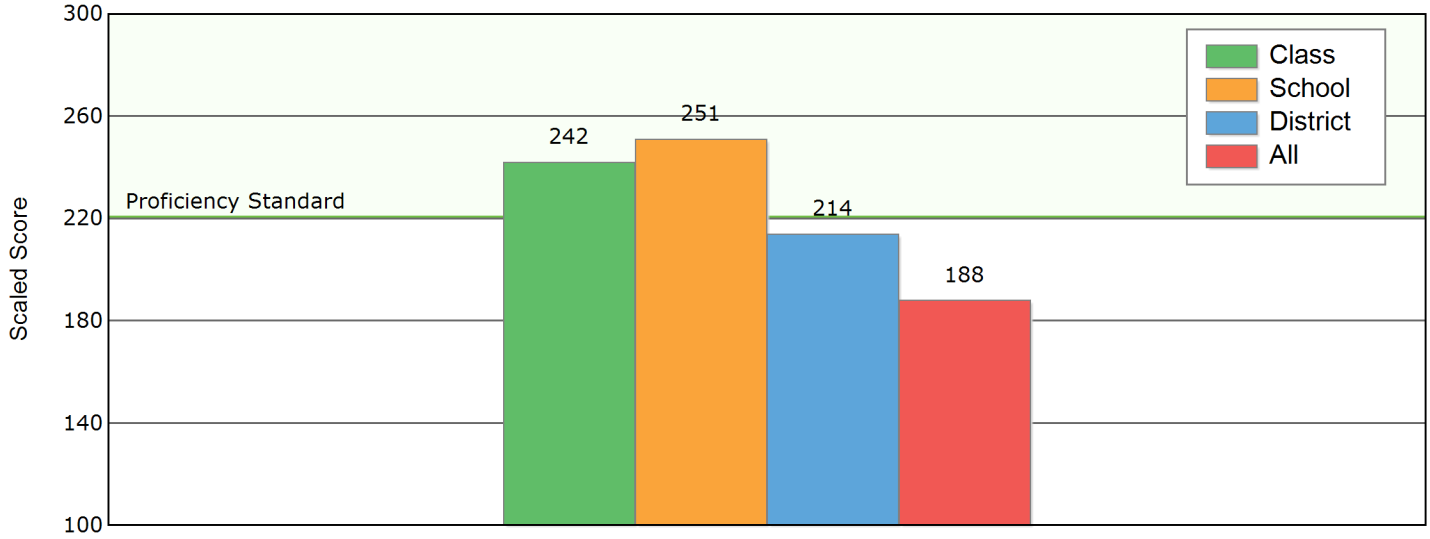

Skill Module Results

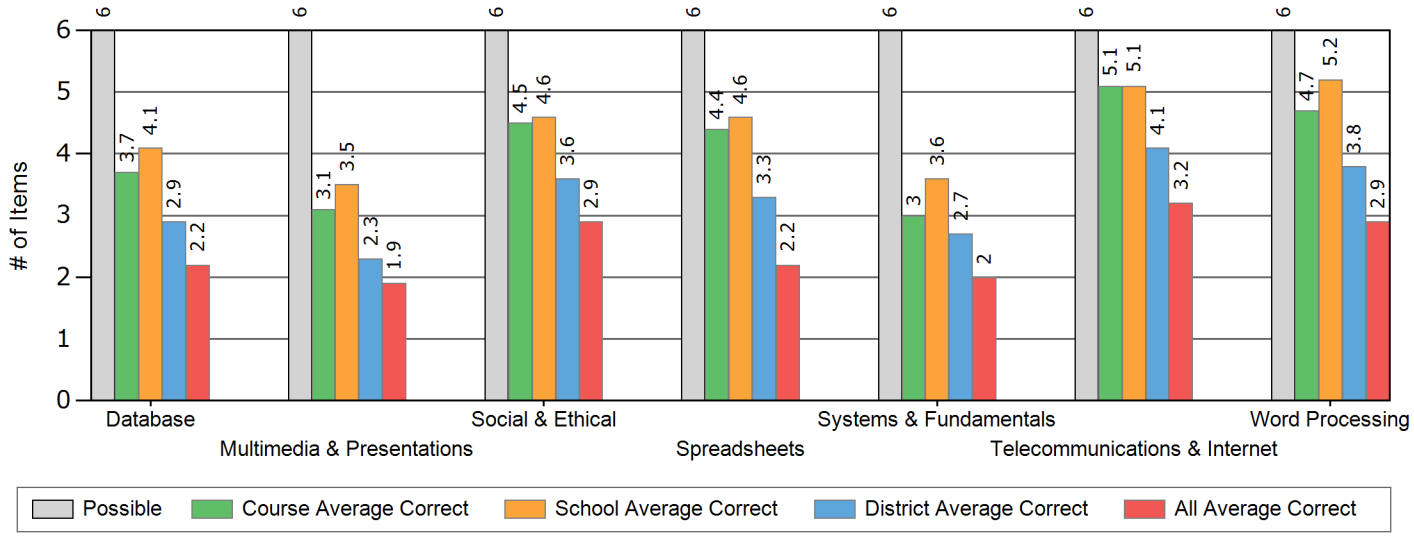

STUDENT RESULTS

18 out of 22 (82%) students met the Elementary School Proficiency Standard.

STUDENT NAME	AVG # CORRECT	AVG SCALED SCORE
STUDENT NAME	39	287
STUDENT NAME	38	283
STUDENT NAME	37	278
STUDENT NAME	36	274
STUDENT NAME	33	262
STUDENT NAME	33	262
STUDENT NAME	33	262
STUDENT NAME	33	262
STUDENT NAME	29	245
STUDENT NAME	29	245
STUDENT NAME	29	245
STUDENT NAME	28	241
STUDENT NAME	28	241
STUDENT NAME	28	241
STUDENT NAME	27	236
STUDENT NAME	27	236
STUDENT NAME	25	228
STUDENT NAME	23	220
-PROFICIENCY STANDARD-	23	220
STUDENT NAME	21	209
STUDENT NAME	19	199
STUDENT NAME	19	199
STUDENT NAME	15	178

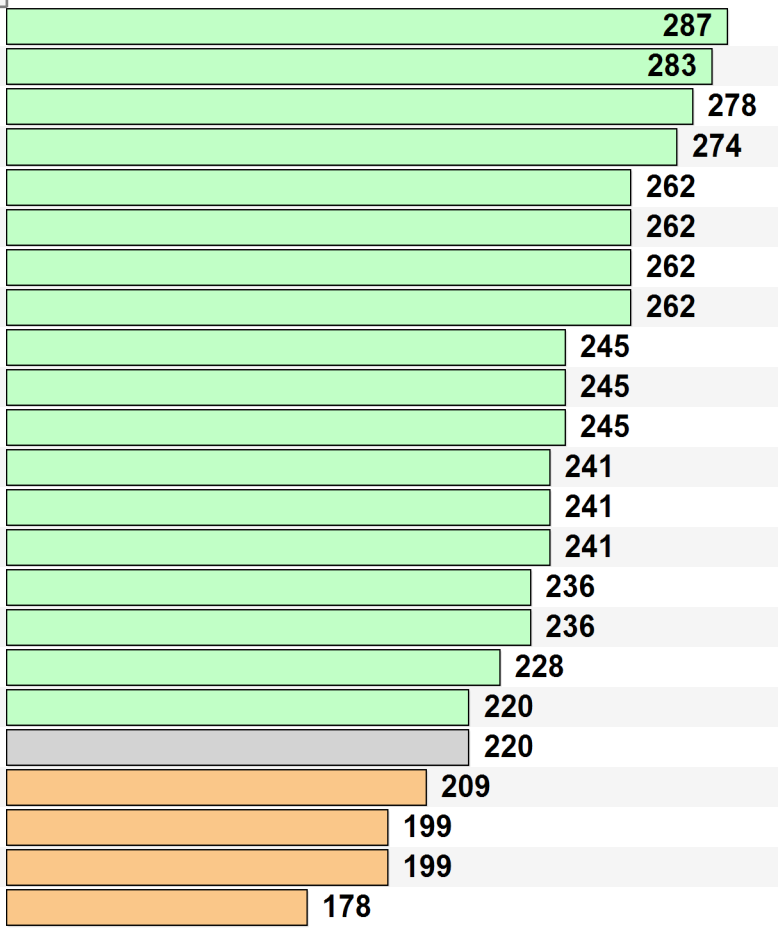

Standard Error of Measure = ±14