


Infinite Possibilities...

...for Translational and Clinical Research





Optimize up to 40 assay parameters in a single run All-in-One IHC, IF, SS, ISH, FISH, in situ PCR, miRNA ISH





Infinite Possibilities...

...for Translational and Clinical Research



# **Key Features:**

- Xmatrx® a platform technology consisting of fully automated sample processing system, detection kits, antibodies and probes for molecular diagnostics, and translational & clinical research.
- Key technology differentiators are: forty independently controlled thermocyclable (PCR) work stations, a reaction micro-chamber at each position, reagent vials, and bulk-fluidics that enable complete automation of any slide based assays.
  - IHC, IF, SS, ISH, FISH
  - Co-detection and multiplexing of nucleic acid and protein biomarkers
  - in situ PCR, miRNA
- Xmatrx® Infinity is designed for the life science research, and drug discovery & development. The system adapts and completely automates any manual protocol including denaturation, hybridization, stringency washes, counter stain and final coverslip.
- Multiplexing of ISH and IHC in the same specimen, a hallmark of the system, facilitates co-detection of multiple biomarkers while preserving the tissue morphology and spatial information. The *in situ* quantitative gene-expression profiling enables target identification, prioritization, selection and validation.

## **Key Features & Benefits**



### Accelerate the pace of discovery...

- Simultaneous optimization of up to forty parameters in a single run
- Co-detection of multiple nucleic acid and protein biomarkers
- Multiplexing of single or multiple specimens on a single slide
- Multi-format specimen analysis: Tissues Frozen or FFPE,
   Cell preparations, Smears, Fine Needle Aspirates (FNA) and many more...




### ...With flexibility and control

- Intuitive software designed for ease of use and flexibility
- Automate any or all steps from baking through final coverslip
- Fully open system, use reagent of your choice
- Adapts and automates any manual slide based assays




#### **Ease of Use**

- Real-time slide map
- Intelligent bulk fluidics system
- Efficient waste management system
- Reports for inventory management and regulatory compliance



#### Reaction microchamber with microfluidics

- Reaction microchamber 5 µL for 18x18 to 8 µl for 25x40 slides
- Reduces micro-reagent usage up to 90%
- Even distribution of reagents on the specimen
- Overnight incubation/hybridization without drying of specimen



#### **eXACT™** Temperature Control and Thermo-cycling

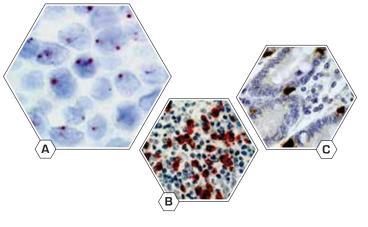
- Forty independently thermocyclable work stations
- Temperature uniformity across entire slide ± 0.5 °C
- Optimum operating temperature irrespective of the lab conditions
- Temperature range: ambient to105 °C



#### **On-board De-hydration and Final Coverslip**

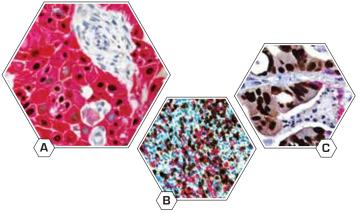
- Eco-friendly (non-xylene) dehydration & clearing
- Permanent mounting and coverslipping
- Curing and cooling

### Infinite Possibilities...for Translational and Clinical Research



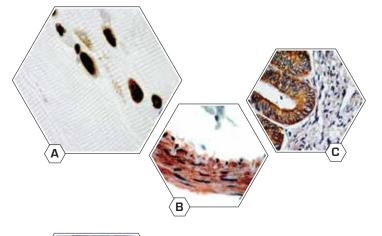
### ISH

- A. HPV Probe
- B. Kappa
- C. Cyclin D1



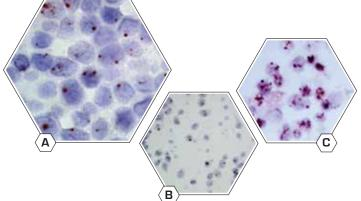
# **Multiplex Stains**

- A. SCC Anti-p63 + Anti-CK5
- B. Tonsil Anti-CD3 + Anti-CD20
- C. Metastatic Carcinoma in Lung
  Anti-CDX2 + Anti-CK7



### Hsa - microRNA

- A. miR-1 Human Skeletal Muscle
- B. miR -145 in Human Small Intestine
- C. miR-222 in Human Cervical Ca.

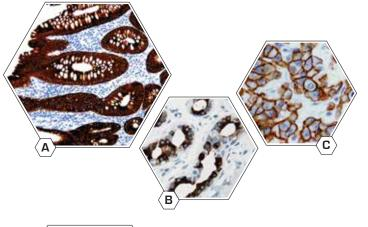


# **Single Copy Gene Detection**

- A. SiHa
- B. HeLa
- C. Caski

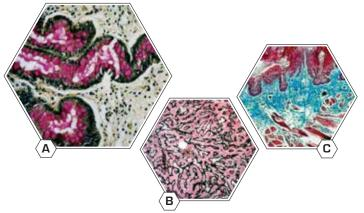


## Infinite Possibilities...for Translational and Clinical Research



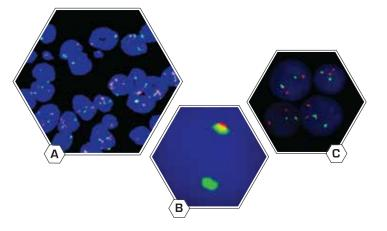
### **IHC**

- A. Anti-CK18
- B. Anti-GCDFP-15
- C. Anti-ErbB-2/Her2



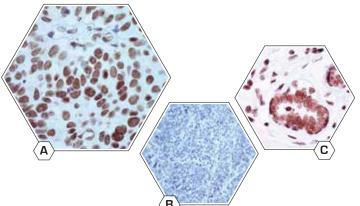
# **Special Stains**

- A. Mucicarmine in Intestine
- B. Reticulin-Nuclear Fast Red in liver
- C. Masson's Trichrome in Skin



### **FISH**

- A. FISH EGFR
- B. FISH Break apart ALK
- C. FISH HER2



### in situ PCR


- A. HPV 16 in situ PCR Ca. Cervix
- B. HPV 16 Negative Control
- C. GAPDH in situ PCR Normal Breast





## Infinite Possibilities...

### ...for Translational and Clinical Research



#### Contact Information:

USA: 49026 Milmont Drive, Fremont, CA 94538, USA

India: APIIC SEZ, Adibatla, R.R.Dist. 501510, Telangana, India

China: Unit 511B, 5F Front Hall, Shanghai Exhibition Center, Shanghai 200041, PRC, China

Customer service - US: Customer service - India: Instrument support:

Reagent support:

customerservice@biogenex.com indiacs@biogenex.com Customer service - Global: internationalcs@biogenex.com instrument.care@biogenex.com reagentsupport@biogenex.com

For US

For India

For China

For outside US, India, and China T: +91-7702301043

T: +91-9100032862 F: +1-510-824-1490 T: +91-6309448856 F: +86-21-2220-6679

T: +86-21-2220-6680



