

## 50 Shades of Data

Strategically Leveraging
Your Post-Acute Care Data



Russ Hertzberg
VP, Technology Solutions
Prime Care Technologies



Susie Mix
CEO/President
Mix Solutions



**Drew Filchak**Chief Administrative Officer
Vivage



# Managed Care Data



Susie Mix
CEO/President



### Preferred Provider Data

#### You know...

- Average length of stay
- Hospital readmission
- Partners/vendors
- Standardized system
- Managed care plan/ACO data

#### But, do you know you...

- Benefits
- Quality and outcomes
- Clinical programs
- Patient satisfaction
- Rank among national/state averages



### Managing Your Patient



Make sure resources are available before volume hits (contract cheat sheets, standard forms, RISK cheat sheets, FAQs, billing protocols)



Ensure facility systems are in place and tested



Know your costs



Conduct patient review - DAILY



#### Health Plan Contract

**Custodial Rate** \$185

Level 1 \$290

- Ostomy Care
- •G-tube/NG tube
- •Routine Lab & X-ray
- •Wound Care Stage I & II

Level 2 \$345

- •IV Hydration
- •Up to 1 hr therapy (PT,OT,ST)
- •Wound Care Stage III

Level 3 \$440

- Isolation patients
- •Up to 1.5 hrs therapy per day (PT,OT,ST)
- •IV Medication Administrationsingle
- •Wound Care Stage IV

Level 4 \$490

- •TPN administration
- •Multiple IV administration
- •Up to 2 hrs therapy per day (PT,OT,ST)

**EXCLUSIONS** 

Vancomycin, Lovenox, Procrit, Epogen, Neupogen, Rocephin,TPN, Zosyn, Specialty beds, Wound Vac, CPM Machine

#### Patient Grandma Alice

Admit: 1/14/13 7 Day Auth

<u>Diagnosis</u>: Diabetes, S/P ORIF

**Services Needed:** 

IV Zosyn x 7 days (\$2800) PT/OT 1hr Stg III wound on heel Lovenox x 10 day (\$1800)

<u>Day 3</u>: IV Vanco ordered for 14 days (\$480)

<u>Day 7</u>: IV Zosyn DCd

<u>Day 8</u>: Therapy increased from 1 hr to 2 hrs per day

Discharged 1/28/13

FACILITY RCVD AUTH FROM HMO FOR LEVEL II FOR 7 DAYS

#### **Maximum Use of Contract**

"NO CLUE" SNF

**ABC SNF Bill** 

Jan 14-28 Level II

\$345 x 14 days

Total Billed \$4830

Total Paid \$ 2415

Out of Pocket \$-5080

(Vanco \$480) (Zosyn \$2800) (Lovenox \$1800)

\$-2415

(Never collected from stay)

LOSS \$-7495

"ON THE BALL"
SNF

XYZ SNF Bill

Jan 14-16 Level III

(IV ZOSYN) \$440 x 3 days

Jan 17-19 Level IV

(IV VANCO) \$490 x 3 days

Jan 20 Level III

(DC'D ZOSYN) \$440 x 1 day

Jan 21- 28 Level IV

(THERAPY) \$490 x 7 days

Vanco \$480 Zosyn \$2800 Lovenox \$1800

<u>Total Billed</u> **\$11,740** 

Total Paid **\$11,740** 



### 50 Shades of Practical Data A Post-Acute Provider's Program



**Drew Filchak**Chief Administrative
Officer



### History of Data

**2012**: Merger of two mgmt/ownership companies into Vivage

**2012 through most of 201**4: Manual tracking of readmissions/clinical measures/5 star ratings/overtime/AR DSO/etc

Fall of 2013: Rollout of EHR and accounting platform

**2015** into **2016**: MDS Analytics, Electronic Procurement, Market Intelligence, National Comparisons, and DASHBOARD incorporation

Let the data revolution begin ...



### Progression of Data Demand

Admits/Discharges

( Transfers

Pay Source

PPD Costs

**Z** Revenues

LOS

**Clinical Indicators:** 

- Falls
- Wounds
- Weights
- Infections
- Restraints

Acuity

**Customer Satisfaction** 

**Employee Satisfaction** 

5 Star Ratings

Re-admit Rates

Retention

Occupancy

Care Cost per DRG

Re-admits per DRG

Clinical Outcomes by

DRG

Pre-admit costs

Re-admit rates

Post Acute Spectrum

Care Outcomes

Quality Measures Index

Reimbursement



#### Current Data Sources

#### **Data Sources by Category**

- Electronic Health Record
- MDS Data Analytics
- Purchasing/Payment Integration
- Satisfaction reporting
- Labor Management
- Integrated Dashboard
- Market Intelligence
- National Comparisons











#### **Data Partners**

- PointClickCare
- PointRight Pro 30
- Prime Care Technologies/primeCOMMERCE
- Pinnacle Quality Insight
- Paylocity / Nova Time
- Prime Care Technologies/primeView
- Avalere Vantage Care
- NIC Monthly Snapshot



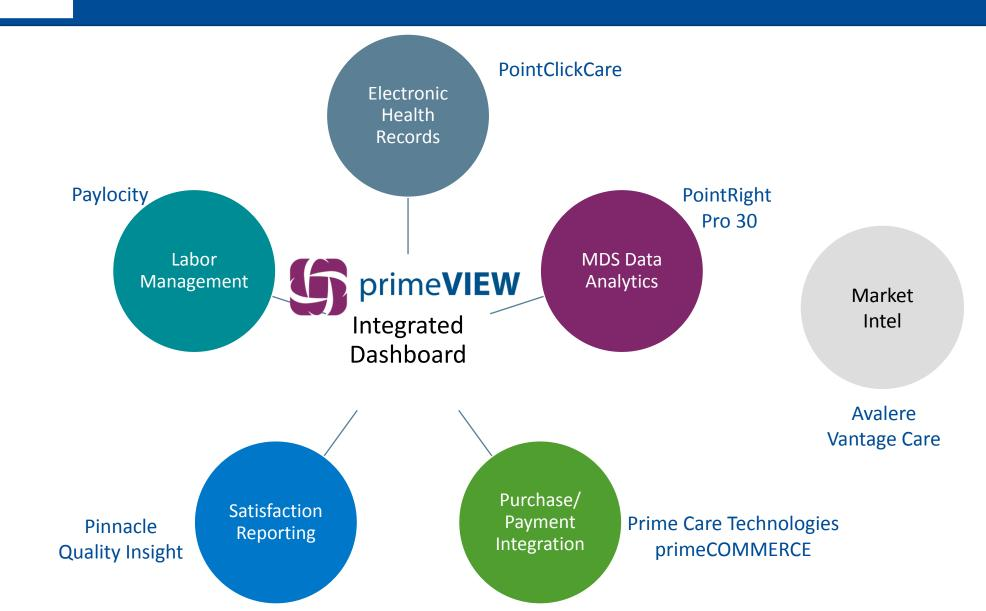
**National** 

Comps

NIC

Monthly Snapshot

### Vivage Data Flow





### primeView Data Contributions



**Current 5 Star Ratings** facility ratings broken into components

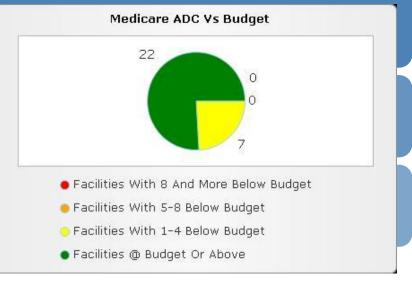
**Quality Measures** quarterly scores; state & national averages

Revenue Projection real time progress towards budget

Labor Management real time hours mgmt (update every 4 hrs)

Monthly Clinical Trending wounds, restraints, weight loss,







# e-Purchasing Order Auth to Payment & Posting



Formulary Compliance

Ensure Vendors Billing to Contract

Establishing Approval Processes

Order and Invoice Automation

In 2016, Vivage was charged an amount over contract price 405 times, totaling over \$1,675

### VIV 2016 Pricing Differences 1/1/2016 - 6/23/2016

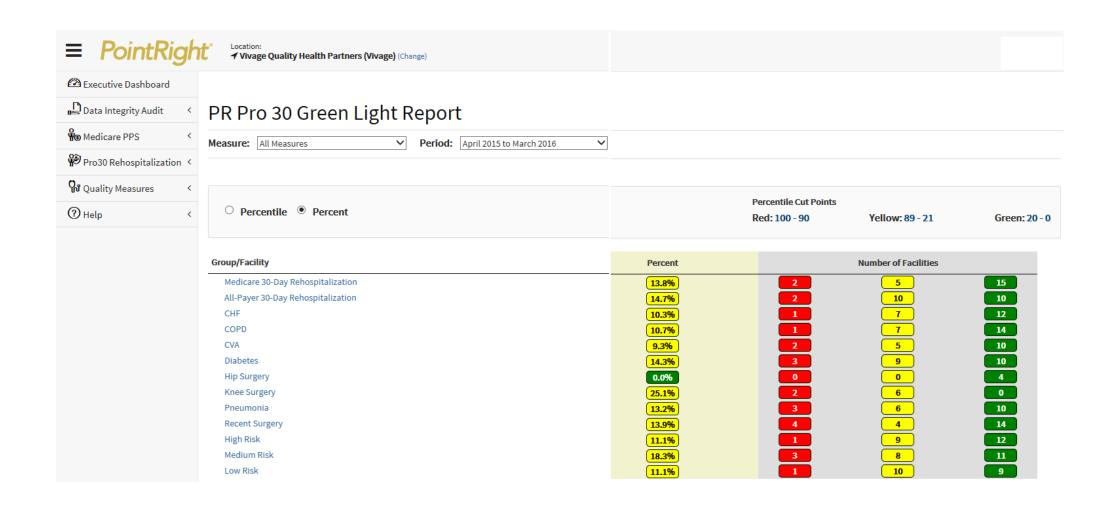
Vendor	Number of Invoices	Sum of Differences
Direct Supply	34	\$284.49
HD Supply	338	\$1,182.40
Medline Industries	9	\$100.53
Western Paper	24	\$107.99
Grand Total	405	\$1,675.41

### Example VIV June 2016 GL Spend Summary 6/1/2016 – 6/23/2016

GL Code	GL Description	Amount
1610.611	Routine Supplies/Non-chargeable supplies	\$10,528.4100
1700.210	Admin Supplies	\$379.2700
1740.200	Dietary Raw Food	\$14,388.6100
1740.205	Dietary Supplements	\$500.9300
1740.210	Dietary Supplies	\$233.1100
1750.210	Housekeeping Supplies	\$1,419.4300
	1610.611 1700.210 1740.200 1740.205 1740.210	1610.611 Routine Supplies/Non-chargeable supplies 1700.210 Admin Supplies 1740.200 Dietary Raw Food 1740.205 Dietary Supplements 1740.210 Dietary Supplies

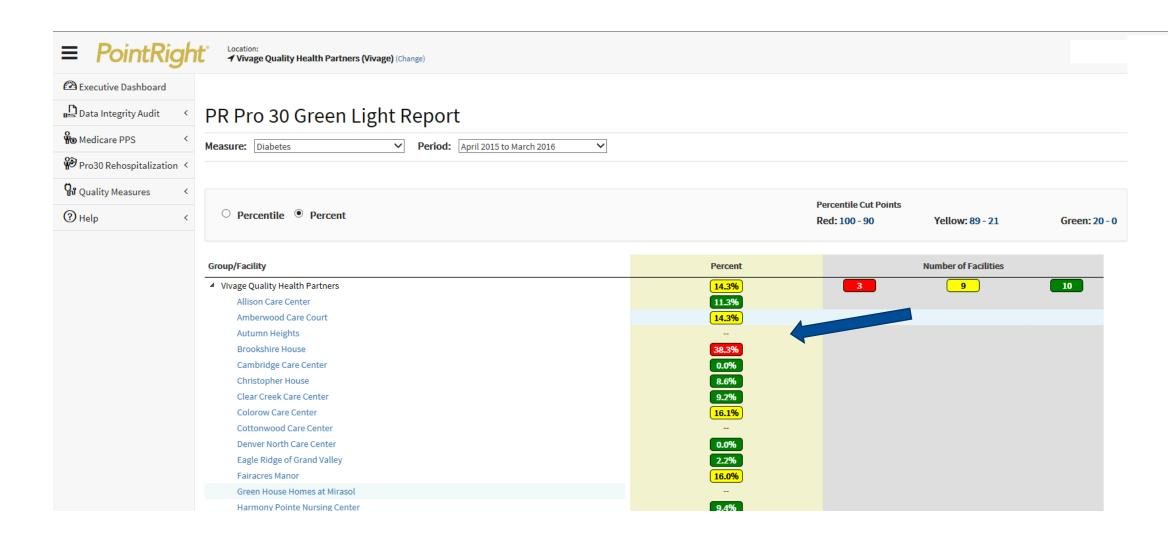


### Managing Rehospitalizations





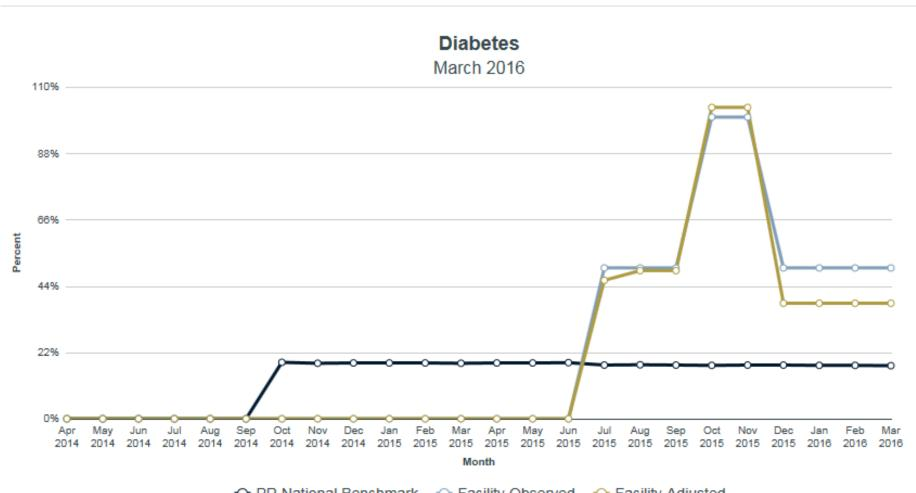
# Monitoring Significant Changes Community Leadership Alerts





### Comparative Trends Data

#### PR Pro 30 Trend Graph (Brookshire House)





### Avalere Data Market Intelligence

Began using Avalere Vantage Care in January 2016

#### Key Data Used

- Overview of all target market hospital profiles
- Patient movement admits/discharge by referral source and DRGs
- Hospital volume and spending + value-based purchasing
- FFS/HRRP programs per beneficiary

#### **Competitor Information**

- How we are doing compared to our market competitors
  - Number of admissions from each hospital
  - Readmission Rates
  - Cost of Care
  - Length of Stay

#### **CMS Star Ratings**

- Scorecard information
- Comparison of SNF and HHA results



### National Comparisons via NIC

NIC Skilled Nursing Monthly Snapshot Data

National SNF Trending Data for Occupancy, Revenue, Mix

Vivage vs. 1,488 National Sites Across 47 States

- Overall occupancy with report's national contributors
- National trends in quality and skilled mix and related rates
- Revenue per patient day by all payers
- EBITDAR and EBITDARM averages
- Changes in month-over-month trending data (i.e. Occupancy declines in SNF from 84% in 2012 to 82.5% in 2016)



### Practical Data Uses

# Community and Leadership Evaluations

- Operational assessments of overall community
- Operational assessments by department
- Real-time tool for Community Managers
- Performance evaluations

#### **VIVAGE University**

- Leadership training and advancement
- Step-based performance advancement
- Skills development and leader satisfaction

## Competitive Edge in Marketplace

- Attract associates
- Contract with preferred and bundled providers



### Making Data Functional

#### Data Overload – So Much Data!

• What Data Points Are Critical to Operational and Clinical Success?

#### Data Workgroup – Determining Accuracy and Functional Uses

- Corporate Data Managers
- Individual Data Component Project Manager
- Community Leadership Involvement

#### Ultimate Goal – Data Smart Organization

- Community Managers
- Community Leaders
- Organizational Users of all Levels



### Thank You for Participating



Susie Mix
CEO/President
Mix Solutions
susie@mixsolutionsinc.net



Drew Filchak
Chief Administrative Officer
Vivage Senior Living
dfilchak@vivage.com



Russ Hertzberg
Vice President, Technology Solutions
Prime Care Technologies
Russell.Hertzberg@primecaretech.com

Presentation, recording and Q&A will be available within 24 hrs. www.primecaretech.com/events











