



Your ideal destination for international expansion

A Wealth of Local Talent

Digital Media Industry Profile

Toronto is in the **top five cities for creative industries FDI,** after
Los Angeles and New York.





Ontario's interactive digital media industry generates revenues in excess of \$1 billion annually, with over 1,000 companies and 16,000 employees.


The Toronto Area is the centre of this industry in Ontario.

Toronto is in the top five cities for creative industries FDI, after Los Angeles and New York. The city's creative eco-system and vibrant artistic culture is showcased yearly through the Toronto International Film Festival showcases.

Growing Interactive Digital Cluster

Digital Media Industry Profile

Ontario gaming industry has grown at a rate of 20% and is forecasted to continue to grow at this rate.



Toronto is internationally renowned for its world class artists, designers, animators and programmers.

Toronto has attracted global giants such as Ubisoft,
Gameloft and Rockstar.

96 entertainment software companies in Ontario, majority are in the GTA (2011).







































Concentration of Entertainment Firms in the GTA

Digital Media Industry Profile

Gaming, Animation and VFX companies in the and around the GTA.



Special Effects, 3-D Animation & Post Production

• Digital Media Industry Profile



ARC PRODUCTIONS

- Canada's leading high-quality digital animation studio.
- Make world-class computer-animated content.



AUTODESK MAYA

- High end 3-D software developer.
- Academy Award Winner for Technical Achievement.



SIDE EFFECTS SOFTWARE

- Creator of Houdini 3-D animation tools.
- Their innovations have been production proven on more than 5,000 shots in over 200 feature films.



DELUXE LABORATORIES

 Leading worldwide provider of services to the entertainment industry in film, video and digital media.

GTA Film Industry

Digital Media Industry Profile

The GTA is the 3rd largest city region in film production in North America.









CREATIVE POST INC.

One of Canada's premier post-production facilities.

SDI MEDIA

 World's leading provider of dubbing and subtitling translations.

CINESPACE FILM STUDIOS

- Operates over one million sq. ft. of production space.
- Credits include the award-winning film "Chicago".

PINEWOOD STUDIOS

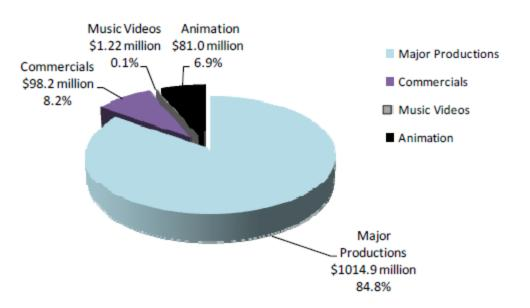
- More than 250,000 sq. ft. including North America's largest soundstage.
- Used for the upcoming \$200 million dollar re-make of the film "Total Recall".


GTA Film Industry

• Film & Television Industry Profile

The city is on track to have \$1.2 Billion in production value in 2012, a record.

Total Production Spending in the City of Toronto 2012





Television & Film Studios in the GTA

• Digital Media Industry Profile

11 Television Canada Inc.	Avamar Entertainment	Kleinburg
169 Eastern Avenue	Basentana Productions Inc.	MPSL Group
249 Evans Avenue Studios	Believerville Productions Inc.	Munition Factory
4 Square Entertainment Ltd	Big Coat Productions	New Toronto Studios Inc.
58 Lake Productions Inc.	Big Sky Film Production Inc.	Pharmacy Studio
8 Lake Productions Inc.	CBC Toronto Production Centre	Pie in the Sky Studios
9 Story Entertainment Inc.	Cinespace Film Studios	Pinewood Toronto Studios
90th Parallel Productions Ltd	Dome Productions	Post City Sound
A71 Productions Inc.	Downsview Park	Pyman Media Group
Accent Entertainment Corp.	Drum Artz/ Primrose Studio	Showline Harbourside Studios
Air Farce Productions Inc.	Dufferin Gate	Showline Limited
Aircraft Pictures Ltd.	Eastern	Studio 65
Amaze Film + Television	Epitome Pictures	Studio City Toronto
Antica Productions	Farewell Studios	Studio Works
Appulse Films	Fast Motion Studios	Sullivan Studios
Architect Films Inc.	Film Greens Studio	Sunnyside Up Studio Ltd.
Artist's Design Group	Filmport Studios	Tattersall Sound & Picture
Astral Media	Keep It In the Family Productions	Toronto Film Studios
Automatic Pictures Api Inc	Kimono Surf Studios	Trinity Studios
Automatic Pictures Api Inc	Kipling	Wallace Film Studios

Ontario Digital Media Incentives

Digital Media Industry Profile

SUPPORT PROGRAMS/ INCENTIVES	CRITERIA	HOW MUCH
Ontario Computer Animation & Special Effects Tax Credit	Computer animation and special effects activities in film or TV production	20% refundable tax credit for eligible labour expenditures
Ontario Interactive Digital Media Tax Credit	Labour, marketing and distribution expenditures for the creation of interactive digital media products	40% of eligible labour, marketing and distribution expenditures
OMDC Interactive Digital Media Fund	Labour expenditures and eligible marketing and distribution expenses claimed with respect to interactive digital media products	A non-refundable contribution of up to \$150,000 to a maximum of 50% of the project budget to create a market-ready interactive digital media content product
OMDC Ontario Sound Recording Tax Credit	Eligible production and marketing costs incurred by a qualifying corporation with respect to an eligible Canadian sound recording	20% refundable tax credit for eligible sound recording company for production and marketing costs with respect to an eligible Canadian sound recording

Testimonial - Ubisoft

Digital Media Industry Profile

Ontario combines world-class technical schools and training with strong film industry expertise.



"Toronto's unique pool of experienced video game industry and film industry talent will allow us to develop a team with exceptional ability to help us realize our goals for creating brands with universal appeal that extend beyond the world of video games."

Yannis Mallat, CEO of Ubisoft, Toronto

Testimonial – Arc Productions

• Digital Media Industry Profile

Arc Productions Toronto produces theatre-ready **feature films for as little as half the rate** of our Hollywood counterparts.

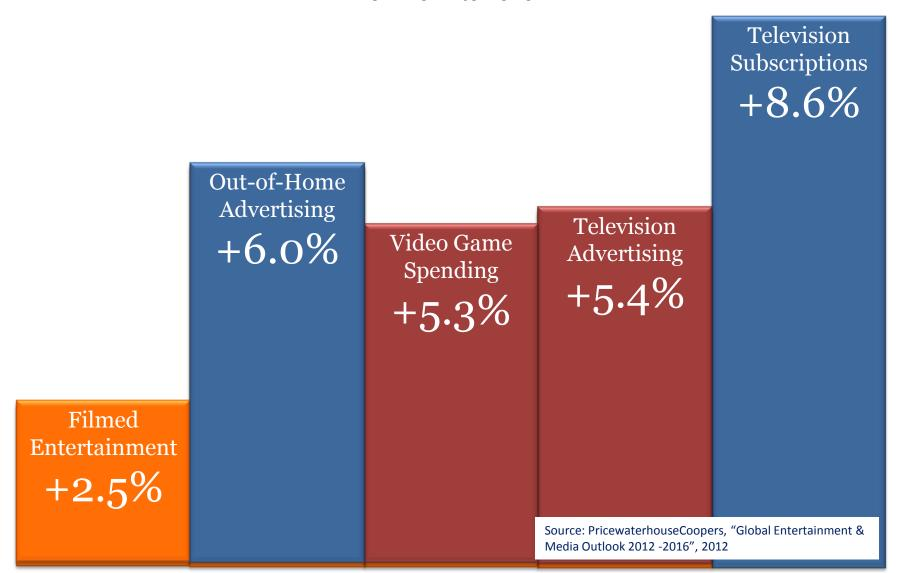


"Thanks to Canadian tax credits, ahead-of-the-curve technology and an extraordinarily talented team of animation experts, Arc Productions Toronto produces theatre-ready feature films for as little as half the rate of our Hollywood counterparts.

With target budgets of \$20 million or less for full-length CG features, which historically average \$142 million at the North American box office, we offer investors an attractive risk-return ratio." Arc Productions, Toronto

Opportunities & Trends: The Fastest Growing Segments

PwC: forecasted annual growth in the following segments from 2012 to 2016.



Opportunities & Trends: Money Makers - Consumer Segments

PwC: forecasted annual growth in the following consumer segments from 2012 to 2016.



Multi-National ICT Firms in the GTA

• ICT Industry Profile

Location of choice for foreign ICT companies.

Rank (2012)	Company
1	IBM
2	HP
3	Cisco
4	Microsoft
5	Oracle
6	Xerox
7	Honeywell
8	Wipro
9	SAP

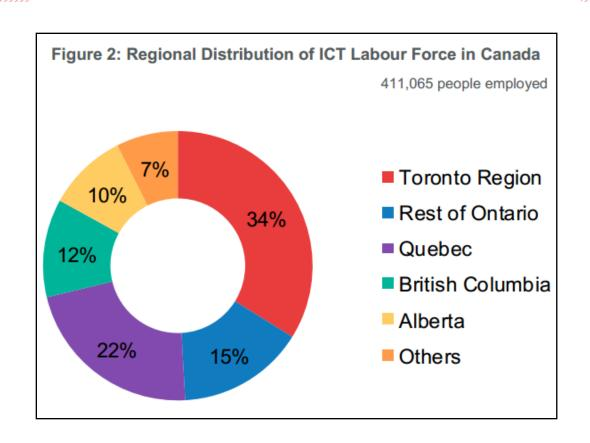
Top 25 Canadian ICT Multi-National Companies

- All of the top 9 Canadian ICT Multi-National's are based in the GTA.
- 19 of the top 25 ICT Multi-National's operating in Canada are located in the GTA.

IT Centre of Canada

• ICT Industry Profile

The GTA employs around **one-third** of Canada's ICT labour force.



Located in the region are two of the best schools for engineering and ICT-related studies in the world, the University of Toronto (UofT), ranked 14th and the University of Waterloo (UW) ranked 39th.

They attract some of the brightest students from Canada and around the world.

Testimonial - IBM

• ICT Industry Profile





IBM, GTA

- IBM Canada increased its R&D expenditure from \$397 million in 2008 to \$569 million in 2009.
- Its micro-electronics branch, which operates entirely in the GTA, generates almost \$2 billion annually in export revenue.

"We're very fortunate to be headquartered in Markham. We've been around for a long time, and have seen a lot of growth in Canada – the GTA in particular. The GTA has all the ingredients for why you would invest somewhere – great diversity base, great access to skills and innovation – it's the hub of commerce here in Canada."

Pat Horgan, VP of Manufacturing, Development & Operations, IBM, Canada

Testimonial - AMD

• ICT Industry Profile





AMD, MARKHAM, GTA

- AMD is headquartered in California, but its deep roots in Markham come courtesy of ATI, which was based there and acquired by AMD in 2006.
- AMD now has 10,000 employees worldwide, and 1,700 of them are based in Markham, AMD's largest R&D facility outside the US.

"Markham is, by far, bigger than our operations in China and India, and it's all based on very high skills, and very deep knowledge of graphics technology, software technology and silicon design. Of course, AMD has similar R&D sites elsewhere. But, the level of expertise and experience that we have here in Markham is really second to none anywhere at AMD."

Ben Bar-Haim, Corporate VP, Worldwide Software, AMD

Testimonial - CISCO

• ICT Industry Profile



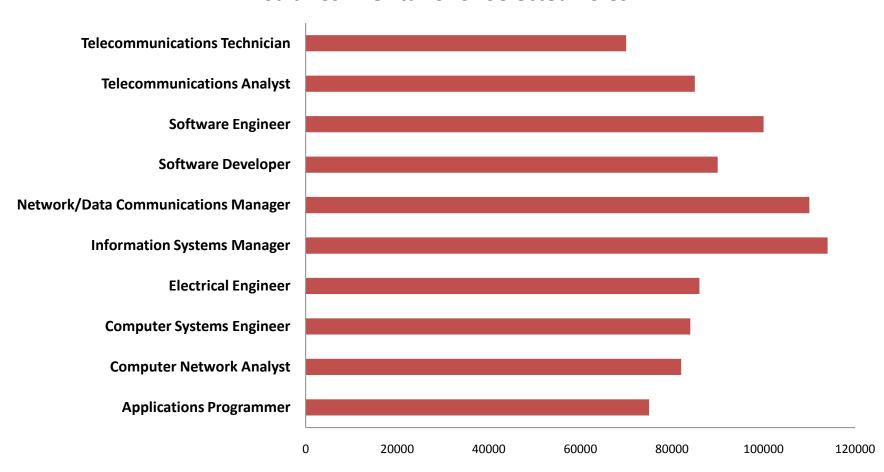


CISCO, GTA

- The Government of Ontario & CISCO Systems Inc. signed a memorandum on August 2011 announcing a combined investment of almost a half-billion dollars in R&D facilities.
- Investment will create 300 jobs in Ottawa and Toronto.
- CEO John Chambers called Ontario, "An amazing location in the world in terms of IT workforce."
- The R&D investment will focus on core routing, collaboration, data centre virtualization, cloud computing and video. Projects will be in areas of health, energy, smart communities, education and economic development.

Ontario ICT Industry: Labour Force

Salaries in Ontario for Selected Roles



Source: ERI salary assessor

Labour Force: Average Salary for Various Managerial Level Jobs in the GTA for Large and Mid-Size ICT Companies

Senior Managerial Levels					
Title	Large Firms		Mid-Size Firms		
Average Salary	V ,	70,641		\$ 64,229	
VP - Chief Information Officer (CIO)	\$	92,642	\$	84,608	
VP - Security (CSO)	\$	74,419	\$	60,320	
VP - Administration	\$	61,677	\$	47,626	
VP - Consulting Services	\$	55,897	\$	73,660	
VP - Information Services	\$	68,539	\$	64,357	
VP - Technical Services	\$	77,182	\$	69,942	
Director - IT Planning	\$	64,890	\$	51,823	
Director - Production/Data Center	\$	66,120	\$	58,419	
Director - Systems & Programming	\$	74,404	\$	67,308	

Managerial Levels				
Title	Large Firms	Mid-Size Firms		
Average Salary	\$45,736	\$41,271		
Manager - Computer Operations	\$50,423	\$ 44,858		
Manager - Customer Service	\$44,085	\$ 38,022		
Manager - Data Communications	\$42,095	\$ 34,800		
Manager - Database	\$52,046	\$ 44,606		
Manager - Internet Systems	\$44,227	\$ 41,909		
Manager - Application Development	\$43,085	\$ 36,757		
Manager - Operating Sys. Production	\$47,520	\$ 43,578		
Manager - Network Services	\$46,709	\$ 44,316		
Manager - Production Services	\$42,224	\$ 42,679		
Manager - Production Support	\$41,744	\$ 42,226		
Manager - Quality Control	\$40,872	\$ 33,862		
Manager - Security and Workstations	\$46,895	\$ 42,048		
Manager - Systems and Programming	\$51,852	\$ 49,748		
Manager - Technical Services	\$52,423	\$ 43,222		
Manager - Training & Documentation	\$37,080	\$ 31,727		
Manager - Voice and Data Comm's	\$48,495	\$ 45,980		

Source: Ian Martin Limited, "IT Salary Survey", February 2013

Labour Force: Average Salary for Various Supervisory and Entry/Mid Level Jobs in the GTA for Large and Mid-Size Firms

Supervisory Levels				
Title	Large Firms	Mid-Size Firms		
Average Salary	\$37,078	\$35,696		
Computer Operations - Shift Manager	\$34,026	\$ 35,087		
Computer Operations - Shift Supervisor	\$24,764	\$ 25,227		
Data Entry Supervisor	\$26,496	\$ 23,523		
Production Control Specialist	\$29,356	\$ 28,642		
Production Services Supervisor	\$28,928	\$ 35,256		
Project Manager - Applications	\$54,878	\$ 45,697		
Project Manager - Distributed Systems	\$51,395	\$ 44,726		
Project Manager - Network Tech. Services	\$49,841	\$ 36,210		
Project Manager - Systems	\$48,534	\$ 44,503		
Supervisor - Hardware Installations	\$26,533	\$ 28,439		
Senior Network Specialist	\$41,959	\$ 42,733		
Software Engineer	\$43,625	\$ 45,072		
Capacity Planning Supervisor	\$29,829	\$ 26,494		
Change Control Supervisor	\$32,701	\$ 36,963		
Supervisor - Network Services	\$30,801	\$ 34,876		
Voice/Wireless Communications Manager	\$39,583	\$ 37,687		

Entry and Mid-Levels			
Title	Large	Mid-Size	
	Firms	Firms	
Average Salary	\$33,682	\$31,335	
Webmaster	\$31,138	\$31,447	
Change Control Analyst	\$31,298	\$28,294	
Computer Operator	\$22,565	\$22,498	
Data Center Facility Administrator	\$26,610	\$33,993	
Data Entry Clerk	\$16,702	\$19,825	
Data Security Administrator	\$43,919	\$33,994	
Database Specialist	\$44,622	\$40,168	
Disaster Recovery Coordinator	\$47,464	\$37,356	
e-Commerce Specialist	\$40,930	\$30,985	
Forms and Graphics Designer	\$22,033	\$27,626	
Object Visual Programmer	\$38,393	\$38,635	
Hardware Installations Coordinator	\$24,758	\$23,943	
Internet Developer	\$37,974	\$37,455	
IT Planning Analyst	\$39,807	\$33,405	
LAN Applications Support Analyst	\$32,360	\$28,832	
Network Control Analyst	\$39,024	\$32,568	
Network Services Administrator	\$34,882	\$32,952	
Network Technician	\$29,581	\$29,574	
Operations Analyst	\$32,071	\$33,283	
Personal Computer Specialist	\$28,107	\$26,316	
Production Control Analyst	\$32,035	\$31,626	
Programmer/Analyst	\$41,075	\$38,741	
Systems Analyst	\$39,289	\$37,860	
Systems Programmer	\$41,579	\$36,117	
Systems Support Specialist	\$31,174	\$30,007	
Librarian	\$23,975	\$24,957	
Technical Services Specialist	\$32,262	\$30,551	
Technical Specialist	\$35,705	\$28,725	
Voice/Wireless Comm's Coordinator	\$37,091	\$29,504	
Web Analyst	\$32,026	\$28,804	

Source: Ian Martin Limited, "IT Salary Survey", February 2013

Let us help you succeed in the Greater Toronto Area!



Is the single point of contact for the GTA

Provides economic, sectoral & community profile information

Presents the competitive business case for investing in the GTA

Provides introductions to public sector officials and private companies

Coordinates meeting itineraries and visitation programs

Free & confidential advisory services in: corporate legal / accounting & taxation / immigration matters / staffing & recruitment / financial services / real estate

visit us at: www.greatertoronto.org



Tony Romano

Vice President, Corporate & Investor Services Greater Toronto Marketing Alliance

350 Bay Street, Suite 1200 Toronto, ON, Canada M5H 2S6

T: 416-360-5758 M: 416-844-2405 E: tromano@greatertoronto.org