RESIDENZA PORTA VOLTA Glanaza



FULL SERVICE RENT APARTMENTS IN THE HEART OF MILAN < 🛜 🗫



Free internet in the cosy apartments and in the wellness area

WI-FI, EASY AND CONFORTABLE LIVING

People who rent the cosy apartments of Residenza Porta Volta like the concept of "easy and confortable living".

Located in the Milano city centre, RPV offers an "all-inclusive" service: the rent includes all consumptions, bills, a wellness area and a private gym. Last but not least, free Wi-Fi is available in all areas.

Residenza Porta Volta has many SSIDs:

- RPV Free Social Wi-Fi, with splash page and social login, available anywhere in the building and with roaming
- RPV Wellness: available in the gym and in the swimming pool, with password. Used by users to stream their favourite music over Apple AirPlay.
- Flats private SSIDs, with password, without isolation among Wi-Fi clients, enabling fast in LAN file transfers among laptops and smartphones.





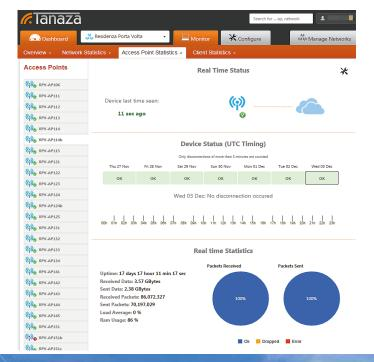


ACCESS POINTS

RPV network is made of 48 access points by different vendors: AirRouter by Ubiquiti, WR740N by TP-Link, DIR 505 by D-Link, UniFi by Ubiquiti.

Thanks to Tanaza, the network is manageable even if it's made up of multi-vendor units.

For each AP, Tanaza shows the real-time status, the number of received and sent packets, and the device connection stats in the last week.





Multivendor network, made of budget APs



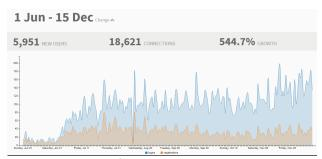
Complete statistics of the APs and historical network health status



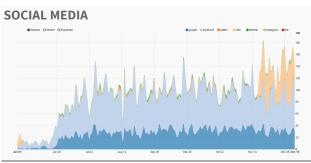
SOCIAL LOGIN FOR HOSPITALITY

The social login is the easiest way for users to log in to a network.

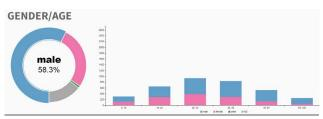
People can log in to RPV free social Wi-Fi with their e-mail address or giving their Facebook information. Users are asked to "Like" the page or to do a "check-in" on Facebook before connecting to the Wi-Fi.



Number of new and returning users



Social media logins



Gender and age of Wi-Fi users



Location of Wi-Fi users

SOCIAL LOGIN











SOCIAL DASHBOARD

MONITOR YOUR HOTSPOT

Real-time monitor how many users are connected to the hotspot and filter them by gender, age, location.

COMPARE DETAILED ANALYTICS

Compare your Facebook Insights and your social media analytics with Tanaza Dashboard data. You can also analyze data compared to the number of visitors and the revenue of a specific day, week, month. You will be able to explain peaks as results of your marketing push or pull actions.

CAPTURE E-MAIL AND PHONE NUMBERS FOR DIRECT MARKETING CAMPAIGNS

Download the complete database of your Wi-Fi users and send them e-mails or SMS to promote products, events, services.



Tanaza s.r.l via C. de Cristoforis, 13 20124 Milano - Italy Phone Milan +39 02 8718 8553 Phone USA +1 315 552 903 sales@tanaza.com www.tanaza.com cloud.tanaza.com help.tanaza.com