
# Healthcare's Investment Marketplace







The ONLY investment marketplace dedicated exclusively to the global healthcare industry, to its unique structure, and to the distinct manner in which it capitalizes itself.

The H/X has indexed more than 2,000,000 data points relating to the most important value drivers in the Emerging Growth Healthcare community. The results offer exclusive perspectives on Company value, investment performance, and strategic pathways.

| EMERGING GROWTH COMPANIES                 | 8,624 | EXECUTIVE MANAGEM                | ENT:            | 12,482 | INDUSTRY SECTORS:                    | 191                  |
|---|-------|----------------------------------|-----------------|--------|--------------------------------------|----------------------|
| # Patents Applied                         |       | # Number of Individuals          |                 |        | Aggregate Market Capitalizatio       | on                   |
| # Patents Issued                          |       | # of Years with Company          |                 |        | Sector Performance vs. Health        |                      |
| # Clinical Indications                    |       | # Prior Sponsor-Backed Comp      | anies           |        | P/E                                  |                      |
| 5-year Growth Rate of Addressable Market  |       | # Prior Company Exits            |                 |        | TEV / Revenu                         | le                   |
| \$ Size of Primary Market                 |       | (Y/N) Same Market Sector?        |                 |        | TEV / EBITDA                         |                      |
| Incidence Rate: Primary Market            |       | Aggregate \$'s Invested Capital  |                 |        | Gross Margin                         |                      |
| Prevalence Rate: Primary Market           |       | Aggregate \$'s Capital Liquidity |                 |        | EBITDA %                             |                      |
| Product Pipeline:                         |       | ROIC                             |                 |        | Net Margin %                         | ,<br>)               |
| # of IND's                                |       | # of Institutional Investors     |                 |        | Return on As                         |                      |
| # of Phase I                              |       | # of Investors more than 1x inv  | ested with Te   | eam    | Return on Ca                         |                      |
| # of Phase II                             |       |                                  |                 |        | Return on Eq                         |                      |
| # of Phase III                            |       |                                  |                 |        | Debt / Equity                        |                      |
| # of NDA's                                |       | SAB:                             | 5,9             | 916    | Debt / Capital                       | 1                    |
| # of Milestones Achieved                  |       | # of Members                     |                 |        |                                      | APEX) / Interest     |
| Capital Efficiency:                       |       | # of conflicts with 100% of stra | tegic market s  | share  | Expense                              |                      |
| \$'s Invested / # Milestones              |       |                                  |                 |        | % of 52-Week High                    |                      |
| # of Strategic Partnerships               |       |                                  |                 |        | # of M&A Transactions                |                      |
|   |       | STRATEGIC BUYE                   | RS: 1,          | ,982   | # of Partnership Transactions        |                      |
|   |       | Market Share                     |                 |        | # of IPO's                           |                      |
| INSTITUTIONAL INVESTOR:                   | 9,141 | Market Capitalization            |                 |        | \$'s of Liquidity                    |                      |
| Capital Efficiency: # of Rounds / Company |       | Price per Share                  |                 |        | # of Institutional Investors         |                      |
| Capital Velocity                          |       | # of Acquisitions                |                 |        | # of Portfolio Companies / Inst      | titutional Investors |
| Capital Concentration                     |       | Willingness Index                |                 |        |                                      |                      |
| Syndicate Fatigue:                        |       | Likelihood Index                 |                 |        |                                      |                      |
| Capital Liquidity                         |       | Probability Index                |                 |        |                                      |                      |
| Institutional Experience                  |       | % of 52-Week High                |                 |        |                                      |                      |
| Institutional Commitment                  |       | Historic organic Grow            | th Rate         |        | Financing Considerations & C         | apital Performan     |
| Capital Dispersion                        |       | Historic M&A Growth              |                 |        | \$'s Total Invested Capital          |                      |
| Portfolio Risk                            |       | 5-year Projected Gro             |                 |        | Total Financing Rounds               |                      |
| Syndicate Risk                            |       | GAP                              |                 |        | Last Round Date                      |                      |
| Sector Vitality                           |       | M&A: % of total mark             | et canitalizati | ion    | # of Institutional Investors         |                      |
| ROIC                                      |       | Price Performance                |                 |        | Institutional Investor Rank in Healt | hcare                |
| IRR                                       |       | # of M&A Transaction             | S               |        |                                      |                      |
|   |       | # of Partnerships                |                 |        |                                      |                      |
|   |       |                                  |                 |        |                                      |                      |

# HEALTHIOSXCHANGE MARKETS

# EX.PR.E.SS

#### EXclusive.PReferred.Emerginggrowth.Sponsored.Secutity

Platform for Venture Capital-Backed emerging growth healthcare companies seeking follow-on capital. Includes ability for retail investing via Reg D/Rule 506 SEC exemptions today and the JOBs Act in future.

## Foundation Place

Impact and follow-on investments with leading foundations/charities and their most important emerging growth companies.

### In Market

Harnessing the public markets to inspire transformational growth strategies via OTC.BB, Reverse Mergers, "At the Market," and Syndicated Direct financing platforms.

# **Crowd Finance**

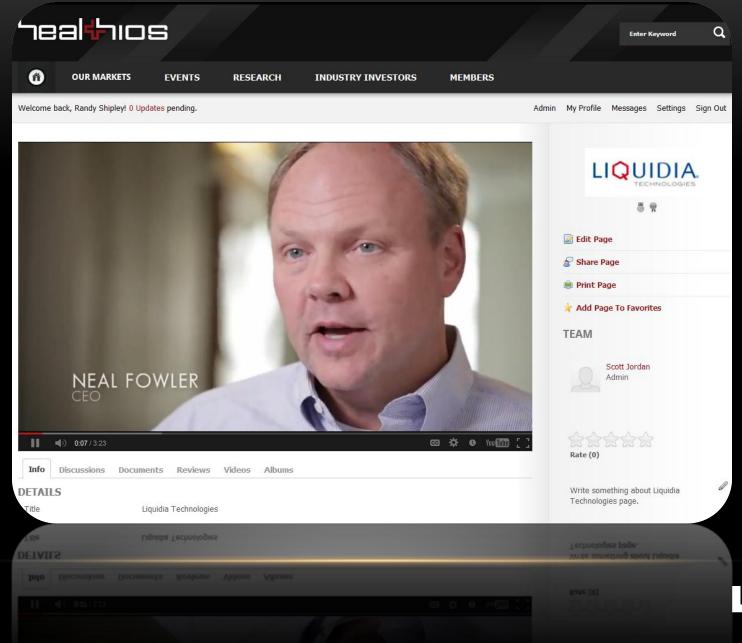
Online platform for early-stage, non venture-backed healthcare companies leveraging H/X's proprietary Managed Institutional Fund platform (MIF) enabling retail accredited investors to diversify investments across a broad range of companies/therapeutic sectors.




#### EXCLUSIVE LISTINGS BY MARKET SEGMENT

| real <b>t</b> hios   |  |  | Enter Keyword Q  |
|--|--|--|--|
| OUR MARKETS EVEN   | NTS RESEARCH INDUSTR   | Y INVESTORS MEMBERS  |  |
| Welcome EX.PR.E.SS<br>FOUNDATION PLACE<br>CROWD FINANCE<br>IN MARKET   | CARDIOVASCULAR<br>MEDICINE<br>IN VITRO DIAGNOSTICS Z #<br>MEDICAL DEVICES<br>BIOTHERAPEUTICS   | Adr  | min My Profile Messages Settings Sign Out PAGES  • Browse Pages • My Pages • Create New Page |
| EX.PR.E.SS Category. [X]   | CS III III IIII  | contributions and the second s | Browse Reviews  SEARCH PAGE  |
| VERAX BIOMEDICAL<br>By: Healthios Administrator<br>Verax Biomedical, Incorporated develops rapid<br>tests for the detection of bacterial contaminants in<br>blood cells and tissues. It offers platelet Pan<br>Genera Detection (PGD), red<br>Worcester, Massachusetts 1 views | CALIBRA MEDICAL<br>By: Healthios Administrator<br>Calibra Medical, Inc. develops medical devices and<br>technologies in the diabetes sector. It offers<br>Finesse, an insulin delivery device. Calibra Medical,<br>Inc. was formerly known | CARDIOSOLUTIONS<br>By: Healthios Administrator<br>Cardiosolutions, Inc., a development stage<br>company, focuses on a percutaneous alternative<br>to open heart surgical repair of the mitral valve. It<br>offers Dexterity Steerable  | Search<br>Set<br>EX.PR.E.SS<br>Category  |
| Corium   |  |  | Search   |
|  |  |  | All Categories<br>VII Categories   |
| Corium   |  |  |  |

## ONE COMPANY... ONE PAGE...

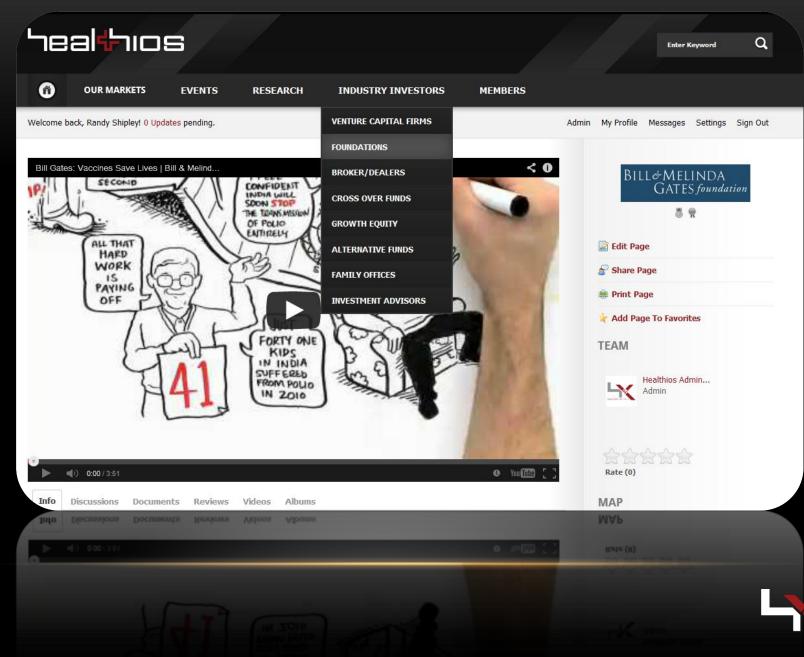


# H/X GLOBAL INVESTOR UNIVERSE



#### INVESTOR PAGES

#### Bill and Melinda Gates Foundation



# MEMBER ONLY RESEARCH ACCESS

| OUR MARKETS E                        | VENTS RESEARCH               | INDUSTRY INVESTORS MEMBERS | S  |
|--------------------------------------|------------------------------|----------------------------|--|
|                                      |                              |                            |  |
| ome back, Randy Shipley! 0 Updates p | bending. INSIGHTS & ANALTSIS |                            | Admin My Profile Messages Settings                       |
|                                      | CAPITAL FLOWS                |                            |  |
| EGORIES                              | LIQUIDITY INDEX              |                            | DOCUMENTS  |
| APITAL FLOWS (7)                     | INSIGH COMPANY SCORING       | LIQUIDITY INDEX (2)        | <ul> <li>Documents Home</li> <li>My Documents</li> </ul> |
| Diagnostic Devices (1)               | Foundations Updates (2)      |                            | ▶ Create New Document                                    |
| Hospital Information Systems (1)     | Crowd Financing (2)          |                            |  |
| Infectious Immunolgy (1)             |                              |                            |  |
| Insulin Delivery (1)                 |                              |                            | Search Documents   |
| Interventional Caridology (1)        |                              |                            |  |
| Medical Imaging (1)                  |                              |                            |  |
| Trauma Fixation (1)                  |                              |                            | Browse By  |
| OMPANY SCORING (2)                   |                              |                            |  |
|                                      |                              |                            | Most Recent  |
|                                      |                              |                            | Show   |
|                                      |                              |                            |  |
|                                      |                              |                            | Everyone's Docum   |
|                                      |                              |                            | Category   |
|                                      |                              |                            | Category   |
|                                      |                              |                            | Everyone's Docum   |



# MEMBER PROFILES

| hea   | יסולאו                | 3                       |   |   |                     |  |            | Enter Ke | eyword   |      |
|---|-----------------------|-------------------------|---|---|---------------------|--|------------|----------|----------|------|
| ñ   | OUR MARKETS           | EVENTS                  | RESEARCH                                | INDUSTRY INVESTORS  | MEMBERS             |  |            |          |          |      |
| Welcome back,                                       | Randy Shipley! 0 Upda | tes pending.            |   |   | ACCREDITED          | INVESTORS  | My Profile | Messages | Settings | Sign |
|   | RANDY S<br>Updates    | HIPLEY<br>Info Document | ts (14) Pages (1)                       | INDUSTRY EN<br>INDUSTRY EX<br>VENTURE CAP   |                     |  |            |          |          |      |
|   |                       | Post Some               | thing<br>February 1 - <b>Like</b> -     | Comment - Delete  |                     | Comm<br>with oti   |            |          |          |      |
| Edit My Pro     Admin Sett                          | tings                 | created a new page:     |   |   | privale, controlled |  |            |          |          |      |
| Profile Views:<br>Friends: 0 frie<br>Last Update: F | ends                  | E                       | January 30 - Like -                     | The most compelling growth companies<br>The most dynamic industry sectors<br>♥ more<br>• Comment - Delete - Share |                     | environment. Ad free a<br>spam free. Members<br>have full And complete |            |          | S        | -    |
| Joined: Januar                                      |                       |                         | andy Shipley create<br>Cardio<br>Cardio | _   |                     | Privacy  | / Contr    | rols     |          |      |
|   |                       |                         |   |   |                     |  |            |          |          |      |
|   |                       |                         |   |   |                     |  |            |          |          |      |

# COMING SOON - LIQUIDNET

### **Private Company Stock Market**

Market for stock in private companies facilitates transactions in both debt and equity securities in a wide variety of dynamic, high growth private companies within the health industry.

#### **Restricted Securities in Public Companies**

Restricted securities portal utilizes privately negotiated transactions to provide access to liquidity in the trillion dollar restricted securities market. A privately negotiated sale allows buyers and sellers to trade registered and unregistered securities, pursuant to certain guidelines and conditions of the Securities Act of 1933.



# Healthcare's Investment Marketplace

#### HEALTHIOS EXCHANGE

