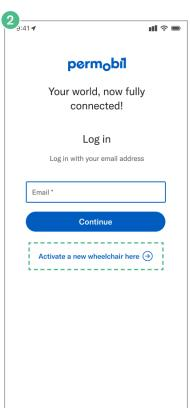
MyPermobil—Activation guide



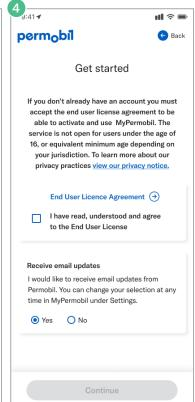
Note: Wi-Fi is required for set-up

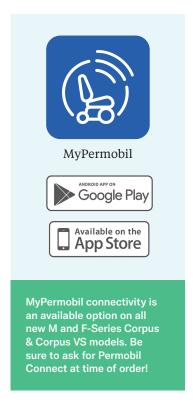
Getting started











Confirm with provider that wheelchair was ordered with Permobil Connect

Download MyPermobil on your Android or Apple phone

Click on activate a new wheelchair

Choose your region

Read/accept MyPermobil policy

MyPermobil—Activation guide



Note: Wi-Fi is required for set-up

Create account

Create your account

Get started with MyPermobil.

In the process you will get the option to

activate your power wheelchair

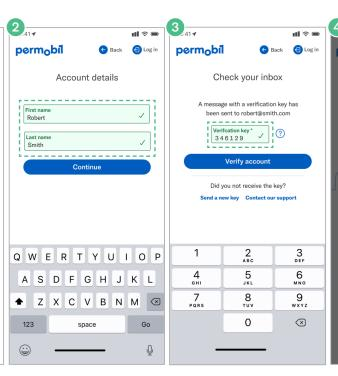
immediately or at a later date.

Continue

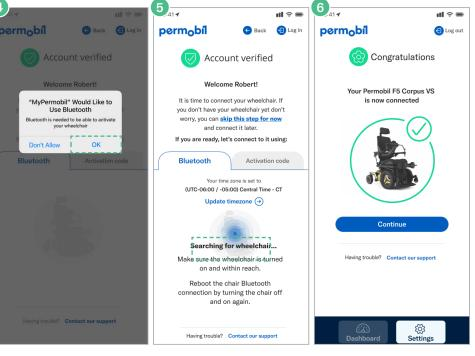
9:41 ◀

permobil

Email *



Activate



Enter email address

Enter your name

Check email, click "Verify" in email (if opened on same device as MyPermobil app) and follow prompts

- OR -

Enter verification code found in email, tap "Verify account"

Accept to allow Bluetooth[™], and turn on vour wheelchair

You may need to turn your You are connected! wheelchair off and on again to reboot your chair's Bluetooth connection

You may also activate via the activation code if there is difficulty with Bluetooth connection.

permobil.com