### Vert-I-Pak® Single Package Vertical Air Conditioners

### A better solution indoors

Compact units install into a small utility closet, completely out of sight

### Quiet 'Free Floating' chassis design

Chassis installs into a gasketed wall sleeve reducing the risk of vibration noise that can transfer into the guestroom

### Better outdoor aesthetics

Single package design eliminates unsightly outdoor condensing units

### **Outstanding warranty**

Category-leading warranty coverage





### Vert-I-Pak®

# A BETTER SOLUTION FOR HOSPITALITY AND MULTI-FAMILY



Ducted and closet-mounted, Vert-I-Pak eliminates the need for multiple through-the-wall units. The Vert-I-Pak unit is installed out of sight, so guests enjoy a more attractive, more homelike appearance.

### BETTER AESTHETICS

### Indoors

The unit is installed out of sight, so your guests will only see a wall thermostat.

### **Outdoors**

Packaged unit eliminates the clutter of outdoor condensing units and the sleek architectural grille is available in custom colors to match the building's exterior.



## A QUIET, ENERGY EFFICIENT OPTION FOR SUITES, EXTENDED STAY PROPERTIES, ASSISTED LIVING, AND STUDENT HOUSING

### Heat Pump

### **COOLING**

9400-23000 Btu **Up to 10.4 EER** 

#### **REVERSE HEATING**

8400-20000 Btu All 3.0 COP

### **AUXILIARY ELECTRIC HEATING**

8530-34121 Btu

ASHRAE 90.1-2013 Compliant Models Available

All models above are heat pump systems. Cooling only models may be available by special request. Contact your local Friedrich representative for more details.





### VERT-I-PAK IS A SUPERIOR PRODUCT

# Advanced features you'll find on Friedrich Vert-I-Pak

- Floating chassis design slides into a wall plenum and is held firmly in place by a sealing gasket, reducing noise from vibration transfer.
- ½ inch foil-backed insulation added on the inside of the chassis to reduce sound transmission into the guest room.
- 3. Efficiencies above industry standards with EERs up to 10.4.
- Condensate removal system uses slinger ring technology to cool the coil and increase efficiency.
- Dynamically balanced blower with large, vibrationabsorbing motor mounts for smooth and quiet operation.
- 6. Patented telescoping plenums (accessory) easily adapt to more installations.
- 7. 5 year limited warranty\*; 1 year labor warranty.
  - \* See warranty documentation for details.

# What you'll find on many competitors' products

- Chassis is screwed into the wall plenum. Metal-on-metal contact transfers vibration, increasing operating noise under typical conditions. Noise is transferred through the walls and into the room.
- 2. No insulation on the unit to reduce noise transmission into the guest room.
- Hard plastic feet on the unit base which are less durable and transfer harsh vibration noise.
- 4. Different plenums needed based on varying wall depths.
- 5. No labor warranty.

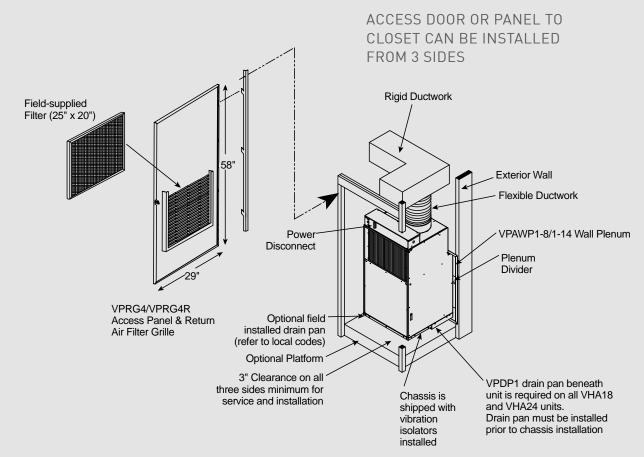
### ENGINEERED FOR QUIETER PERFORMANCE

# Friedrich's 'Free Floating' chassis design and superior insulation help to eliminate vibration noise

The chassis slides into the wall plenum and a gasket firmly seals the chassis to the patented telescoping plenum. This eliminates vibration noises that are transmitted into the room in competitors' metal-on-metal fixed installations. Extra thick, vibration-absorbing rubber grommets mounted on a durable base that is engineered for structural and acoustic integrity.



### TYPICAL VERT-I-PAK® INSTALLATION



### A better heating and cooling option inside and out

- Eliminates the clutter of outdoor condensing units and the need for vandalism barriers.
- Completely self-contained
- No refrigerant lines running from floor to floor
- Fast, easy replacement keeps spaces livable

### Improved guest comfort

- Individually controlled
- Vert-I-Pak Heat Pump models include back up auxiliary electric heat.
- Duct air specifically where it's needed, not just on the outside wall
- 2-speed fan with constant fan option on Friedrich RT6, RT6P and WRT1 thermostats

# A better choice than whole building solutions

- · Lower installed cost
- Independent metering (no need to prorate for multi tenant applications)
- Individual temperature setpoint (one unit can heat and others can cool)
- Less risk, with a whole building system, spaces may become uninhabitable until the system is repaired or replaced
- Vert-I-Pak can be easily accessed for maintenance or replacement

### Warranty and Support

- Industry leading warranty features
  1 year full warranty on parts and
  labor and 5 year limited warranty.
- Nationwide service network and U.S. based Friedrich expert technical team ensures you get fast, knowledgeable service.






### **FEATURES**

### Reliable and durable

- PSC permanently lubricated motor for low maintenance and maximum efficiency
- Engineered drain pan won't rust, eliminating the risk of unsightly rust stains from condensation on the building exterior
- Painted, 18-gauge galvanized steel cabinet resists corrosion
- Standard safety power disconnect
- Electronic control panel on unit for easy diagnostics and servicing
- Every unit is 100% run tested prior to shipment



Protects the outdoor coil against deterioration and extends the life of the unit especially in harsh coastal environments.

### Easy installation

- Can be installed from any interior side (front, right or left)
- Ductable to multiple rooms
- Compact and lightweight, weighs as little as 114 lbs.
- Installation does not require an HVAC technician
- Prewired, charged and piped
- Units are **ready to install** with only electrical hook up needed
- 10" crimped and beaded duct-collar ready to attach flex duct
- Patented telescoping wall plenums adjust to fit varying exterior wall thicknesses
- Primary condensate removal system provided through ¾" pipe fittings for more placement options
- Secondary overflow from primary drain\*
- Central desk control ready
- 24-volt remote wireless or wired thermostat ready

# Energy management thermostats available

- Wired and wireless thermostats
- Integrated motion and thermal occupancy sensor
- · Auto changeover
- 5 distinct energy presets
- Comprehensive remote management capability\*\*

<sup>\* 18000</sup> and 24000 Btu models use secondary gravity-fed drain. \*\* Energy management capability requires purchase of additional hardware and service fee

Save big on energy without compromising guest comfort with FriedrichLink® thermostats, the advanced energy management solution for Friedrich Vert-I-Pak®



### Real Time Motion and Thermal Occupancy Sensor

Integrated Occupancy Sensor uses a combination of **motion and thermal** sensing technologies for accurate occupancy detection at all times-no need to install additional devices such as door switches or sensors.

### Wired or Wireless Installation

**Wired or wireless connectivity** with extensive configuration options deliver full compatibility and easy integration with virtually any packaged HVAC system.

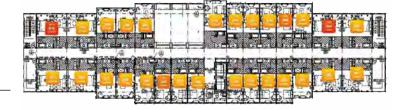
Friedrich's **EMRT2** and **EMWRT2** thermostats use real-time motion and thermal occupancy detection to save energy.

When the room is unoccupied, the thermostat automatically adjusts the temperature to eliminate unnecessary heating and cooling.

**Monitor room status** and see the operation, occupancy and energy efficiency status of each room

### 5 Energy Savings Presets

**5 distinct energy saving modes** make it easy to choose the optimal energy saving settings for any property.



### Remote Management\*

**Web-based remote management** provides expansive solutions for remote monitoring and configuration from any computer connected to the Internet.

**Built-in Wireless Networking** enables remote management without using or interfering with property's existing wireless infrastructure. True mesh networking eliminates the need for additional networking equipment such as signal repeaters or multiple data collection boxes.

\*Requires an optional "Online Connection Kit" and a one-time license fee. Optional Humidity Control Feature available through Remote Management. See accessories on opposite page.

### **Advanced Energy Saving Features**

Fully configurable energy saving modes maximize energy savings without compromising guest comfort.

**Temperature setback** automatically adjusts the temperature when the room

is unoccupied in order to save energy.

Temperature recovery

calculates the setback temperature so that the desired temperature can be restored within specified time.

### Setback optimization

continuously monitors temperature recovery rate in the room and adjusts setback temperature to maximize energy savings.

**Setback limits** allow maximum and minimum room temperature to be set when the room is unoccupied.

**Setpoint limits** prevent guests from setting room temperature to extreme, energy-wasting levels.

**Room status** displays operation, occupancy and energy efficiency status of each room.

**Room detail** displays temperature and occupancy changes in a room.

**Energy reports** monitor energy use and can even evaluate the performance of energy saving features.

**Intuitive interface** makes it easy to apply different settings to different rooms.

**User management** allows configuration of custom access permissions and alert notification settings for different users.

**Built-in diagnostic tools** automatically send email alert notifications to hotel staff.



FriedrichLink® For Lodging

### **OPTIONAL ACCESSORIES**

#### ARCHITECTURAL LOUVER

#### VPAL2 and VPSC2

Extruded aluminum grille that attaches to the outdoor section of the wall plenum. Takes in fresh air and returns condensed air. VPSC2 can be ordered in custom colors.

DIMENSIONS: 25 9/16" W x 31 1/16" H

### WALL PLENUM (Required)

### VPAWP1-8, VPAWP1-14

Two-part sleeve that telescopes in and out; sits inside the exterior wall penetration.

VPAWP1-8 telescopes from 51/2"-8"

VPAWP1-14 telescopes from 8" - 14"

DIMENSIONS: 24 1/8" W x 30 3/8" H

CUTOUT DIMENSIONS: 245/8" W x 307/8" H



VPAL2



VPAWP1-8

#### RETURN AIR GRILLE/ACCESS PANEL

### VPRG4/VPRG4R

Hinged panel allows access to unit and return air filter.

A field-supplied filter (25" x 20") should be mounted on the inside grille. Panel can be mounted with return air openings high or low on the door for optimum sound attenuation.

DIMENSIONS: 29" W x 58" H

CUTOUT DIMENSIONS: 27" W x 553/4" H



VPRG4/ VPRG4R

### FIRST COMPANY SLEEVE ADAPTER

### VPASA1

Single piece, welded adapter allows retrofit into existing First Company® SPXR-series single package vertical unit wall sleeve and louver. Easily connects to Friedrich chassis. Only compatible with Friedrich's smaller sized VPAK 9k and 12k units.

### SINGLE STAGE THERMOSTATS

#### RT6P

Wired, single stage, wall-mounted programmable thermostat has two fan speeds and backlight. Controls Friedrich VERT-I-PAK.

### RT6

Wired, single stage, wall-mounted digital thermostat has two fan speeds and backlight. Controls Friedrich VERT-I-PAK.

#### WRT1

EMRT1. EMRT2

EMWRT1, EMWRT2

Wireless, single stage, wall-mounted digital thermostat has two fan speeds and backlight. Controls Friedrich VERT-I-PAK.



RT6, RT6P



VPASA1

WRT1

# A A A STATE OF THE STATE OF THE

EMRT1, EMWRT1



EMRT2, EMWRT2

### DRAIN PAN (Required for large chassis models)

**ENERGY MANAGEMENT THERMOSTATS** 

Wired thermostat has occupancy sensor.

Wireless thermostat has occupancy sensor.

Online connection kit. Remote access fee.

**EMRAF** 

#### VPDP

**EMOCT** 

For VHA18 and VHA24 models. May be installed prior to chassis for easy installation/removal.

**EMRHCF** 

Remote humidity control fee.



### **SPECIFICATIONS**

	*		*		*		*		*		*						
MODEL	VHA09K		VHA09R		VHA12K		VHA12R		VHA18K		VHA18R		VHA24K		VHA24R		
COOLING DATA																	
COOLING BTU	9400/9400		9400		12200/12000		12400		18200/18000		18000		23000/22800		22500		
POWER (W)	905/905		915		1220/1200		1240		1825/1800		1815		2527/2505		2475		
EER	10.4/10.4		10.3		10.0/10.0		10.0		10.0/10.0		10.0		9.1/9.1		9.1		
SENSIBLE HEAT RATIO	0.76		0.77		0.75		0.75		0.66		0.70		0.70		0.70		
HEATER SIZE (kW)	2.5/3.4/5.0		2.5/3.4/5.0		2.5/3.4/5.0		2.5/3.4/5.0		2.5/3.4/5.0		2.5/3.4/5.0		2.5/3.4/5.0/7.5/10.0		2.5/3.4/5.07/7.5/10.0		
HEAT PUMP DATA					,												
REVERSE HEATING BTU	8400/8400		8500		11100/10900		11300		16800/16400		16700		20000/20000		20000		
COP @ 47F	3.0/3.0		3.0		3.0/3.0		3.0		3.0/3.0		3.0		3.0/3.0		3.0		
HEATING POWER (W)	830/830		820		1075/1050		1095		1650/1600		1620		1953/1953		1950		
HEATING CURRENT (A)	4.0/4.0		3.2		5.0/5.3		4.5		7.8/8.3		6.9		8.5/9.4		8.1		
ELECTRICAL DATA					,												
VOLTAGE (1 PHASE, 60 HZ)	230/208		265		230/208		265		230/208		265		230/208		265		
VOLT RANGE	253	253-197		292/239		253-197		292/239		253-197		292-239		253-197		292-239	
COOLING CURRENT (A)	4.3/4.3		3.5		5.7/5.9		5.1		8.6/9.2		7.6		10.9/10.6		9.7		
AMPS L.R	21.0		21.0		30.0		30.0		42.0		42.0		46.0		46.0		
AMPS F.L.	3.5		3.5		4.8		4.8		7.8		7.8		9.5		9.5		
INDOOR MOTOR (HP)	1/4		1/4		1/4		1/4		1/4		1/4		1/4		1/4		
INDOOR MOTOR (A)	1.2		1.2		1.2		1.2		1.2		0.42		1.9		1.8		
OUTDOOR MOTOR (HP)	_		_		_		_		1/4		1/4		1/4		1/4		
OUTDOOR MOTOR (A)	_		_		_		_		_		0.9		0.85		0.85		
PHYSICAL																	
DIMENSIONS (W x D x H)	23"x 23"x 32"		23"x 23"x 47"		23"x 23"x 47"		23"x 23"x 47"		23"x 23"x 47"								
NET WEIGHT (LBS)	114		114		125		124		167		168		167		187		
SHIPPING WEIGHT (LBS)	125		125		136		135		220		176		220		240		
TEST SETTING	LOW		LOW		LOW		LOW		HIGH		HIGH		LOW		LOW		
R410A CHARGE (OZ)	38		39		39.5		37		54		52.8		65		65		
AIRFLOW DATA																	
INDOOR CFM	LOW	HIGH	LOW	HIGH	LOW	HIGH											
.10" ESP	420	450	420	450	420	450	390	450	420	465	420	465	610	700	610	700	
.15" ESP	405	425	405	425	405	425	375	425	390	420	390	420	585	670	585	670	
.20" ESP	385	400	385	400	385	400	350	400	345	380	345	380	560	640	560	640	
.25" ESP	355	375	355	375	355	375	325	375	300	325	300	325	535	610	535	610	
.30" ESP	320	350	320	350	320	350	320	350	255	280	255	280	510	580	510	580	
VENT CFM	60		60		60		60		60		60		60		60		

★ ASHRAE 90.1-2013 Compliant Model

NOTES:

Cooling Standards: 95°F DB/75°F WB outdoor, 80°F DB/67°F WB indoor Heating Standards: 47°F DB/43°F WB outdoor, 70°F DB/60°F WB indoor

Normal Value Wet Coil @ .1" ESP.

Rated CFM at Low Speed: VHA09....420 VHA12....420

VHA18....420 VHA24....610

 $\label{thm:continuing} \textbf{Due to continuing research in new energy-saving technology, specifications are subject to change without notice.}$ 













Friedrich Air Conditioning Co. I 10001 Reunion Place, Suite 500 I San Antonio, TX 78216 I 877.599.5665 I www.friedrich.com

BRO\_VPAK\_COMM\_2019 Printed in USA