All-on-4[®] treatment concept Science First



Original

The original graftless full-arch solution on four implants.



Proven

The proven long-term solution.



Life changing

The solution that changes your patients' lives and grows your practice.

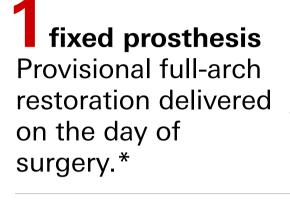


Original

The original graftless full-arch solution on four implants.

The All-on-4[®] treatment concept





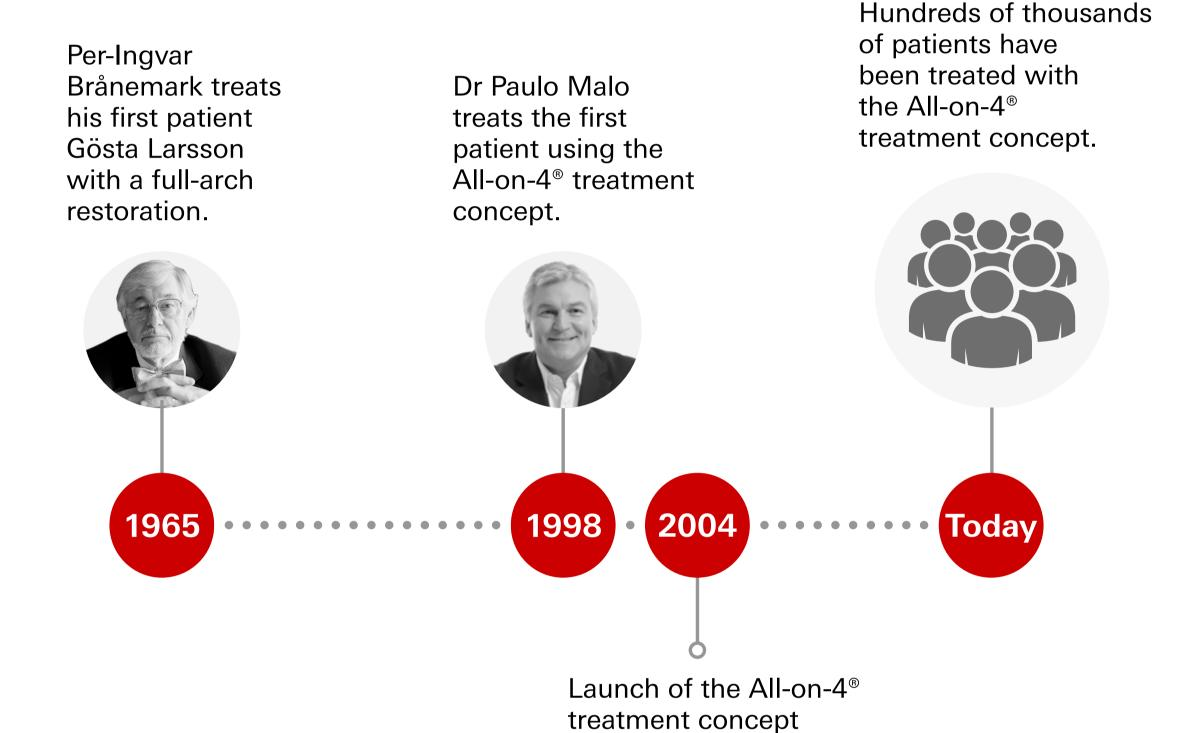
implants Two straight in the anterior, two tilted in the posterior.

surgery No time-consuming grafting procedures. In a patientcentered approach, the aim should be to avoid more invasive procedures, such as grafting, when a more limited number of implants offers the same reliable long-term outcome.¹

 $\boldsymbol{\boldsymbol{\lambda}}$

* For patients meeting criteria for immediate loading of implants.


From the pioneer in full-arch restorations



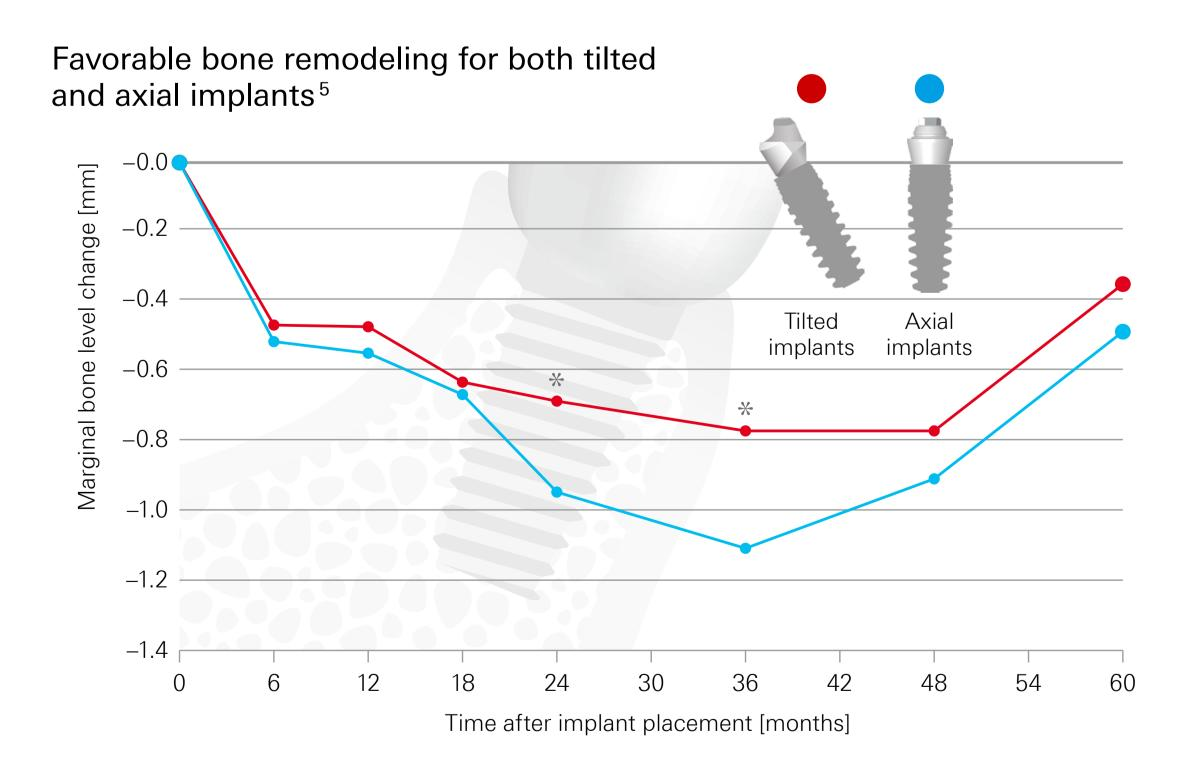


Proven The proven long-term solution.

High survival rates

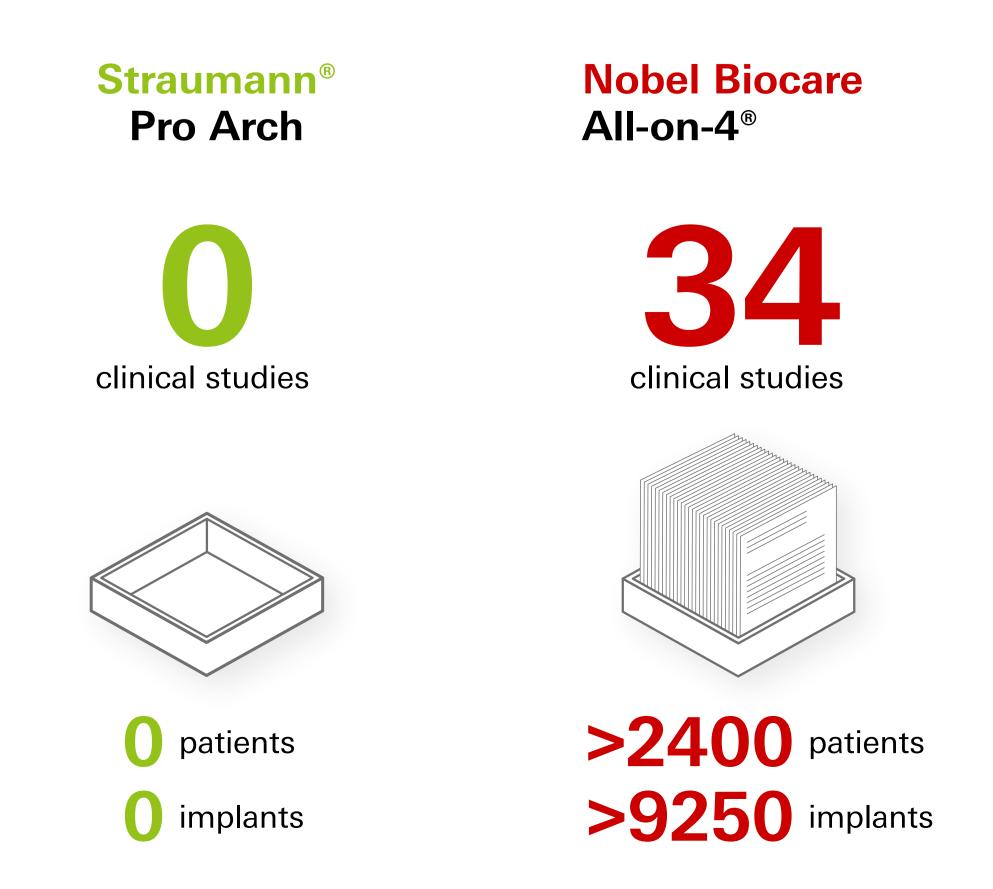


Stable bone levels⁵⁻⁹ and healthy soft tissue⁶



Implants immediately loaded with radiographic baseline set at time of insertion. Therefore all bone remodeling is reported. Graph shows results for mandible, but results for maxilla are similar. The asterisks (*) indicate a statistically significant difference (p=0.03).⁵

Often copied, never equaled



Many have tried to copy the All-on-4[®] treatment concept, but only Nobel Biocare has scientifically documented success.^{2,10}

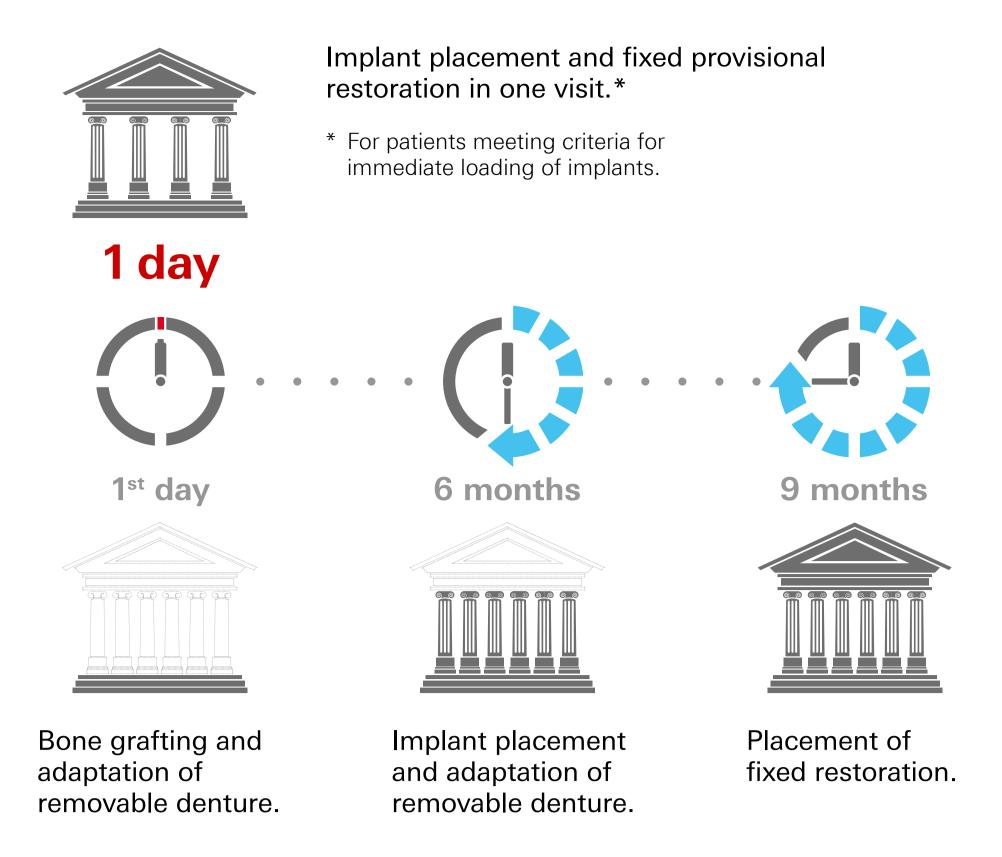


Life changing

The solution that changes your patients' lives and grows your practice.

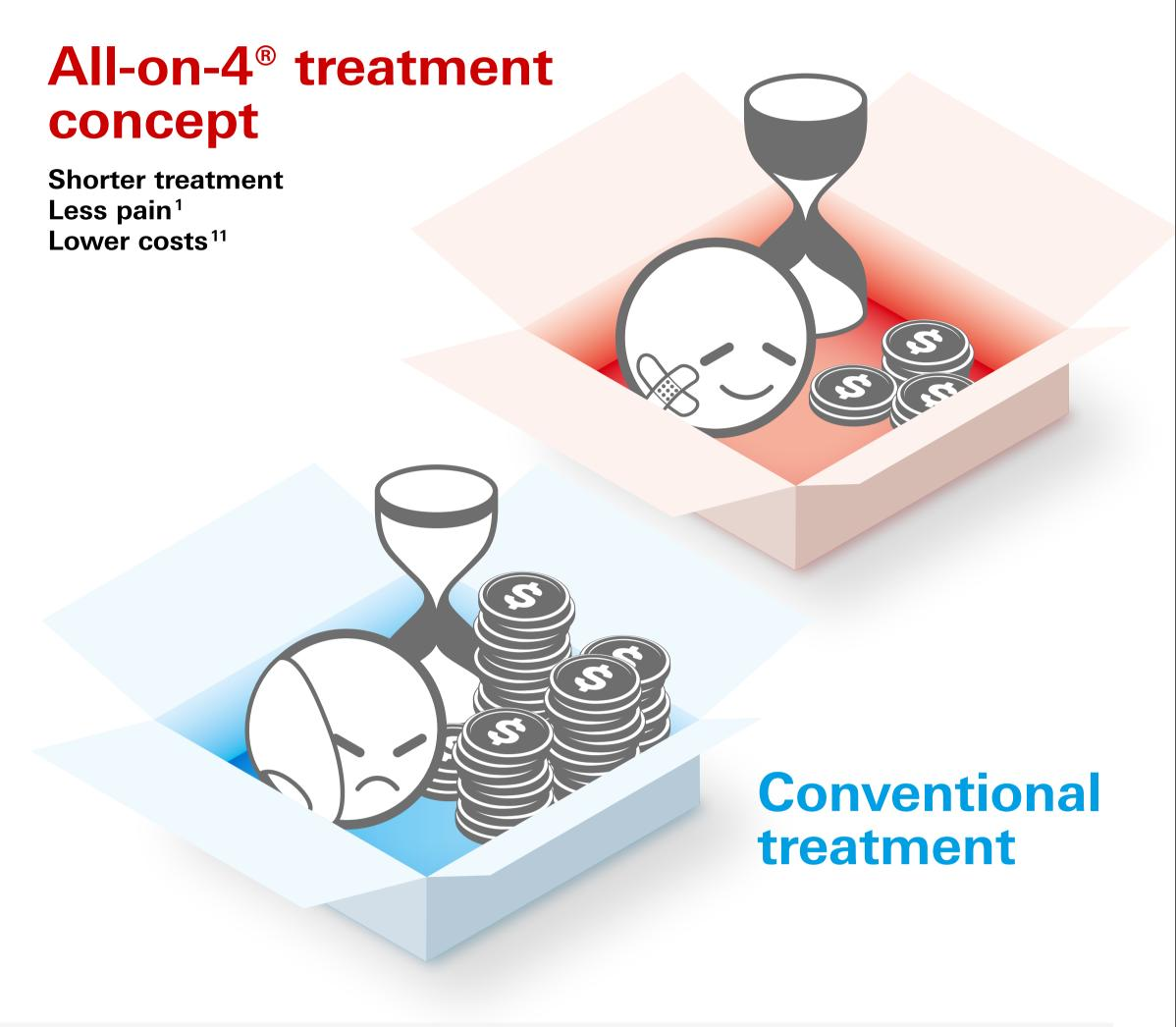
Immediate quality of life on the day of treatment

All-on-4[®] treatment concept



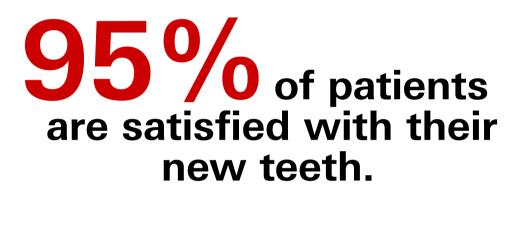
Conventional treatment

Less pain and lower costs



High patient satisfaction

With regards to function, esthetics, sense, speech, and self-esteem.¹¹



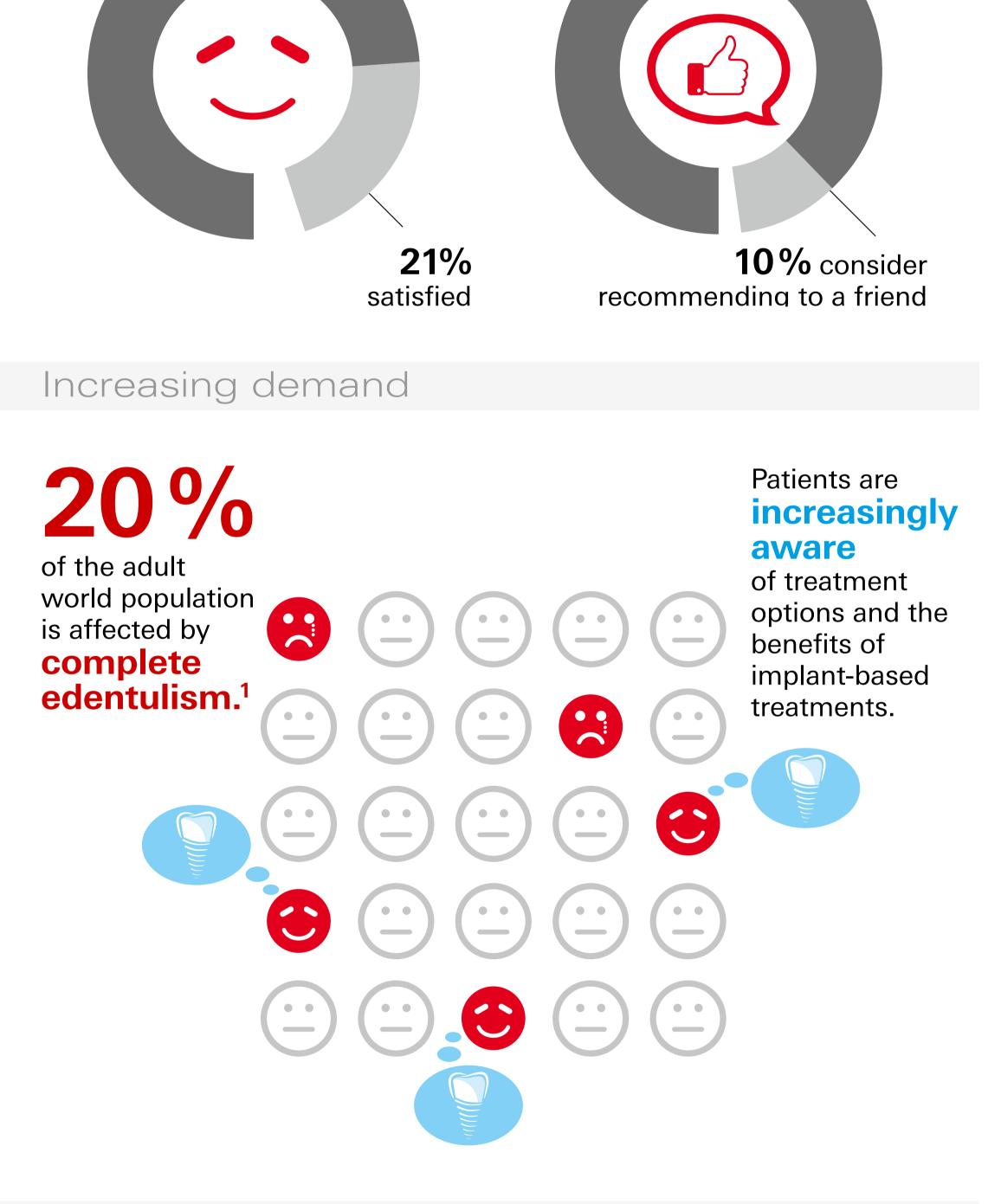
74%

extremely

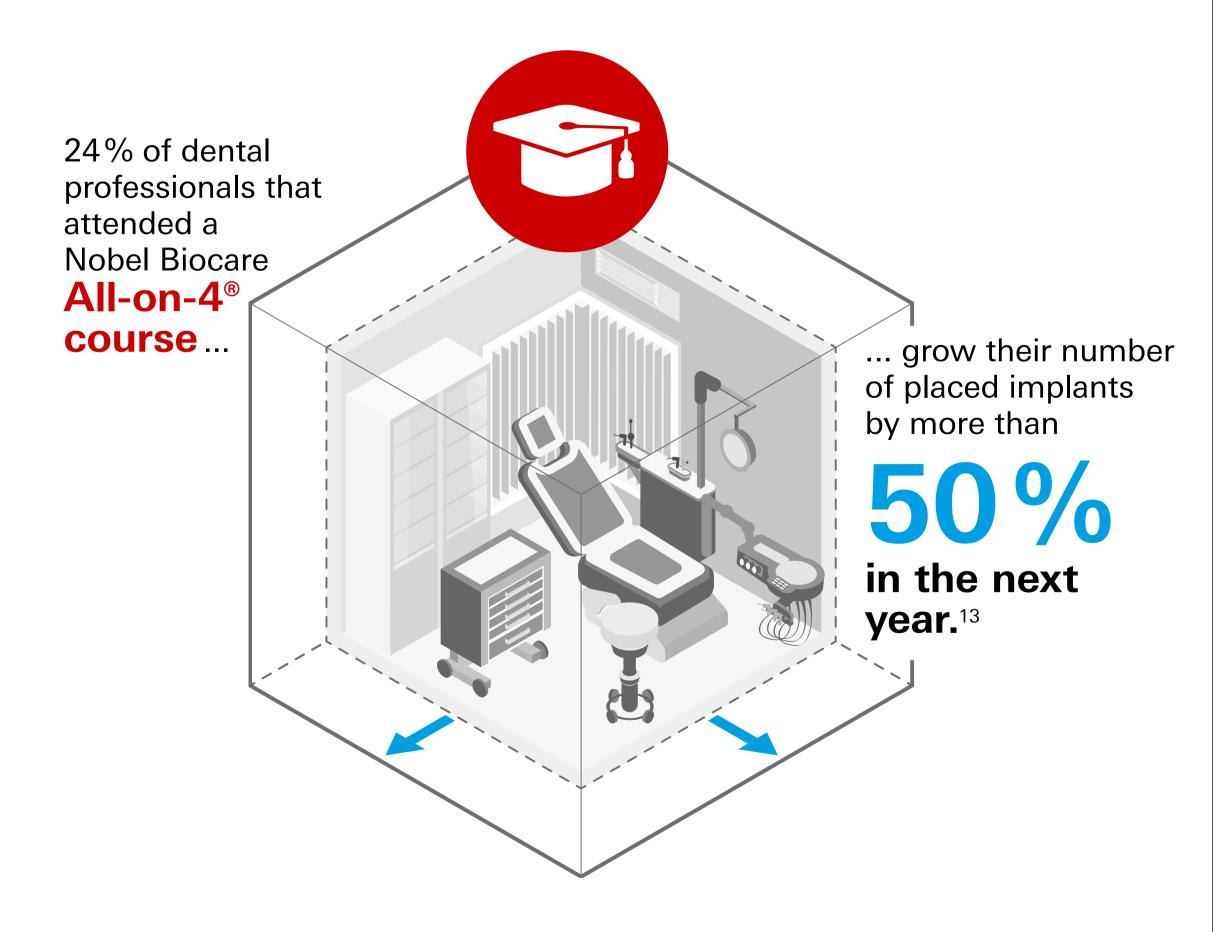
satisfied



88% definitely recommend



The solution that grows your practice



References

- 1 Patient centered management and optimal number of implants in the treatment of edentulism A consensus conference. Eur J Oral Implantol 7 (2014), No. 2 (24.06.2014)
- 2 Patzelt SB, Bahat O, Reynolds MA, Strub JR. The All-on-Four Treatment Concept: A Systematic Review. Clin Implant Dent Relat Res 2014;16(6):836-55
- 3 Malo P, de Araujo Nobre M, Lopes A, Francischone C, Rigolizzo M. "All-on-4" Immediate-Function Concept for Completely Edentulous Maxillae: A Clinical Report on the Medium (3 Years) and Long-Term (5 Years) Outcomes. Clin Implant Dent Relat Res 2012;14 Suppl 1:e139-50
- 4 Malo P, de Araujo Nobre M, Lopes A, Moss SM, Molina GJ. A longitudinal study of the survival of All-on-4 implants in the mandible with up to 10 years of follow-up. J Am Dent Assoc 2011;142(3):310-20
- 5 Francetti L, Romeo D, Corbella S, Taschieri S, Del Fabbro M. Bone Level Changes Around Axial and Tilted Implants in Full-Arch Fixed Immediate Restorations. Interim Results of a Prospective Study. Clin Implant Dent Relat Res 2012;14:646-54
- 6 Agliardi E, Panigatti S, Clericò M, Villa C, Malò P. Immediate rehabilitation of the edentulous jaws with full fixed prostheses supported by four implants: interim results of a single cohort prospective study. Clin Oral Implants Res 2010;21:459-65
- 7 Balshi TJ, Wolfinger GJ, Slauch RW, Balshi SF. A retrospective analysis of 800 Brånemark System implants following the All-on-Four[™] protocol. J Prosthodont 2014;23:83-8
- 8 Weinstein R, Agliardi E, Fabbro MD, Romeo D, Francetti L. Immediate rehabilitation of the extremely atrophic mandible with fixed full-prosthesis supported by four implants. Clin Implant Dent Relat Res 2012;14:434-41 9 Mozzati M, Arata V, Gallesio G, Mussano F, Carossa S. Immediate Postextractive Dental Implant Placement with
- Immediate Loading on Four Implants for Mandibular-Full-Arch Rehabilitation: A Retrospective Analysis. Clin Implant Dent Relat Res 2013;15:332-40 10 Data on file (REP 134625 v03, May 03, 2016 and REP 146920 v00, April 22, 2016)
- 11 Babbush CA, Kanawati A, Kotsakis GA, Hinrichs JE. Patient-Related and Financial Outcomes Analysis of Conventional Full-Arch Rehabilitation Versus the All-on-4 Concept: A Cohort Study. Implant Dent 2014;23(2):218-24
- 12 Al-Quran FA, Al-Ghalayini RF, Al-Zu'bi BN. Single-tooth replacement: factors affecting different prosthetic treatment modalities. BMC Oral Health. 2011 Dec 21;11:34
- 13 Data on file: comparing annual increase in customer net sales (2013-2014)

GMT 47772 GB 1609 © Nobel Biocare Services AG, 2016. All rights reserved. Nobel Biocare, the Nobel Biocare logotype and all other trademarks are, if nothing else is stated or is evident from the context in a certain case, trademarks of Nobel Biocare. Please refer to nobelbiocare.com/trademarks for more information. Product images are not necessarily to scale. Disclaimer: Some products may not be regulatory cleared/released for sale in all markets. Please contact the local Nobel Biocare sales office for current product assortment and availability. For prescription use only. Caution: Federal (United States) law restricts this device to sale by or on the order of a licensed dentist. See Instructions for Use for full prescribing information, including indications, contraindications, warnings and precautions.

