



FOOD & BEVERAGE SOLUTIONS VOLUME III





Food & Beverage Professionals

Food and beverage operations increasingly want products that fit their locale. Forbes' aim is to provide solutions that look right at home, whether home is the Vegas strip, downtown Austin, or a resort in Miami. Every Forbes product is made to order. A multitude of color and finish options make it easy for customers to design something unique.

MULTI-FUNCTIONAL SOLUTIONS The "back of house" in hotels is getting smaller. Multi-functional products from Forbes help hoteliers perform more with less. SUSTAINABILITY

Located in Ontario, California, Forbes operates under the strictest environmental regulations in the world. Forbes helps customers meet their sustainability goals through the use of durable and recyclable materials, environmentally safe coatings and long-lasting products.

TABLE OF CONTENTS

Mobile Bars	04
Combination Sets	07
LED Lit Bars	13
Front Bars	15
The Mystique Bar	27
Back Bars	31
Étagères	37
Companion Carts	39
Rolling Displays	42
Tables & Banquet Furniture	62
Mobile Nesting Tables	63
Induction Tables	75
EcoFlex Tables	77
Linenless Catering Tables	83
Folding Catering Tables	84
Action Stations	85
Mobile Buffet Systems	103
In Room Dining	114
In Room Dining Tables	115
Hot Boxes & Storage Racks	120
Service Carts & Equipment	123
Service Carts	124
Service Stations	133
Mobile Handwashing Stations	136
Beverage Restocking Carts	137
Tray Stands	139

United States Of America

Forbes Industries 1933 East Locust Street Ontario, California 91761 Phone: 800.832.5427 Fax: 909.923.1969 Email: sales@forbesindustries.com Web: www.forbesindustries.com

Asia

Forbes Industries Asia 100 Beach Road #28-05 Shaw Tower, Singapore 189702 Phone: 65.6295.2262 Fax: 65.6295.2022 Email: enquiry@forbes-asia.com.sg Web: www.forbes-asia.com

141	Podiums & Host Stations
142	Podiums
152	Host Stations
156	Dance Floors
159	Florlok
160	Outlok
162	Mobile Partitions
176	Mobile Stages
181	Public Guidance
182	Classic Stanchions
184	Retractable Beltrac Series
186	Signage, Easels, & Flip Charts
191	Forbes Express

Finish Options:

For a complete list of finish options, please visit www.forbesindustries.com/finish-options





© Forbes Industries 2019

Join us on social media for special sneak-peaks and exclusive promotions!

- facebook.com/ForbesIndustries 0) instagram.com/forbesindustries y
 - twitter.com/forbesindustrie
- in linkedin.com/company/forbes-industries
- D youtube.com/user/ForbesIndustries
- P pintrist.com/ForbesIndustries1919








Weather Resistant

• Quick Ship - usually ships in one week or less

TABLE OF CONTENTS | FORBES INDUSTRIES

Mobile Bars & Back Bars

FRONT BAR & BACK BAR COMBINATION SETS | LUXE LED BARS FRONT BARS | THE MYSTIQUE BAR | BACK BARS | ETAGERES | COMPANION CARTS



MOBILE BARS - STANDARD FEATURES

Forbes' Mobile Bars are available in solid wood, wood veneer or HPL finishes. Most are certified by ETL to meet NSF Standard 2 and include a stainless steel work counter, an insulated sink with drain, speed rails and sections for glass racks and storage. These bars are built to be durable and functional, yet attractive with many available accessories.



- 2) Interior is finished in High Pressure Laminate
- 3) Wood veneer and solid wood molding are sanded
- 4) Water-based, low-VOC stain is applied
- 5) Solvent-based sealant is applied
- 6) Final sanding
- 7) Varnish is applied

Casters are mounted to an 11 gauge steel reinforcement plate that spans the width of the base. Plates are drilled and tapped for easy caster replacement.

MOBILE BARS MOBILE BARS & BACK BARS

COMBINATION SETS



Model 4885 (Back Bar)

Avonite countertop (shown with upgraded Recycled Glass) Weather-resistant Tropical Hardwood exterior Stainless steel ice pan Two glass shelves Enclosed brushed stainless steel bottom storage area Concealed casters for mobility Length Width Height

	Longin	withti	ricigin
in:	62	27.5	78
cm:	158	70	199



Model 4869-6 (Front Bar)

Avonite countertop (shown with upgraded Trend stone) Weather-resistant Tropical Hardwood exterior Stainless steel sink with drain Stainless steel internal body Two 18" stainless steel speed rails Concealed casters for mobility Length Width Height in: 72.75 27 48 122 69 cm: 185

*Model 4869-5 - 5' version

See the Tropical Hardwood family of products at: www.forbesindustries.com/tropicalhardwood





Model 5771-6 (Front Bar)

Avonite countertop (shown with upgraded Trend glass) Wood veneer finish Stainless steel sink with drain Two 18" stainless steel speed rails Brushed stainless steel accents Concealed casters for mobility Length Width . Height in: 72 30 47 120 183 77 cm:

*Model 5771-5 - 5' version



Model 5881 (Back Bar)

Avonite countertop (shown with upgraded recycled glass) Wood veneer finish One glass shelf in a wood frame Four LED down lights in top hutch Enclosed storage area Concealed casters for mobility Width Height Length 78 27 in: 72 183 199 cm: 69

SlimFold



Model 5808 (Back Bar)

Avonite countertop (shown with upgraded Trend stone) Wood veneer finish 18" Width for compact storage LED down lights Stainless steel ice pan Two glass shelves with open back Enclosed storage area Concealed casters for mobility Height Length Width in: 60 18 78 153 46 199 cm:



Model 5806-6 (Front Bar)

Avonite countertop (shown with upgraded Trend stone)Wood veneer finishRemovable plastic ice binTwo 18" stainless steel speed railsFolding top, base and sides for compact storageCasters for mobilityLengthWidthHeightin:723146.5cm:18.379119

Find out more at: www.forbesindustries.com/slimfold





Model 4879-6 (Front Bar)

Avonite serving countertop Stainless steel sink with drain Two 18" stainless steel speed rails Framed in solid wood Inset HPL panels Concealed casters for mobility nt ir

	Length	Width	Heigh
in:	74.5	28.5	48
cm:	190	73	122

*Model 4879-5 - 5' version



Model 4883 (Back Bar) Stainless steel countertop and doors HPL finish LED down lights Two glass shelves Stainless steel ice pan with drain Enclosed storage area Enclosed storage area Concealed casters for mobility 23.5 60 78 199 62 158 in: cm:

MOBILE BARS & BACK BARS



<image>

Model 5887 (Back Bar) Avonite countertop Two-tone wood veneer/HPL finish Tempered glass shelves Enclosed storage area Concealed casters for mobility Width . Height Length 76 25 78 in: 64 193 199 cm:



Model 5777-6 (Front Bar)

Avonite countertop Two-tone wood veneer/HPL finish Stainless steel sink with drain *Two 18" stainless steel speed rails* Concealed casters for mobility Length Width . Height in: 76 26 48 193 66 122 cm:

Find out more at: www.forbesindustries.com/zenbar



Model 5868

Avonite countertop Wood veneer finish Solid wood molding Four glass shelves Stainless steel ice pan with drain Concealed casters for mobility Height Length Width in: 48 24 72 122 61 183 cm:



Model 5779-5 (Front Bar)

Avonite countertop Wood veneer finish Stainless steel sink with drain Two 18" stainless steel speed rails Solid wood molding Solid brass foot rail Concealed casters for mobility Length Width . Height 30 in: 66 46 cm: 168 77 117

*Model 5779-6 - 6' version

ALCHEMY BAR

Model 5874 (Back Bar)

Avonite countertop (shown with upgraded recycled glass) Wood veneer/perforated brushed stainless steel finish RGB LED back light system in top hutch Six glass shelves Bottom storage cabinet Concealed casters for mobility Height Length Width in: 70 27 77.5 178 69 197 cm:



Model 5783 (Front Bar)

Avonite countertop (shown with upgraded recycled glass) Shown with optional LED inlay Wood veneer/perforated brushed stainless steel finish Tapered body design Stainless steel sink with drain Two 18" stainless steel speed rails Concealed casters for mobility Length Width Height in: 80.25 33 475

	Longin	WIGCH	ricigitt
in:	80.25	33	47.5
cm:	204	84	121



Model 5860 (Back Bar) Avonite countertop

Avonine e	ouncertop	,		
Wood ve	neer finisl	h		
LED dow	n lights			
Acrylic m	irror back	(
Three glo	ass shelve	s		
Solid wo	Solid wood molding			
Concealed casters for mobility				
	Length	Width	Height	
in:	72	26	76	
cm:	183	67	194	



Model 5769-6 (Front Bar)

Avonite countertop Wood veneer finish Stainless steel sink with drain Two 18" stainless steel speed rails Solid wood molding Concealed casters for mobility Length Width . Height in: 72 27 47 183 69 120 cm:

*Model 5769-5 - 5' version





REMOTE-CONTROLLED LED LIGHTING GIVES YOU VARIABLE COLOR CONTROL AND EFFECTS AT YOUR FINGERTIPS.



WAVE BAR

Model 5873 (Back Bar)

Recycled stone/glass countertop Wood veneer finish LED down lights RGB LED back light system in top hutch Option of acrylic or tiled top hutch Six glass shelves Concealed casters for mobility Length Width Height 70 27.5 78 in: 199 cm: 178 70



Model 5773-6 (Front Bar)

Recycled stone/glass countertop Wood veneer finish Option of acrylic or tiled front panel RGB LED back light front panel Stainless steel working counter Single sink with drain

Two 18" stainless steel speed rails Two open cabinets with glass rack slides Concealed casters for mobility

	Length	Width	Height	
in:	70	33.5	47	
cm:	178	86	120	







Etched Mirror Acrylic Panel Option





SPECTRUM BAR



Model 4863-5-W (Front Bar) \$ RGB LED light system Option of white acrylic or etched mirror panels Powder coated steel frame Heavy duty plastic working counter Two removable speed rails Two plastic ice bins Casters for mobility Width Length Height in: 30 47 60 cm: 153 77 120



Model 4886-W (Back Bar) RGB LED light system Option of white acrylic or etched mirror panels Powder coated steel frame Heavy duty plastic working counter Casters for mobility Width Length Height in: 29 77.25 60 74 cm: 153 197

CONTEMPORARY



THE MARTINI BAR

Model 4872

Avonite countertop HPL finish Stainless steel sink with drain Two 18" stainless steel speed rails Shown with brushed brass accent Full wrap around bumper Concealed casters for mobility Length Width Height in: 83 30 48 cm: 211 77 122

MOBILE BARS MOBILE FRONT BARS



THE HANGOVER BAR

Model 4864 (Front Bar)

Avonite serving countertop with waterfall edgeHPL finishStainless steel sink with drainTwo 18" stainless steel speed railsBrushed stainless steel accentsFull wrap around bumperConcealed casters for mobilityLengthWidthHeightin:753048cm:19177122

CONTEMPORARY







Model 5771-6

Avonite countertop (shown with upgraded Trend stone) Wood veneer finish Stainless steel sink with drain Two 18" stainless steel speed rails Brushed stainless steel accents Concealed casters for mobility Height Length Width in: 72 30 47 120 183 77 cm:

*Model 5771-5 - 5' version

MOBILE BARS MOBILE FRONT BARS





Model 4847-5

HPL countertop HPL finish Stainless steel sink with drain Two 18" stainless steel speed rails PVC edge banding Concealed casters for mobility Height 48.5 Length Width in: 62 26 158 67 124 cm:

*Model 4847-6 - 6' version



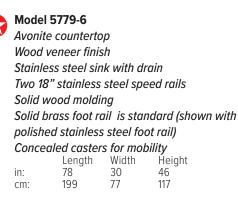
Model 4878-6 Avonite countertop

HPL finish Stainless steel sink with drain Two 18" stainless steel speed rails Concealed casters for mobility Length Width Height in: 72 28 46 cm: 183 72 117

*Model 4878-5 - 5' version

TRADITIONAL







Model 5769-6

Avonite countertop Wood veneer finish Stainless steel sink with drain Two 18" stainless steel speed rails Solid wood molding Concealed casters for mobility Height Length Width in: 72 27 47 120 183 69 cm:

*Model 5769-5 - 5' version

*Model 5779-5 - 5' version

MOBILE BARS MOBILE FRONT BARS



Model 5776-6

Avonite countertop (shown with upgraded Trend glass) Wood veneer finish Stainless steel sink with drain Two 18" stainless steel speed rails Solid wood molding Solid brass foot rail Concealed casters for mobility Width Height Length in: 73 29 48 186 74 122 cm:

*Model 5776-5 - 5' version

Model 5781-6

Avonite countertop Wood veneer finish Stainless steel sink with drain Two 18" stainless steel speed rails Solid wood molding Concealed casters for mobility Height Length Width 25.5 in: 48 73 143 65 122 cm:

*Model 5781-5 - 5' version

DESIGNER



RUSTICA BAR

Model 5785-6

Avonite countertop Barn-door inspired hardwood exterior Stainless steel sink with drain Two 18" stainless steel speed rails Rustic pipe foot rail

Concealed casters for mobility Length Width He Height

in:	79 [°]	32	48 ^ĭ
cm:	201	82	122

*Model 5785-5 - 5' version

ZEN BAR




Model 5777-6

Avonite countertop Two-tone wood veneer/HPL finish Stainless steel sink with drain Two 18" stainless steel speed rails Concealed casters for mobility Height Length Width in: 76 26 48 cm: 193 66 122

Find out more at: www.forbesindustries.com/zenbar

MOBILE BARS MOBILE FRONT BARS



ALCHEMY BAR

Model 5783 (Front Bar)

Avonite countertop (shown with upgraded Trend glass) Shown with optional LED inlay Wood veneer/perforated brushed stainless steel finish Tapered body design Stainless steel sink with drain Two 18" stainless steel speed rails Concealed casters for mobility Length 80.25 Width . Height 47.5 in: 33 cm: 204 84 121

FIJI BAR



Model 4867-6

HPL countertop HPL body with black powder coated decorative slat metal accents Stainless steel sink with drain Two 18" stainless steel speed rails Concealed casters for mobility Height Length Width in: 72 26 48 183 66 122 cm:

*Model 4867-5 - 5' version

MINIMALIST



Model 5789-6

*Model 5789-5 - 5' version

Avonite countertop Wood veneer finish (custom color shown) Stainless steel sink with drain Two 18" stainless steel speed rails Solid wood molding Concealed casters for mobility Length Width He . Height in: 72 26 48 67 122 183 cm:

Model 4879-6 Avonite serving countertop Stainless steel sink with drain Two 18" stainless steel speed rails Framed in solid wood Inset HPL panels Concealed casters for mobility Length Width He Height in: 74.5 28.5 48 122 190 73 cm:

*Model 4879-5 - 5' version

MOBILE BARS MOBILE FRONT BARS





Model 4880-6

Avonite countertop HPL finish Curved body design Stainless steel sink with drain Two 18" stainless steel speed rails Concealed casters for mobility Width . Height Length in: 74.5 28.5 48 190 122 cm: 73

*Model 4880-5 - 5' version

*Model 5790-5 - 5' wood veneer version *Model 5790-6 - 6' wood veneer version



HPL countertop HPL finish Shown with polished stainless steel looking accent strip Stainless steel sink with drain Two 18" stainless steel speed rails Four corner bumpers Concealed casters for mobility Width . Height Length in: 72.5 25 48.Ž5 185 64 123 cm:

*Model 4861-5 - 5' version

MOBILE BARS

SPECIALTY



LIGHTWEIGHT BAR

Model 4865-5 HPL countertop Weather-resistant all stainless steel body **A** HPL accent panels Stainless steel sink with drain Two 18" stainless steel speed rails Two to stand Length 63.5 Height 48 122 in: 27 162 69 cm:

*Model 4865-6 - 6' version



QUICK SHIP BAR

Model 4071-6-GD Black countertop Negotiating in Geneva HPL Stainless steel sink with drain Two 18" stainless steel speed rails Corner bumpers Concealed casters for mobility Length Width He Height Length 71.75 in: 25.75 49.5 66 126 183 cm:

*Model 4071-6-TS - Thunderstorm HPL version



MOBILE BARS MOBILE FRONT BARS

OUTDOOR BAR

Model 4869-6

Avonite countertop (shown with upgraded Trend stone) Weather-resistant Tropical Hardwood exterior Stainless steel sink with drain Stainless steel internal body Two 18" stainless steel speed rails Concealed casters for mobility Length Width Height

in:	72.75	27	48
cm:	185	69	122

*Model 4869-5 - 5' version

See the Tropical Hardwood family of products at: www.forbesindustries.com/tropicalhardwood





SPACE SAVING BAR

Model 5806-6 (Front Bar)

Avonite countertop (shown with upgraded Trend stone) Wood veneer finish Removable plastic ice bin Two 18" stainless steel speed rails Folding top, base and sides for compact storage Casters for mobility

	Length	Width	Height
in:	72	31	46.5
cm:	183	79	119

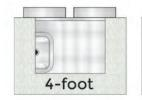
Find out more at: www.forbesindustries.com/slimfold





MYSTIQUEBAR

THREE LENGTHS TO CHOOSE FROM 4, 5, and 6-foot bars are available







TWO PANEL TYPES TO CHOOSE FROM Store up to three sets in one bar!

DOUBLE-SIDED REVERSIBLE HPL PANELS Choose two colors per panel from our selection of over 30 HPL Options!



3D TEXTURED HIGH IMPACT THERMOPLASTIC PANELS Choose from 10 super durable 3D

textured plastic panel options!



TWO COUNTERTOP MATERIALS TO CHOOSE FROM

STANDARD AVONITE COUNTERTOPS Choose from our selection of standard Avonite colors UPGRADED RECYCLED GLASS/STONE COUNTERTOPS Or upgrade to our Eco-friendly Recycled material countertops that are available in several finishes






ADD REMOTE-CONTROLLED RGB LED LIGHTING



The Mystique Mobile Bar from Forbes Industries features removable, replaceable, and interchangeable front and side panels that allow you to completely customize the look to suit your specific needs! The innovative panel-swapping and storage system makes it easy to switch your bar's look and feel in mere minutes, eliminating the need for multiple bars. The Mystique Bar is the ultimate mobile bar. You'll never need to replace it!

INTERCHANGEABLE PANELS ALLOW FOR ENDLESS POSSIBLE COMBINATIONS



NOW WITH QUICK-RELEASE INSERTS TO CHANGE THE LOOK IN MINUTES!





Model 4866-6

Avonite countertop (shown with upgraded Trend) Available with under counter RGB LED lighting Over 40 unique panel options (sold separately) Built-in storage compartment - stores up to 3 complete panel sets All stainless steel body Two 18" stainless steel speed rails Corner bumpers Brushed stainless steel accents Concealed casters for mobility Height Width Length 73.5 28.25 48.75 in: 187 72 124 cm:

*Model 4866-5 - 5' version *Model 4866-4 - 4' version

MYSTIQUEBAR

*Panels sold separately. Call for details.

BACK BARS







0	Wood ve LED dow RGB LED	one/glass neer finisi n lights back ligh f acrylic o	h t system i	n top hutch
	Concealed casters for mobility Length Width Height in: 70 27.5 78 cm: 178 70 199			



Model 5881 Avonite countertop (shown with upgraded recycled glass) Wood veneer finish One glass shelf in a wood frame Four LED down lights in top hutch Enclosed storage area Concealed casters for mobility Length Width Height in: 72 27 78 cm: 183 69 199









MOBILE BARS MOBILE BACK BARS







Model 5870 Avonite countertop (custom color) Wood veneer finish LED down lights Four wood shleves Solid wood molding Concealed casters for mobility Length Width Height in: 72 27.5 78 cm: 183 70 199

Model 4887

Avonite countertop HPL finish Four shelves Stainless steel ice pan with drain Concealed casters for mobility Length Width Height in: 74.5 32 80 cm: 190 82 204





ZEN BACK BAR

Model 5887

Avonite countertop Two-tone wood veneer/HPL finish Tempered glass shelves Enclosed storage area Concealed casters for mobility Height Length Width in: 76 25 78 cm: 193 64 199

Find out more at: www.forbesindustries.com/zenbar

SPACE SAVING BACK BAR

Model 5808

Avonite countertop (shown with upgraded Trend stone) Wood veneer finish 18" Width for compact storage LED down lights Stainless steel ice pan Two glass shelves with open back Enclosed storage area Concealed casters for mobility Width . Height Length in: 60 18 78 153 199 cm: 46

Find out more at: www.forbesindustries.com/slimfold

MOBILE BARS MOBILE BACK BARS





OUTDOOR BACK BAR



Model 4885

Avonite countertop (shown with upgraded Trend glass) Weather-resistant Tropical Hardwood exterior Stainless steel ice pan Two glass shelves Enclosed brushed stainless steel bottom cabinet Concealed casters for mobility Width Height Length in: 62 27.5 78 199 158 70 cm:

See the Tropical Hardwood family of products at: www.forbesindustries.com/tropicalhardwood

ALCHEMY BACK BAR



Avonite countertop (shown with upgraded Trend) Wood veneer/perforated brushed stainless steel finish RGB LED back light system in top hutch Six glass shelves Bottom storage cabinet Concealed casters for mobility Width **H**eight Length in: 70 27 77.5 178 69 197 cm:

ÉTAGÈRES







cm:

Model 6570-EN Black powder coated epoxy steel frame *Eight safety glass shelves* Adjustable shelving Casters for mobility in:

Length	Width	Height
48	14	68.5
122	36	174



Model 6570-SS Brushed stainless steel frame Eight safety glass shelves Adjustable shelving Casters for mobility Length Width in: 48 14 cm: 122 36 Height 68.5 174





Model 6570-PS

Polished stainless steel frameEight safety glass shelvesAdjustable shelvingCasters for mobilityLengthWidthHeightin:481468.5cm:12236174



COMPANION CARTS











Model 4426

Ice restock cart Weather resistant Tropical Hardwood exterior Insulated stainless steel interior and lid Length Width Height in: 26.5 18.25 32 cm: 68 47 82

See the Tropical Hardwood family of products at: www.forbesindustries.com/tropicalhardwood



Model 5746-D

Mobile hand wash station HPL finish (shown in mahogany) Stainless steel countertop Two locking swing doors Single 10" deep sink Liquid soap dispenser ADA compliant long faucet handles NSF51 Certified Available in maple, cherry, mahogany, white or black HPL Length Width Height 25 25 43 in: cm: 64 64 110

*Model 5746 - Single 6" deep sink *Model 5746-2 - Double sink *Model 5746-3 - Triple sink

MOBILE BARS MOBILE BAR ACCESSORIES

ACCESSORIES



Model 6117 Beer dispensing system



Model 6116 In-counter hand wash system



Model 6116-UC Under-counter hand wash system



Model 6118/ 6119 Premix system/Post-mix (bag-in-box) system



Model 6131 Jumbo 2.5 sq. ft. capacity insulated stainless steel sink with drain



Model 6055 Fixed corner bumpers



Model 6054 Full wrap-around bumper



Model 6150 Stainless steel lined interior base





Custom logos



In-counter RGB LED lighting *Not available on all models. Call for pricing and availability.



Under counter RGB LED lighting *Not available on all models. Call for pricing and availability.

Padded Nylon Mobile Bar Covers Model 6285 - 5' padded nylon cover Model 6286 - 6' padded nylon cover **Padded Nylon Back Bar Covers** Model 6295 - 5' padded nylon cover Model 6296 - 6' padded nylon cover


*Not all accessories are available on all models. Call for more information.

*For a complete list of finish options, please visit: www.forbesindustries.com/finish-options



Rolling Displays

BACK BARS | FOOD DISPLAYS | LITERATURE STANDS | ACCENT PIECES



ROLLING DISPLAYS



VERSATILE PRODUCT LINE

Rolling Display Towers are suitable for use as a food display, back bar, literature stand, accent piece, or anything in between.

BUILT-IN MOBILITY

Each Rolling Display Tower is completely mobile and comes equipped with swivel casters and brakes to allow for effortless mobility as well as the ability to lock into place.

VARIETY OF STYLES

Ranging from classic contemporary to modern mid-century, there's sure to be a line of Rolling Display Towers to complement your decor and style. **PRECISE ENGINEERING**

Countless hours were spent meticulously engineering and vigorously testing each rolling display design to ensure that you get the most out of your investment.

QUALITY CRAFTSMANSHIP

We use state of the art equipment alongside traditional handcrafted construction processes to ensure exceptional durability and provide a product that's built to last.

MULTIPLE PRICE POINTS

Choice matters. Each design is offered at multiple price points to ensure you get the tower you like at the price point that satisfies your budgetary needs. **SEVERAL FINISH OPTIONS**

Not only does Forbes emphasize keeping up with market trends, we are now in the business of setting them. With dozens of newly added finish options to choose from, we are confident that we have the perfect combination for you.

*For a complete list of finish options, please visit: www.forbesindustries.com/finish-options

Pictured. Executive Series Euclid Rolling Display with gray tempered glass shelves paired with gray tempered glass EcoFlex Tables

ROLLING DISPLAYS

RUSTICA 🛟

In an age where smart phones and flying drones are commonplace, sometimes it's nice to take a step back to a simpler time. Rustic decor has made a full comeback proving that everything comes full circle. Inspired by the popularity of Forbes' Rustica Nesting Table Series, the four tiered Rustica Rolling Display Tower is the perfect companion to compliment your set. It still boasts our specially sourced vintage style casters and three different shelf style options to suite your needs. Take a step back from the virtual and a step towards the authentic with the Rustica Rolling Display.

Elite - 6546 Executive - 6543 Essentials - 6540 Shelves - Rustic Vintage Wood Shelves - Galvanized Steel Shelves - Knotty Pine Frame - Powder Epoxy Finish Frame - Powder Epoxy Finish Frame - Powder Epoxy Finish *Available in 4', 5', and 6' lengths. *Available in 4', 5', and 6' lengths. *Available in 4' and 5' lengths. Width Height Length Shown in Rustic Vintage Wood Shown in black powder epoxy shelves. Also available in finished pipe frames Galvanized Steel or Knotty Pine Horizontal supports act as gallery rails to keep items from falling off Vintage style 4" casters with polyurethane tread so that they won't damage your floors (two with brakes) Frames are assembled with tee pipe fittings for an authentic look



Pictured: 4' Rustica Rolling Display Elite Series in Rustic Vintage Wood shelves paired with the Rustica Nesting Tables

ROLLING DISPLAYS

EUCLID

As described by Euclid, the father of geometry, an isosceles triangle is one having exactly two equal sides. While in the early part of the design process of this line, we felt that this concept deserved some deeper investigation. The beauty of this simplistic shape is the complexity of possible configurations that are born when combining two or more units. Another advantage to its unconventional shape is its ability to nestle into corners. Personalize your look with several shelf options ranging from clear or smoked gray tempered glass to our plethora of Trend stone/glass options. Give your venue a touch of class with the Euclid Rolling Display Tower.

Elite - 6556

Shelves - Trend Glass/Stone Frame - Brushed Stainless Steel

	Length	Width	Height
in:	36	19.5	78.5
cm:	92	50	200

Executive - 6553 Shelves - Tempered Glass Frame - Brushed Stainless Steel





ured: Executive Series with Gray Tempered Glass she

ROLLING DISPLAYS | FORBES INDUSTINE









Captar Morga

....

Captain

Pictured: Essentials in Metallic Bronze Powder Epoxy and Polar Cap Textured HPL paired with the Mystique Bar

🛟 THE QUAD

The simple and well-balanced design of The Quad Rolling Display Tower is the epitome of the maxim, "less is more." Its minimalistic design, paired with numerous finish options, is ready to seamlessly accent any decor. The illusion of floating shelves helps to create the feeling of added space while making everything displayed on it more accessible. Whether you intend to use it as a food display, back bar, or anything in between, the four long shelves provide ample space for you to customize arrangements for any event.



3" chrome plated casters (two with brakes)

Pictured: Executive Series in Ice Fishin HPL shleves

ROLLING DISPLAYS

FOSS

Based on the popularity of the Foss Nesting Tables, Forbes was inspired to create a companion Rolling Display Tower to complement the set. Complete with the same stylish waterfall edges and robust 1.5" steel tube frame, the Foss Rolling Display Tower features adjustable shelving which allows you to customize the shelf heights based on your needs. The compact footprint and vertical display area combine to make the Foss a great solution for smaller areas. Add the finishing touches to your decor with the Foss Rolling Display Tower.

Elite - 6516

Shelves - Wood Veneer Frame - Brushed Stainless Steel

Executive - 6513 Shelves - High Pressure Laminate Frame - Brushed Stainless Steel

Essentials - 6510 Shelves - High Pressure Laminate Frame - Powder Epoxy Finish



Comes equipped with all swivel 3" chrome plated casters (two with brakes)

Pictured: Executive Series in Lunar Legno HPL paired with the Foss Nesting Tables





ROLLING DISPLAYS

ARCHER

Mid-Century style gets a modern twist with the timeless Archer Rolling Display Tower. It's easy to become enamored with the sleek curved frame contrasted by the dramatic illusion of floating glass shelves. Tempered glass shelves suspended by high strength stainless steel tension cables provide a fresh look that is dramatically different than anything on the market today. Our Elite model adds the "icing on the cake" with your choice of a brass or stainless steel finished perforated metal backer for a little added style. This truly unique piece epitomizes contemporary luxury and demands attention.

Elite - 6526

Length

Backer - Brass or Stainless Steel Shelves - Tempered Glass Frame - Brushed Stainless Steel *Available in 3' and 4' lengths.

Width

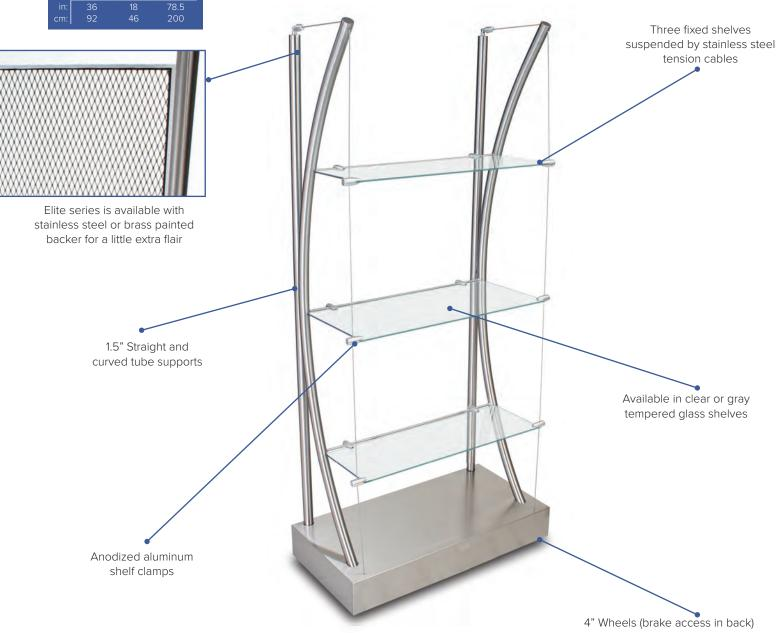
Height

Executive - 6523

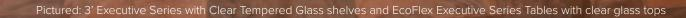
Shelves - Tempered Glass Frame - Brushed Stainless Steel *Available in 3' and 4' lengths.

Essentials - 6520

Shelves - Tempered Glass Frame - Powder Epoxy Finish *Available in 3' and 4' lengths.



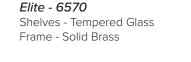
Pictured: 3' Executive Series with Clear Tempered Glass shelves



ROLLING DISPLAYS

THE CLASSIC 🛟

Classic rock, Classic cars, Classic Etageres. Classics are the originators of themes, genres, or styles and are generally recognized for serving as standards of excellence. They are not born as "classics" per se; they usually have a unique, timeless, or lasting quality about them that earns them that title. This Etagere has been one of our customer's favorites since its introduction back in '67. It could be described with adjectives like "simple," "clean," and "timeless." But we think the one that describes it perfectly is "Classic".



Executive - 6570-SS/PS Shelves - Tempered Glass Frame - Brushed/Polished Stainless Steel **Essentials - 6570-EPOXY** Shelves - Tempered Glass Frame - Powder Epoxy Finish



Pictured: Essentials in Black Powder Epoxy finish and Clear Tempered Glass shelves



ROLLING DISPLAYS | FORBES INDUSTRIES 58

MANHATTAN 🛟

With a mobile shelving design like no other, the Manhattan Rolling Display functions as impressively as it looks. The slat wall design echoes the architectural beauty of the high-rises that paint the Manhattan skyline. Combine this with the versatility and strength of reinforced aluminum inserts for adjustable shelving and you get the Manhattan Rolling Display. This truly unique piece, complemented by its cunning functionality, evokes an urban appeal that is reminiscent of the city that never sleeps.







Tables & Banquet Furniture

MOBILE NESTING TABLES | ECOFLEX LINENLESS TABLES LINENLESS CATERING TABLES | FOLDING CATERING TABLES



VERSATILE CONFIGURATIONS - Designed to be arranged in a variety of functional, aesthetically pleasing configurations
BUILT-IN MOBILITY - Four swivel casters, including two with brakes, allow easy movement and ability to lock in place
SPACE SAVING - Beautifully designed for easy storage and a compact footprint, no need to move them to the "back of the house"
MULTIPLE HEIGHTS - Tiered height structure provides a dimensional presentation not available with standard serving tables
RECESSED TOPS - Countertops are inset from leg frames to protect corners from being damaged during moves
VARIETY OF STYLES - Ranging from sophisticated elegance to modern rustic, there's sure to be a line to fit your decor
OUALITY CRAFTSMANSHIP - Vigorous engineering and unmatched durability provide a product that's built to last, increasing ROI
MULTIPLE PRICE FOINTS - Multiple price points to meet your budgetary needs

*For a complete list of finish options, please visit: www.forbesindustries.com/finish-options

M O B I L E NESTINGTABLES

Pictured: Executive Series in Pyrenees Marble HPL tops

TABLES & BANQUET FURNITURE MOBILE NESTING TABLES

CLAREMONT THREE 😪

Bring fashion and function to your venue with the Claremont Nesting Tables by Forbes Industries. The Claremont Series is inspired by the diverse scene of sunny Southern California and is designed to fit virtually any decor. It is available as a set of either three or four tables depending on your operational needs. Claremont Tables are built with the strength of 2" square tube leg frames and complemented by your choice of a wide selection of beautiful surface options that range from premium high pressure laminates to our stylish Acacia wood countertops.

7408 - Elite

Tops - Acacia wood Frames - Brushed Stainless Steel

	Length	Width	Height
Large Table	72"	30"	40.25"
cm:			
Medium Table			
cm:			
Small Table			
cm:			83

7405 - Executive

Tops - High Pressure Laminate Frames - Brushed Stainless Steel **7402 - Essentials** Tops - High Pressure Laminate Frames - Powder Epoxy Finish

The Claremont Three Series features maximum serving area for large events



Sleek 2" square tube leg frames

TABLES & BANQUET FURNITURE MOBILE NESTING TABLES

CLAR

7407 - Elite

Tops - Acacia wood

Frames - Brushed Stainless Steel

Acacia Weathered

Acacia Natural

7404 - Executive Tops - High Pressure Laminate Frames - Brushed Stainless Steel Acacia Driftwood

7401 - Essentials Tops - High Pressure Laminate Frames - Powder Epoxy Finish

	Length	Width	Height
End Tables			
cm:			
Large Table			
cm:			
Medium Table			
cm:			

The Claremont Four Series features two companion tables for a distinctive flair



All swivel casters (two with brakes) on each table

TABLES & BANQUET FURNITURE MOBILE NESTING TABLES

FOSS SERIES

With its minimalistic design and unique nesting companion tables, the Foss Series is sure to be the focal point of the room. The Foss Series was inspired by Northern European design and was named after the Norwegian word for waterfall. It boasts a contemporary look with clean lines and stylistic waterfall countertop edges that are sure to add a sleek and refreshing statement to your decor.

7417 - Elite

Tops - Wood Veneer Frames - Brushed Stainless Steel

	Length	Width	Height
Large Table			
cm:			
Small Tables			
cm:			

7414 - Executive Tops - High Pressure Laminate Frames - Brushed Stainless Steel **7411 - Essentials** Tops - High Pressure Laminate Frames - Powder Epoxy Finish





Pictured: Executive Series finished in Lunar Legno HPL

TABLES & BANQUET FURNITURE MOBILE NESTING TABLES

RUSTICA SERIES 🔂

Embrace rustic charm and warmth accompanied by modern craftsmanship with the Rustica Series. These tables are offered with your choice of three country-inspired countertop options paired with black pipe leg frames, and our specially sourced vintage style casters. These unique casters feature a worn look with intentional imperfections and a special polyurethane tread so that they won't damage your floors. If these tables could talk, we're sure they'd have some stories to tell.

7447 - Elite

Tops - Rustic Vintage Wood Frames - Black Pipe **7444 - Executive** Tops - Galvanized Steel Frames - Black Pipe **7441 - Essentials** Tops - Knotty Pine Frames - Black Pipe

cm: Medium Table cm: Small Table cm:	183 64" 163 56" 143		91 32.75" 84 29.75" 76					
		F		a a		6	*	
	S	5						
			G		-		4	
								11

Pictured: Executive Series in Galvanized Steel tops



Vintage style casters with polyurethane tread so that they won't damage your floors

Pictured: Elite Series in Rustic Vintage Wood tops





TABLES & BANQUET FURNITURE MOBILE NESTING TABLES

FIJI SERIES 🛟

Embrace the free spirit of the tropical islands and coastal living with the Fiji Series. The leg frames on these tables drive the natural look and feel of the tropics with a stylistic slat design formed from reinforced steel to provide the strength and durability you've come to expect from Forbes. Finish your tables off with our vast selection of countertop options to personalize your look and create a one-of-a-kind set of furniture that will enhance your decor for years to come.

7438 - Elite

Tops - Acacia wood Frames - Black Powder Epoxy Steel

7435 - Executive Tops - Wood Veneer

Tops - Wood Veneer Frames - Black Powder Epoxy Steel

7431 - Essentials Tops - High Pressure Laminate Frames - Black Powder Epoxy Steel

	Length	Width	Height
Large Table	72"	30"	36"
Medium Table			
Small Table			



TABLES & BANQUET FURNITURE

_ MOBILE NESTING TABLES

Ihree different Acacia finishes to choose from (only available on "Elite" Claremont and "Elite" Fiji Series Nesting Tables)

Acacia Weathered

Acacia Natural

Acacia Driftwood

The Fiji Series tops are available in a wide range of HPL and Wood Veneer options or our ever popular Acacia wood options

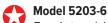


All swivel 3" black casters

TABLES & BANQUET FURNITURE

INDUCTION TABLES

Standard induction unit sizes are 5' and 6'. 8' Models are available, call for more information.



Solid w Wood v Enclose Tapered	tone/glass ood moldi. eneer finis ed cabinet d leg supp wheels	ng sh	
	Length	Width	Height
in:	72	30	36
cm:	183	77	92



Model 5202-6 3-Sided cabinet Model 5201-6 Fixed shelf Model 5200-6 Open cabinet

Standard induction unit sizes are 5' and 6'. 8' Models are available, call for more information.



Model 5206-5 Trend stone/glass top Solid wood molding Wood veneer finish Open cabinet Straight leg supports Fixed corner bumpers 5" Gray wheels Shown with optional induction units Length Width Height in: 60 30 36 153 77 92 cm:

INDUCTION STYLES

All induction units are factory fit and sold separately. Please specify when ordering.



HOLDING INDUCTION UNIT (CONCEALED-MOUNT)

- Holding/warming induction units are mounted under the counter allowing you to use the furniture for more than just an induction buffet.
- SmartScan® technology: voltage, pan size and type recognition
- 650W heating power
- 20 hold temperature settings: 90°F to 440°F
- Large LED power/temp display
- Displays in °F or °C
- Simple knob-set thermostat control
- Touch sensitive control box with stainless steel frame
- Power ON/OFF touch pad with indicator light
- Over or under voltage protection
- FCC/CETL/ETL Sanitation to NSF-4



(TOP-MOUNT)

- SmartScan® technology: voltage, pan size and type recognition
- 5mm thick tempered glass cook-top
- Choice of power or temperature mode
- Temperature mode: 90-440°F (in 20° increments, except: 170-180/260-270/350-360°F)
- Large LED power/temp display
- Displays in °F or °C
- Simple knob-set thermostat control
- Touch sensitive control box with stainless steel frame
- · Power ON/OFF touch pad with indicator light
- Over or under voltage protection
- CETL/ETL Sanitation to NSF-4/FCC (SR-183R only)

Induction Type	Model	Voltage	Phase	Hertz	Watts	Amps	Plug	Receptacle
Hold Only	SR-107MR	10-120 AC	1	60	650	15	NEMA 5-15P	NEMA 5-15R
Cooking	SR-183R	110-120AC	1	60	1800	15	NEMA 5-15P	NEMA 5-15R
Cooking	SR-652R	208-240 AC	1	50	2700	16.29	NEMA 6-20P	NEMA 6-20R

INDUCTION POSITION OPTIONS

Standard induction unit sizes are 5' and 6'. Standard warming and cooking configuration options are listed below. 8' Models and custom configurations are available. Call for more information.

5 FOOT UNITS



1 COOKING



2 HOLDING OR 2 COOKING



2 HOLDING OR 2 COOKING





3 HOLDING

SNEEZEGUARDS

Available in polished brass, polished or brushed stainless steel, painted steel, and wood. Custom sneezeguard designs available. Call for more information.



ANGLED FRONT MOUNT SNEEZEGUARD COMBINATION SHELF AND ANGLED FRONT MOUNT SNEEZEGUARD



OPERATOR-SERVE PARTITION Z-GUARD®



COMBO-SERVE Z-GUARD®

TABLES & BANQUET FURNITURE | FORBES INDUSTRIES 76

Values in chart

6 FOOT UNITS



The EcoFlex Linenless Tables are available in a variety of different sizes to suit your catering and banquet needs. Our EcoFlex line is available at three price points to ensure there is a set available that will satisfy your budgetary needs. Customize your collection by choosing from various tabletop sizes, shapes, heights and finishes. Choose your table's look with a choice of side or corner mount leg designs finished in either brushed stainless steel or one of our powder epoxy finish options. Tops are available in a variety of surface options ranging from our eco-friendly Trend glass/stone options, weather resistant Tropical Hardwood, double-sided High Pressure Laminate, or our clear or gray tempered glass options. The unique design of our EcoFlex tables allows for fast and easy set-up, making them perfect for banquets or any occasion. After use, simply remove the tops, fold the leg frames and load them on the transport/ storage carts. No tools required.




TABLES & BANQUET FURNITURE ECOFLEX LINENLESS TABLES



EXECUTIVE (BRUSHED STAINLESS - SS) OR ELITE (BRUSHED STAINLESS - SS / ANTIQUE BRASS - NB)					
TABLETOP SIZE/SHAPE	SIDE MOUNT	CORNER MOUNT			
24" x 24" (Square)	7021	7023			
24" (Round)	7025				
30" x 30" (Square)	7027	7031			
30" (Round)	7033				
36" x 36" (Square)	7035	7037			
30" x 60" (Rectangle)	7039				
36" x 72" (Rectangle)	7043				
ESSENTIALS (BLACK - EN / METALLIC BRONZE - MB)					
TABLETOP SIZE/SHAPE	SIDE MOUNT	CORNER MOUNT			
24" x 24" (Square)	7022	7024			
24" (Round)	7026				
30" x 30" (Square)	7028	7032			
30" (Round)	7034				
36" x 36" (Square)	7036	7038			
30" x 60" (Rectangle)	7040				
36" x 72" (Rectangle)	7044				



THREE TABLETOP SHAPES TO CHOOSE FROM



30"L x 30"W 36"L x 36"W 36"L x 72"W





TWO FRAME MOUNT OPTIONS

Corner Mount (Not available on 60" & 72" tables)

TRANSPORT/STORAGE CART



30" Diameter

Our transport/storage cart is a key factor when it comes to a fast set-up/break down and compact storage. The tabletops and frames lean neatly against the frame of the cart and are secured by heavy duty poly straps. They are available in two standard sizes. Call for more information. Model 7050 (76"L)




Side Mount

TABLES & BANQUET FURNITURE | FORBES INDUSTRIES

TABLES & BANQUET FURNITURE ECOFLEX LINENLESS TABLES

ELITE







*For a complete list of finish options, please visit: www.forbesindustries.com/finish-options

TABLES & BANQUET FURNITURE

LINENLESS CATERING TABLES



Model 7013-6

Nestable design Modern privacy panel with arch design Stainless steel laminate accents Stainless steel tube construction 3" Black wheels Length Width Height

	Longen		. rongine
in:	75.75	30	36
cm:	193	77	92

*Model 7013-5 for 5' version *Model 7013-8 for 8' version



Model 7010-MH

Distressed knotty pine with red mahogany stain Folding legs for compact storage Locking pins to secure legs when in open position Solid wood construction Durable PVC edge banding on edges 4" Black twin wheels

	Length	Width	Height
in:	84	30	33.5
cm:	214	77	85

*Model 7010-KP for natural version with a clear coat



Model 7008-GD

Finished in "Negotiating In Geneva" HPL Black T-molding to protect the edges Black powder epoxy steel legs 4" swivel casters

	Length	Width	Height
in:	84	29.75	32.5
cm:	214	76	83
	0.		

*Model 7008-TS - Thunderstorm HPL

Ships in one week or less!

TABLES & BANQUET FURNITURE FOLDING CATERING TABLES

FOLDING CATERING TABLES



6 foot model with two tiers (back justified)						
Folded	dims: 17"	W x 65.5'	̈́Η			
	Length	Width	Height			
in:	73	28.5	42.5			

108

cm: 186 73

*Model 4948 for 8' version



Model 4943 8 foot model with single level Folded dims: 17" W x 64"H

Length	Width	Height
97	28.5	30.5
247	73	78
	97	97 28.5

*Model 4941 for 6' version



Model 4945

6 foot model with two tiers (centered) Folded dims: 17" W x 65.5"H Length Width Height

	Length	Width	Heigh
in:	73	28.5	42.5
cm:	186	73	108



Action Stations

APPETIZERS | ENTREES | CARVING STATIONS | SALADS | SUSHI STATIONS OMELET STATIONS | DRINK STATIONS | DESSERT BAR AND MORE...



One of the latest trends in weddings, company parties, and beyond are Action Stations. Gone are the days of simply serving guests in a formal setting. Now, venues in the know are putting much more emphasis on the term "Guest Experience." Forbes has been paying attention. The term Action Station means just that, preparing food in a unique presentation that provides a show and creates a more personal dining experience for the guest. We are proud to present the most sophisticated line of Action Stations on the market. Are you ready to take your events to the next level?


Smart Countertop Options

Knowing that Actions Station countertops will sustain a decent amount of abuse, the Forbes Product Development Team put a lot of emphasis on selecting the right countertop substrate options for the job. Through vigorous testing processes, we were able to source three amazing countertop options. Each of the three substrates were specifically chosen due to their extreme resistance to scratches and scuffs, thus ensuring your Action Stations stick around for a while.


Elite - Recycled Glass



Executive - Avonite (Repairable Satin Finish)



Essentials - Scratch Resistant HD HPL



Features • Advantages • Benefits

Our Elite line features an environmentally friendly, extremely durable, low maintenance countertop option. Its non-porous surface is scratch, heat, and stain resistant making it the ideal choice for long-term cost savings on maintenance while providing the upscale look you demand.

Features • Advantages • Benefits

Our Executive line features any of our standard Avonite selections in a satin finish. The beauty to having the satin finish is that scratches and scuffs and can be easily repaired. Countertops can be transformed back to new with minimal time and effort. This ensures your investment has a long life and provides a maximum ROI.

Features • Advantages • Benefits

Our Essentials line features specially sourced HD Laminate countertops. They have been proven to outperform competing laminates with similar finishes on wear, scratch, and scuff resistance. Testing revealed that they have up to 5X more resistance to scuffs & scratches and up to 3X more resistance to daily wear.





Multiple Price Points

Each design is offered at multiple price points to ensure you get the Action Station you desire at a price point that fits your budgetary requirements.

Space Saving and Mobility

Our Action Stations are beautifully designed pieces of furniture that are intended to be stored in plain sight. When ready for use, simply roll them to the party and you're ready to go.

Fewer Parts to Lose

Our competitors try to sell swappable cooking units that are integrated into the countertops. This is a great concept until one gets lost or misplaced rendering the entire station unusable. Our research has shown that most properties already have all of the cooking units they need. Why buy more?

Cable Management

Is your current cable management system Duct Tape? Each Action Station comes equipped with a customizable cable management system so that you can stop wasting money on ugly tape jobs.

Built to Last

Vigorous engineering and unmatched durability provide a product that's built to last, increasing your ROI. *Accessories are available. Please call for more details.

*For a complete list of finish options, please visit us on the web at: www.forbesindustries.com

FIJI

- Fold-up privacy panel offers an open or enclosed look depending on your needs
- Full perimeter recessed countertop to prevent corner damage
- Concealed casters for mobility

	Length	Width	Height
in:	72.5	30	36
cm:	185	77	92



Elite - F30-5137 Top - Recycled Glass Finish - Wood Veneer Frame - Black Powder Epoxy *Available in 6' and 8' lengths.

Executive - F30-5134 Top - Avonite (Satin) Finish - High Pressure Laminate Frame - Black Powder Epoxy *Available in 6' and 8' lengths. **Essentials - F30-5131** Top - Scratch Resistant HD HPL Finish - High Pressure Laminate Frame - Black Powder Epoxy *Available in 6' and 8' lengths.



CLAREMONT 🛠

- Full perimeter recessed countertop to prevent corner damage
- Robust 2" tube frame with open design
- Concealed casters for mobility

	Length	Width	Height
in:	72.5	30	36
cm:	185	77	92



Elite - F30-5107 Top - Recycled Glass Bottom Shelf - Scratch Resistant HD HPL Frame - Brushed stainless steel tube *Available in 6' and 8' lengths.

Executive - F30-5104

Top - Avonite (Satin) Bottom Shelf - Scratch Resistant HD HPL Frame - Brushed stainless steel tube *Available in 6' and 8' lengths.

Essentials - F30-5101

Top - Scratch Resistant HD HPL Bottom Shelf - Scratch Resistant HD HPL Frame - Powder epoxy painted steel tube *Available in 6' and 8' lengths.



KATANA 🛠

- Brushed stainless steel full perimeter edge protection to keep countertops and base from being damaged
- Center shelf for additional storage
- Concealed casters offer discrete mobility

	Length	Width	Height
in:	72.5	30	36
cm:	185	77	92



Elite - F30-5157 Top - Recycled Glass Finish - Wood Veneer Shelves - Scratch Resistant HD HPL Frame - Brushed stainless steel *Available in 6' and 8' lengths.

Executive - F30-5154

Top - Avonite (Satin) Finish - High Pressure Laminate Shelves - Scratch Resistant HD HPL Frame - Brushed stainless steel *Available in 6' and 8' lengths.

Essentials - F30-5151

Top - Scratch Resistant HD HPL Finish - High Pressure Laminate Shelves - Scratch Resistant HD HPL Frame - Brushed stainless steel *Available in 6' and 8' lengths.



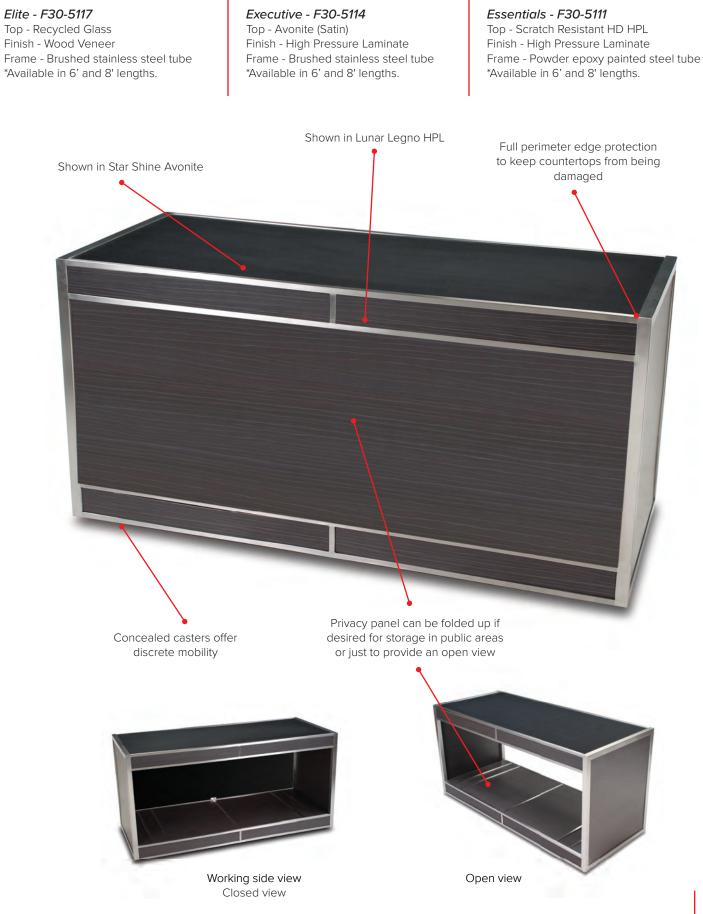
Center shelf for additional storage

FOSS

- Full perimeter edge protection to keep countertops from being damaged
- Privacy panel can be folded up if desired for storage in public areas or just to provide an open view
- Concealed casters offer discrete mobility

	Length	Width	Height
in:	72.5	30	36
cm:	185	77	92





SANTA FE 😒

- Rustic open X-frame design
- Full perimeter recessed countertop to prevent corner damage
- Exposed vintage style 4" casters with polyurethane tread so that they won't damage your floors

	Length	Width	Height
in:	72.5	30	36
cm:	185	77	92



Elite - F30-5127 Top - Recycled Glass Bottom Shelf - Scratch Resistant HD HPL Frame - Brushed stainless steel tube *Available in 6' and 8' lengths.

Executive - F30-5124

Top - Avonite (Satin) Bottom Shelf - Scratch Resistant HD HPL Frame - Powder epoxy painted steel tube *Available in 6' and 8' lengths.

Essentials - F30-5121

Top - Scratch Resistant HD HPL Bottom Shelf - Scratch Resistant HD HPL Frame - Powder epoxy painted steel tube *Available in 6' and 8' lengths.



RUSTICA 🛠

- Black powder epoxy steel tube full perimeter edge protection to keep countertops from being damaged
- Rustic metal mesh accent panels create partially exposed shelving
- Open top shelf storage area with enclosed bottom storage area
- Two pull-out utility drawers on working side

Length	Width	Height
72.5	30	36
185	77	92
	72.5	72.5 30





TROPICAL HARDWOOD 🛠 🗳

- Weather resistant Tropical Hardwood exterior and all stainless steel body make it great for outdoor use
- Brushed stainless steel tube full perimeter edge protection to keep countertops from being damaged
- Enclosed cabinet with center shelf for additional storage

	Length	Width	Height
in:	72.5	30	36
cm:	185	77	92



Elite - F30-5167 Top - Recycled Glass Exterior - Tropical Hardwood Frame - All stainless steel frame *Available in 6' and 8' lengths.

Executive - F30-5164

Top - Avonite (Satin) Exterior - Tropical Hardwood Frame - All stainless steel frame *Available in 6' and 8' lengths.

Essentials - F30-5161

Top - Scratch Resistant HD HPL Exterior - Tropical Hardwood Frame - All stainless steel frame *Available in 6' and 8' lengths.



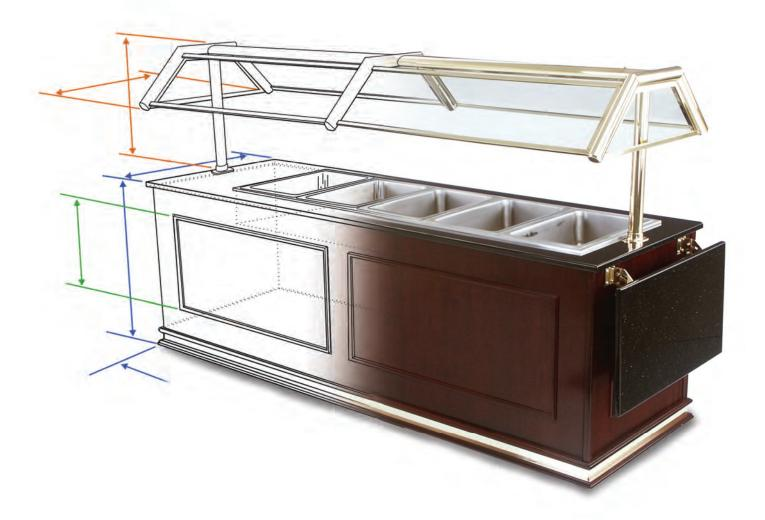
Mobile Buffet Systems

BUILD YOUR IDEAL BUFFET SYSTEM



BUFFET SPECIALISTS

Forbes is the leader in the industry when it comes to producing buffet systems. We offer an extensive collection of buffet equipment and accessories with nearly limitless options to choose from. Forbes' innovative approach to design allows you to build your ideal buffet with both form and function in mind. Every buffet system that we build is one-ofa-kind and designed to order. Our buffet equipment and accessories are available in a wide variety of sizes, shapes, and finishes to best suit your style and needs.



MOBILE BUFFET SYSTEMS



Custom Buffet Station A *B-Style body style Z-Guard sneezeguard Two 4-QT soup wells Two trend glass carving stations with heat lamps Custom shelving built into the serving side of buffets*

Custom Buffet Station B Custom B-Style body style Double-sided stainless steel sneezeguard Trend stone countertop Two full length Trend Stone drop shelves Six-pan hot food well Concealed access doors

MOBILE BUFFET SYSTEMS

Custom Buffet Station C

Custom B-Style body style Trend stone top Weather resistant Tropical Hardwood exterior Polished brass sneezeguards Ice pan with drain Access panels for storage

See the Tropical Hardwood family of products at: www.forbesindustries.com/tropicalhardwood

Custom Buffet Station D *B-Style body style Trend glass top Trend glass countertop and drop-leaf Five-pan hot food well with sneezeguard lights Custom front mount sneezeguard Holding cabinet*

MOBILE BUFFET SYSTEMS

Ō

Custom Buffet Station E D-Style body style Polished brass sneezeguard with glass pass-over shelf Upgraded granite countertop Condiment holder with ten 1/9 pans Custom overhead polished brass arch Four heated brass lamps Four induction ranges

D

11

Custom Buffet Station F Custom B-Style body style Trend glass countertop Finished in custom laminate Unit designed in three pieces with connectability feature Stainless steel angled front- mount sneezeguard Curved body design Three induction ranges Two hot food wells Ten condiment holders





Custom Cooking Demo Station H Custom Trend glass countertop Folding wall partitions Shelving units Brushed stainless steel accents Four induction cooking units Custom logo plates on front

Custom Buffet Station I *Custom B-Style body style with no molding Trend stone countertop Front mount sneezeguard with pass-over shelf Three cooking induction units 10-pan condiment holder One cold well*

Custom Buffet Station J D-Style body style Avonite countertop Double-sided polished brass sneezeguard Polished brass tray slides Avonite drop leaf Two soup wells Ice pan



Custom Buffet Station K C-Style body style Trend stone countertop Internal storage with shelves Concealed casters for mobility



Custom Buffet Station L D-Style body style Trend stone top Double-sided polished brass sneezeguard Four-pan hot food well Polished brass tray slides

BODY STYLES







Style B




Style C



Style D

SNEEZEGUARDS



Painted

Polished Brass

Brushed Stainless Steel



Polished Stainless Steel

*For a complete list of finish options, please visit: www.forbesindustries.com/finish-options

*Not all accessories are available on all models. Please call for details.

ACCESSORIES



Hot Wells



Induction Units



Cold Wells



Sneezeguard Lights



LED Lighting Strip



Frost Tops



Refrigerators

Butane Stoves



Drop Leaves



Ice Pans

Tray Slides



Drop Shelves



Carving Units



Sliding Doors



Soup Wells

Concealed Doors



Lowerators



Custom Logos



Warming Drawers



Condiment Holders

Leading Manufacturer of Hospitality Products


There is more to Forbes Industries than top-tier Food & Beverage products. Be sure to check out our full line of Hospitality products at: www.forbesindustries.com or email: sales@forbesindustries.com to request a copy of our Hospitality catalog.





In-Room Dining

IN-ROOM DINING TABLES I HOT BOXES & STORAGE RACKS I IN-ROOM DINING CARTS



IN-ROOM DINING TABLES

Forbes offers a wide selection of attractive and functional in-room dining tables, carts, and equipment to make your day-to-day operations run smoothly and efficiently.



IN-ROOM DINING IN-ROOM DINING TABLES

Unique pivot design with only one moving part is easy and safe to use

Ultra lock design retains drop leaves in a horizontal position to reduce spillage





Features



Heavy-duty furniture grade plywood top with laminate on both sides for easy cleaning and PVC edge banding for added protection



All welded stainless steel construction



Vinyl dipped hot box rails to reduce noise during transport and for ease of nestability



Two wheel brakes are standard on all Forbes in-room dining tables



Soft ride gray wheel option is available, please call for pricing



ULTRA SERIES





*Model 4959 for Bi-fold drop leaves

Model 4961

Ultra Series Bi-Fold drop leaves PVC edge banding Brushed stainless steel frame Vinyl dipped fixed hot box rails Four swivel wheels (two with brakes) Length Width Height 35.5 39 29.5 in: cm: 91 100 75

*Model 4962 for Tri-fold drop leaves

DECO SERIES

For improved nestability footprint

Also available with Drop Shelf Option on Ultra and Deco Series. Specify WDS at time of ordering: (ex: ####-WDS)









ht

*Model 4970 for Tri-fold drop leaves

S M

Model 4972

Deco Series Tri-Fold drop leaves PVC edge banding Textured black powder epoxy painted steel frame Vinyl dipped fixed hot box rails Four swivel wheels (two with brakes) Length Width Height in: 35 39.5 29.5 91 101 75 cm:

*Model 4971 for Bi-fold drop leaves

IN-ROOM DINING IN-ROOM DINING TABLES _____

TABLETOP OPTIONS







FRAME FINISH OPTIONS

Ultra









Textured black powder epoxy painted steel frame

HOT BOX RAIL OPTIONS

FLIP HANDLE

Standard



Standard hot box rails

With Drop Shelf (WDS)



To order drop shelf, specify WDS at time of ordering: (ex: ####-WDS)

For improved nestability footprint

Model 6266 Flips up for optimum



IN-ROOM DINING

HOT BOXES & STORAGE RACKS


HOT BOXES & STORAGE RACKS

Features Advantages Benefits

Transport your hot food with Forbes hot boxes. Our high-quality, stainless steel hot boxes are insulated and are available in both solid fuel and electric versions. Please call for more information.



Durable Stainless Steel exterior and lightweight aluminum interior and shelves for efficient heat distribution



Non-mechanical latch with single hand operation



Extra thick insulation in a double-wall construction to retain interior heat and reduce exterior heat



Forbes in-room dining carts are functional, durable, and attractive. These in-room dining cart designs are available in many finishes and can be custom made to fit your needs. Please call for more information.



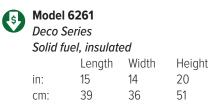
Model 6272 Ultra Series Electric, insulated					
in [.]	Length 15	Width 14	Height 20		
cm:	39	14 36	51		

*Model 6271 - Solid fuel, insulated

Model 6268

Mobile hot box with retractable
handleElectric, insulatedLengthWidthin:151520cm:393951

*Model 6269 - Solid fuel, insulated



*Model 6262 - Electric, insulated



In room dining cart



Model 6273

H.D. Steel tubular frame, zinc plated Holds 6 hot boxes

	Length	Width	Height
in:	20	40	64
cm:	51	102	163

Model 4965

Laminate finish Three sided cabinet Four shelves (two adjustable) Section for hot box with stainless steel skid rails

	Length	Width	Height
in:	31	21	45
cm:	79	54	115

*Shown with custom finish

Service Carts & Equipment

SERVICE CARTS I SERVICE STATIONS I BEVERAGE RESTOCKING CARTS MOBILE HANDWASHING STATIONS I TRAY STANDS



Service carts must be functional, durable, and attractive. Forbes' collection of food and beverage service carts offer all of these characteristics and more with over 100 different design and utility options. Our extensive variety of carts are available in solid wood, wood veneer, high pressure laminate and steel. Custom designs are also available.





Model 5515

Trend stone/glass shelves Square brushed stainless steel support posts 4-Sided stainless steel gallery rails on top and bottom shelves Stainless steel handle Four corner bumpers Four swivel casters (two with brakes) Length Width Height in: 42 23 32 107 82 59 cm:

SERVICE CARTS





Model 5833

Avonite top and tier Veneer finish One drawer Decorative solid wood posts and roped posts Gallery rails Length Width Height

	Length	wiath	Heigh
in:	40	20	47
cm:	102	51	120



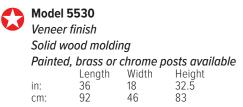
Model 4832

Avonite top with T-molding Stainless steel gallery rails and handles Two removable stainless steel bains marie Two Avonite glass racks Length Width Height in: 36 19 40 cm: 92 49 102



Model !	5520
---------	------

Avonite top Veneer finish One drawer and pull-out shelf Solid wood molding Decorative solid wood posts Length Width Height in: 43.5 21 32 cm: 111 54 82



SERVICE CARTS







Model 4541

Laminate shelves Drop leaf (48"L with leaf up) Polished brass support posts Length Width Height in: 39 18 31 cm: 99 46 79

*Model 4542 - Brushed SS support posts version

Model 5539

Avonite inlaid top and drop-leaf (46"L with leaf up) Veneer finish Solid wood molding

	Length	Width	Height
in:	37.5	18	32.Š
cm:	96	46	83

*Model 5538 - Inset Avonite only (no drop-leaf) *Model 5534 - Wood top only *Model 5535 - Wood top and drop leaf



Model 5524

Veneer finish Two drop-leaves (49"L with leaves up) Solid wood retaining lip on all shelves 1.25" wood posts with brass ends Length Width Height in: 35 17 31.5 cm: 89 44 81



Veneer finish Two drop-leaves (52"L with leaves up) Solid wood posts Length Width Height in: 38 16 30.5 cm: 97 41 78

*Model 5528 - With one drop-leaf *Model 5527 - Without drop-leaves

SERVICE CARTS



Model 4031-GD

Three shelves finished in "Negotiating In Geneva" HPL Black T-molding to protect the edges Brushed stainless steel support posts 4" swivel casters with chrome plated side plates Length Width Height 31 80 in: 36 18 cm: 92 46

*Model 4031-TS - Thunderstorm HPL version

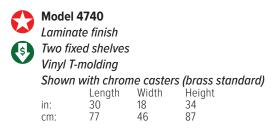


Model 5557

Avonite top Solid wood raised beveled panels Two fixed shelves Height 33.5 86 Width Length 19 49 in: 34 87 cm:

*Shown with 6004 handle (not included on base model) *Model 5562 - Avonite top and drop-leaf







Model 4790Laminate finishTwo drop-leaves (72"L with leaves up)Two adjustable shelvesLengthWidthHeightin:4923.538cm:1256097

SERVICE CARTS





Model 4757

Laminate finish Brass accents Four enclosed sections Trash compartment Vinyl T-molding Length Width Height in: 38 23 41 cm: 97 58 104



Model 5759Avonite topVeneer finishTwo sliding doorsFixed center shelfSolid wood moldingsLengthWidthHeightin:49.527cm:12669102



Model 5	566		
Avonite	top		
Veneer f	inish		
Solid wo	od moldii	ng	
Two dra	wers		
Fixed ce	nter shelf		
	Length	Width	Height
in:	38	21	31.5
cm:	97	54	81

	Model	5565
--	-------	------

Avonite	e top and a	lrop-leaf	(50"L with	leaf up)
Veneel	r finish			
Fixed o	enter sheli	f		
	Length	Width	Height	in:
41.5	22	32	cm:	106
56	82			

*Shown with 6005-SS handle and corner bumpers (not included on base model)

SERVICE STATIONS

SERVICE STATIONS



Model 5980

Veneer finish					
Top hutch with shelf					
Solid wood molding					
	Length	Width			
in:	30	22			
cm:	77	56			

Height 62 158



Model 5635Avonite topVeneer finishDrop-leaf (46.5"L with leaf up)Removable butane stoveLengthWidthHeightin:36.518.75cm:934891



•	~ 4	~ 1	60	87
IVI	ou	ei i	33	0/

Avonite	top			
Laminat	Laminate finish			
Swing d	oors			
Four dra	iwers			
Floor levelers				
	Length	Width	Height	
in:	79	18	34	
cm:	201	46	87	

Model 5986

Shown with upgraded Trend top (Avonite top is standard) Veneer finish (Shown in HPL) Three drawers Two adjustable shelves Length Width Height in: 73 24 37 186 61 94 cm:

SERVICE CARTS & EQUIPMENT ACCESSORIES _____

ACCESSORIES



Model 6223 Laminate pull-out shelf Model 6228 - Wood veneer version



Model 6241 Laminate drawer Model 6249 - Wood veneer version



Model 6245 Laminate drawer with dividers Model 6247 - Wood veneer version



Model 6240 Veneer drop leaf

Model 6239- Laminate version



Model 6022 Stainless steel single two-sided



Model 6034 Stainless steel single three-sided



Model 6035 Stainless steel single four-sided



Model 6002 Painted stub handle



Model 6004 Reeded brass handle





Model 6005-PS



Model 6007 Roped brass handle



Model 6007-PS Roped chrome plated handle



Model 6002-SS Stainless steel stub handle



Model 6004-PS Reeded chrome plated handle



Polished stainless steel handle

Handles



*Not all accessories are available on all cart models. Call for more information.

*For a complete list of finish options, please visit: www.forbesindustries.com/finish-options

_MOBILE HANDWASHING STATIONS

MOBILE HAND WASHING STATION

Self-contained portable hand washing stations are the perfect solution for any mobile kitchen or bar. Consisting of fresh and gray water tanks; stainless steel top, basin, strainer, and 6 inch gooseneck faucet; and on-demand hot water operating system. These hand wash stations include everything you need to keep your operation on the move.



Model 5746-D Mobile hand washing station Laminate finish Stainless steel top Single 10" deep sink Two locking swing doors Liquid soap dispenser ADA compliant long faucet handles NSF Standard 169 certified Available in maple, cherry, mahogany, white or black laminate Width Height Length in: 25 25 43 cm: 64 64 110

*Model 5746 - Single 6" deep sink *Model 5746-2 - Double sink *Model 5746-3 - Triple sink



Cherry

Mahogany

Black

SERVICE CARTS & EQUIPMENT | FORBES INDUSTRIES

BEVERAGE RESTOCKING CARTS _____

BEVERAGE RESTOCKING CARTS

Forbes catalog of beverage restocking carts offers a variety of attractive and functional styles sure to compliment any decor. Most beverage restocking carts include drawer dividers in two different sizes and drawer mats. Custom orders are available upon request.





Model 4403

Laminate finish on steel cabinet Side cabinet with four shelves All locking doors Four adjustable drawers Full wrap-around bumper Length Width Height

	Length	width	Height
in:	47.5	21	46.5
cm:	120	53	118



Model 4410 Brushed stainless steel top Powder epoxy painted finish Locking doors Three shelves Full wrap-around bumper Length Width Height in: 39 22 47 100 56 120 cm:

A factory fitted electric motor with rechargeable battery can operate in forward and reverse at variable speeds. For carts with 8" wheels only.





Model 4419 Power Mobility Unit

*Model 4419 Power Mobility Unit shown on Model 4402 Beverage Restock Cart

TRAY STANDS

Forbes Tray Stands are unmatched in quality and durability. Choose from an array of colors and finishes to match your decor. Custom orders available upon request.



\$ Model 6 Painted s	850 steel fram	e	
Powder epoxy finish - see next page			
		Width	Height
in:	15	19.5	35.5
cm:	39	50	91

Model 6	861		
Solid oak frame			
Extra tall			
Available finishes on next page			
	Depth	Width	Height
in:	16	18	36
cm:	41	46	92

Model 6860Solid oak frameStandard heightAvailable finishes on next pageDepthWidthHeightin:16cm:414681

TRAY STANDS



Steel Tray Stand Construction

- Heavy gauge steel tube
- Steel rivets and nylon spacers are used at pivot points
- Metal clips are glued and crimped on strap ends
- Available in four finishes



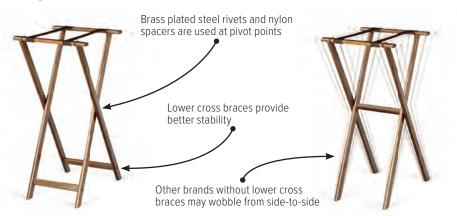
Oak Tray Stand Construction

This design reduces fraying of strap ends, secures straps to rack more effectively and hides the hardware.




 All oak stands are equipped with two horizontal cross braces near the bottom of the legs

- Brass plated steel rivets and nylon spacers are used at the pivot points
- Strap ends are folded over and pneumatically attached with 1/2" long heavy-duty construction staples
- All Forbes oak tray stands go through a six step high quality, furniture-grade finishing process



Podiums & Host Stations

WOOD PODIUMS I LAMINATE PODIUMS I ACRYLIC PODIUMS I HOST & VALET STATIONS



Forbes Podiums and Host Stations are artfully hand-crafted using high quality hardwoods and finished in beautiful wood veneers or laminates. Most models are equipped with two 4" wheels for ease of maneuverability and two open compartments in back. Several models can be modified to accommodate an LCD screen or other optional accessories such as sound systems, clock/timers, electric height lifts and customized logos to name only a few. Custom designs and finishes are available. Call for more information.



Model 5908

Wood Veneer finish with brushed stainlesssteel looking recessed front accent panelOne center shelfTwo wheels for tilt-and-roll maneuverabilityDepthWidthHeightin:23.525.5cm:6065119

PEDESTAL





Model 5890

Wood v	eneer fini	sh		
Stainless steel colored accents				
Two wheels for tilt-and-roll maneuverability				
	Depth	Width	Height	
in:	20.5	29	47	

In:	20.5	29	4/
cm:	52	74	120



Model 5891

Solid wood top section Modern curved cabinet section Stainless steel looking accents Two wheels for tilt-and-roll maneuverability Depth Width Height in: 21.5 22.5 47 cm: 55 58 120

*Shown with custom logo plate (not included on base model - call for pricing)

PODIUMS & HOST STATIONS PODIUMS





Model 5912

Solid wood and veneer finish Shown with stainless steel accents (brass is standard) Two wheels for tilt-and-roll maneuverability

	Depth	Width	Height
in:	21.5	22.5	47
cm:	55	58	120

*Shown with custom logo plate (not included on base model - call for pricing)

Model 5899

Wood veneer finishTextured black laminate accentsTwo wheels for tilt-and-roll maneuverabilityDepthWidthHeightin:2225.548.25cm:5665123

Shown with custom logo plate not included on base model - call for pricing.

MODERN



Model 4900

Laminate	e finish			
Curved c	abinet			
Two whe	els for til	t-and-roll		
maneuverability				
	Depth	Width	Height	
in:	24	32	47.5	
cm:	61	82	121	

Model 4011-GD

Finished in "Negotiating in Geneva" HPL Black T-molding to protect the edges Interior and base finished in black Iaminate Depth Width Height in: 23.25 25.5 46.75

in:	23.25	25.5	46.75
cm:	59	65	119

*Model 4011-TS for Thunderstorm HPL version

Model 4	895		
Laminate	e finish		
Two whe	els for til	t-and-roll	
maneuve	erability		
	Depth	Width	Height
in:	23.25	25.5	46.75
cm:	59	65	119
	Laminate Two whe maneuve in:	maneuverability Depth in: 23.25	Laminate finish Two wheels for tilt-and-roll maneuverability Depth Width in: 23.25 25.5

*Model 5920 - Wood veneer version







Model 4898

Laminate finish Brass colored trim Two-piece style (top separates for tabletop use) Two wheels for tilt-and-roll maneuverability Depth Width Height

	Deptil	WIGUI	ricigii
in:	23.5	25.5	47
cm:	60	65	120

*Brass accents also available in stainless steel - call for details.

Model 5901

Wood veneer finish Unique faceted design Two wheels for tilt-and-roll maneuverability Depth Width Height in: 24.5 27.5 47 cm: 63 70 120

*Shown with custom logo plate (not included on base model - call for pricing)

TRADITIONAL





Model 5918

Wood veneer finish Solid wood molding Brass colored trim Two-piece style (top separates for tabletop use) Two wheels for tilt-and-roll maneuverability Depth Width Height in: 23.5 26 47

III. Z.	J.J 20	47
cm: 60	67	120

*Brass accents also available in stainless steel - call for details.



Model 5913

Wood veneer finishSolid wood moldingTwo wheels for tilt-and-roll maneuverabilityDepthWidthHeightin:23.526.547

	20.0	20.5	17	
cm:	60	68	120	

 $^{*}\mbox{Shown}$ with custom logo plate (not included on base model - call for pricing)

PODIUMS & HOST STATIONS PODIUMS





Model 5914

Wood veneer finish Solid wood molding Two wheels for tilt-and-roll maneuverability Depth Width Height in: 25.25 25.75 48 cm: 65 66 122

Model 5930

Compact design Wood veneer finish Avonite working surface Solid wood molding Locking drawer Locking bottom compartment Adjustable furniture levelers Depth Width Height 20 20 44.5 in: 51 51 114 cm:

SPECIALTY







Model 5906

Clad in satin brown mahogany stained hardwood Black laminate base One center shelf Two wheels for tilt-and-roll maneuverability Depth Width Height in: 26 26.5 48 cm: 67 68 122



Model 5941 Clad in Tropical Hardwood Stainless steel cabinet Avonite top and riser Two stainless steel locking drawers Two stainless steel locking doors Four swivel casters

	Depth	Width	Height
in:	26	34.5	48.5
cm:	67	88	124

See the Tropical Hardwood family of products at www.forbesindustries.com/tropicalhardwood

PODIUMS & HOST STATIONS PODIUMS

ACRYLIC







Model 5005

1/2" thick clear acrylic podium					
Square sided design					
	Depth	Width	Height		
in:	24	23.5	46.75		
cm:	61	68	119		

Model 5006

1/2" thick clear acrylic podium Open cylinder design			
	Depth	Width	Height
in:	30	23.5	46.75
cm:	77	68	119

HOST STATIONS







Model 5926

Wood veneer finish Avonite top and working surface Solid wood molding Two locking drawers Two large storage areas with two locking doors Adjustable furniture levelers Depth Width Height in: 28 51 46

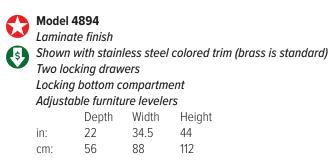
in:	28	51	46
cm:	72	130	117

Model 5936

Wood veneer finish Avonite top and working surface Solid wood molding Two locking drawers Locking bottom compartment Adjustable furniture levelers Depth Width Height 26 41.5 47 in: cm: 67 106 120

PODIUMS & HOST STATIONS HOST STATIONS





*Model 5924 - Wood veneer version with Avonite work surface *Brass accents also available - call for details

Model 5937

Wood veneer finish Three cubbies above working surface Locking cash drawer Open section in middle Locking bottom compartment with two shelves Four 5" wheels (two with brakes) Depth Width Height 50 32 36 in: cm: 82 92 127

PODIUMS & HOST STATIONS ACCESSORIES

OPTIONAL ACCESSORIES



Model 6060-19 Flexible microphone holder



Model 8042 Power strip



Model 8001 Drop leaf



Model 6064 Dual intensity light





Model 6065 Gooseneck little light

Model 6066 *Gooseneck microphone with shock mount*



Model 6075 Digital clock & timer



Model 6072 Series Wireless microphones

Pa He cor

Padded Nylon Cover *Heavy-duty padded nylon covers with Velcro flaps*

CUSTOM ACCESSORIES



Sound System Sound system with 6064 light and 6066 microphone (6071 - wireless)



Auto Height Control *Auto height control adjusts up to 10" with the push of a button*

Pull out Drawer Laminate or wood veneer drawer (locking option is available but not included)



Pull Out Shelf Laminate or wood veneer pull-out shelf

Keyboard Drawer *Pull-out keyboard drawer*

PODIUMS & HOST STATIONS ACCESSORIES



Engraved with Black Painted Background Shown on brushed chrome



Engraved with Black Painted Background *Shown on polished chrome*



Silk Screen Available on: polished brass, polished chrome or brushed chrome



Water Jet Cut Shown in brass



Water Jet Cut Shown in chrome



HEAVY-DUTY PADDED NYLON COVERS WITH VELCRO FLAPS ARE AVAILABLE FOR ALL UNITS. CALL FOR MORE INFORMATION.

CUSTOM LOGOS ARE AVAILABLE, PLEASE CALL FOR MORE INFORMATION.





Engraved with Black Painted Background *Shown on polished brass*



Laser Etched Available on: clear acrylic

*For a complete list of finish options, please visit: www.forbesindustries.com/finish-options

Weather Resistant Tropical Hardwood Family 🍄

Our tropical hardwood is well known for its durability and resistance to the elements and insects. Forbes Industries offers an entire line of these weather resistant indoor/outdoor products finished in beautiful and durable Tropical Hardwood to meet all of your outdoor event needs! Custom models are also available; contact us today for more information.





Action Station

Buffet station


Host station

EcoFlex tables

Ice restock cart

Portable Dance Floors

OUTLOK | FLORLOK



Features	out lok®	flor lok®
INDOOR	\checkmark	\checkmark
OUTDOOR	\checkmark	
BRICK WORK DESIGN	\checkmark	\checkmark
FRAME SUBSTRATE	ABS Plastic	Aluminum/Plywood
SURFACE	Vinyl/Acrylic	Hardwood
AVAILABLE FINISHES	Auckland Oak/Bracken/ Ebony Oak/ Distressed Oak/Vintage Pine/	Light Oak Parquet/ Smoked Oak Parquet/ Jatoba Parquet
TRIM (Natural Aluminum is standard. All other finishes are subject to upcharge.)	Natural Aluminum/ Black or Gold Anodized	Natural Aluminum/ Gold Anodized
TRIM SIZE	4"W	5"W
FULL PANEL SIZE	34" x 34"	34" x 34"
HALF PANEL SIZE	34" x 17"	34" x 17"
TRANSPORT CART AVAILABLE	Holds 15' x 15' Cart: 44" x 26" x 50" - 163lbs	Holds 15' x 15' Cart: 44" x 26" x 50" - 163lbs
MIN-MAX SIZE	6' x 6' - 48' x 48'	6' x 6' - 48' x 48'
NO TOOLS REQUIRED	\checkmark	\checkmark
WHEELCHAIR ACCESSIBLE	\checkmark	\checkmark
WIPE CLEAN SURFACE	\checkmark	\checkmark
3 YEAR WARRANTY	\checkmark	\checkmark
RIBBED BATTENS ON REAR OF PANELS		\checkmark
LACQUERED PLYWOOD BASE		\checkmark
WATERPROOF	\checkmark	
PRESSURE WASH TOLERANT	\checkmark	
ENVIRONMENTALLY FRIENDLY/RECYCLABLE	\checkmark	


Built with durability and beauty in mind, Forbes' Portable Dance Floors stand up to heavy use while maintaining their original strength and luster. Our interlocking dance floor panels are available in a variety of sizes, finishes, and substrates depending on your needs. These portable dance floors are ideal for hotels, restaurants, clubs, caterers, convention centers, event organizers, venues, trade shows and weddings.

Learn more at: www.forbesindustries.com/dancefloors

FEATURES - BENEFITS

- Two unique styles are available to fit your needs Outlok, Florlok
- No screws or tools required quick and easy set up and tear down
- Innovative brickwork design offers strength and ensures that panel edges are fully secured
- Both styles are configured of both full and half panel sizes making them lightweight and easy to handle
- Most floors can be set up in approximately 10 minutes and removed in about 8 minutes
- Low-profile and sloped edging wheelchair accessible
- Wipe-clean surface very low maintenance and easy to clean
- Durable dance floor long lasting for better return on investment (ROI)
- 3-Year warranty on manufacturing, labor and materials
- Specially engineered powder-coated transport/storage carts are available making setup and tear-down a breeze
- Each cart is specifically manufactured to fit through standard single width doorways

Innovative Brickwork Design



PORTABLE DANCE FLOORS



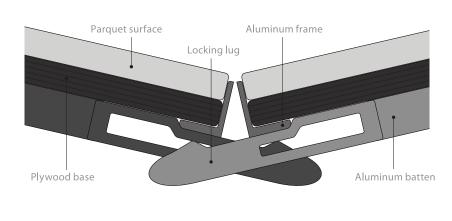
INDOOR USE

- Panels are manufactured with aluminum frames, ribbed battens and 7mm basket wood parquet
- Three different finishes top coated in a clear UV lacquer for extra protection
- No stain on the finish same color throughout each piece of wood
- Comprised of two panel sizes, 34" x 34" (full panel) and 34" x 17" (half panel)
- Two trim color options to tie it all together
- Transport/storage carts are available for quick and effortless transport and storage
- Each cart holds a 15' x 15' complete dance floor (Cart: 44" x 26" x 50" 163lbs)



FINISH OPTIONS









TRIM OPTIONS - 5" AVAILABLE

Natural Aluminum is standard. All other finishes are subject to upcharge.





PORTABLE DANCE FLOORS



OUTDOOR AND INDOOR USE

- Panels are manufactured using ABS plastic which offers strength and rigidity
- It is available with your choice of six different Karndean® commercial grade vinyl options
- Comprised of two panel sizes, 34" x 34" (full panel) and 34" x 17" (half panel)
- Structured rear panel aids grip on carpets
- ABS plastic panel and inlay 100% waterproof and recyclable
- Three trim options to tie it all together
- Transport/storage carts are available for quick and effortless transport and storage
- Each cart holds a 15' x 15' complete dance floor (Cart: 44" x 26" x 50" 163lbs)



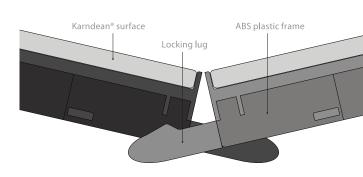
FINISH OPTIONS

Aluminum



Anodized

Gold Anodized



Out lok[®] Dance Floor Size Range 6' x 6' - 48' x 48'








Mobile Partitions

DIVIDE A ROOM I GUIDE A CROWD I CONCEAL "BACK OF THE HOUSE"





M O B I L E PARTITIONS



WHY MOBILE PARTITIONS?

Whether you are looking to divide a room, guide a crowd to the bar, or enhance the guest experience by shielding their view of the "back of the house," the new line of MOBILE PARTITIONS from Forbes Industries has the solution for you. Our Mobile Partitions provide an upscale, yet discrete look to keep your highly valued guest's attention off of the unsightly yet necessary day-to-day operations that keep your property running. Each unit either comes equipped with casters or has a specially designed transport/storage cart available to provide ease of mobility and cut down on worker's comp claims from heavy lifting. Forbes is proud to offer five unique styles at three different price points each to ensure you get the Mobile Partition you want that satisfies your property's budgetary needs. What will you use your partitions for?

*For a complete list of finish options, please visit: www.forbesindustries.com/finish-options

TREBLE 🛟

SPECIAL FEATURES:

- Compact footprint of 47" x 31.5" when folded for properties with limited storage
- Double-sided laminate or veneer panels allow for two different looks in one unit
- 180° Constant-torque hinges keep panels in place once deployed

	Length	Width	Height
in:	121	31.5	78
cm:	308	80	



ELITE - 7886 🌖

Base: Black laminate with full wrap-around bumper Frame: Brushed stainless steel tube Panels: Double-sided wood veneer panels (pick two)



SS-SBC

EXECUTIVE - 7883 👂

Base: Black laminate with full wrap-around bumper Frame: Brushed stainless steel tube Panels: Double-sided High Pressure Laminate panels (pick two)



SS-HM



ESSENTIALS - 7880 👂

Base: Black laminate with full wrap-around bumper Frame: Powder epoxy painted steel tube Panels: Double-sided High Pressure Laminate panels (pick two)

EN-LPC

ASPEN 🔂

SPECIAL FEATURES:

- Available in both 4' and 6' lengths (6' shown)
- Nestable base design is great for properties with limited storage
- Comes standard with corner bumpers for extra protection

	Length	Width	Height
in:	73.75	29.75	78
cm:			



ELITE -7876

Base: Powder epoxy painted base caps with corner bumpers Frame: Powder epoxy painted steel tube Panel: Horizontal woven pattern with stained hardwood slats



EN-SBC

EXECUTIVE - 7873

Base: Powder epoxy painted base caps with corner bumpers Frame: Powder epoxy painted steel tube Panel: Chevron pattern with stained hardwood slats



EN-SMP

ESSENTIALS - 7870

Base: Powder epoxy painted base caps with corner bumpers Frame: Powder epoxy painted steel tube Panel: Double-sided High Pressure Laminate panels (pick two)



COVE

SPECIAL FEATURES:

- Curved panel design offers a unique S-pattern when multiple units are combined
- Puzzle-shaped base reduces visual gaps when multiple units are combined
- Comes standard with a full wrap-around bumper for extra protection

	Length	Width	Height
in:	47.75	26.75	78
cm:	122		



ELITE - 7866 🌖

Base: Black laminate with full wrap-around bumper Frame: Brushed stainless steel tube Panel: Double-sided wood veneer (pick one)



SS-SRM

SS-LUS

EXECUTIVE - 7863 👂

Base: Black laminate with full wrap-around bumper Frame: Brushed stainless steel tube Panel: Double-sided High Pressure Laminate (pick one)





NB-CK

ESSENTIALS - 7860 👂

Base: Black laminate with full wrap-around bumper Frame: Powder epoxy painted steel tube Panel: Double-sided High Pressure Laminate (pick one)

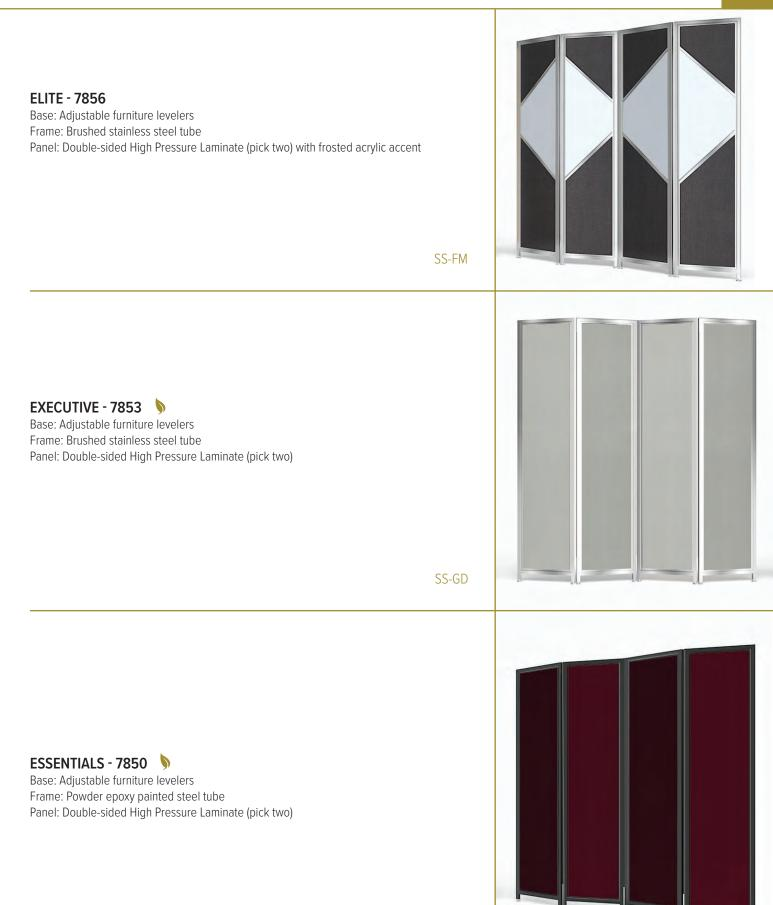
LOFT 🛟

SPECIAL FEATURES:

- Compact footprint of 4.5" x 18" when folded for properties with limited storage
- Double-sided laminate panels allow for two different looks in one unit
- Transport carts are available for easy mobility

	Length	Width	Height
in:	72.5		
cm:			





EN-RB

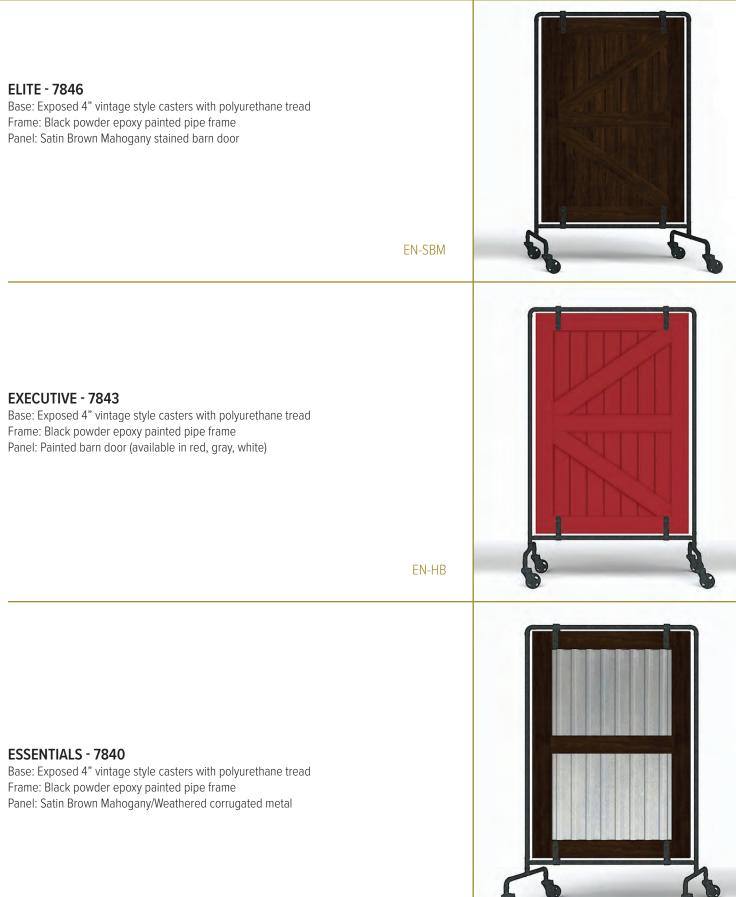
RUSTICA

SPECIAL FEATURES:

- Modern rustic design makes it a great accent piece for any venue or event
- Nestable base design is great for properties with limited storage
- Vintage style casters with polyurethane tread prevent floor damage

	Length	Width	Height
in:	48	24	78
cm:	122		






EN-SBM



Mobile Stages

MOBILE STAGES | RAMPS | STAIRS | GUARD RAILS | SKIRTING



MOBILE STAGES





Over-center locking mechanism keeps legs locked into place during transport.

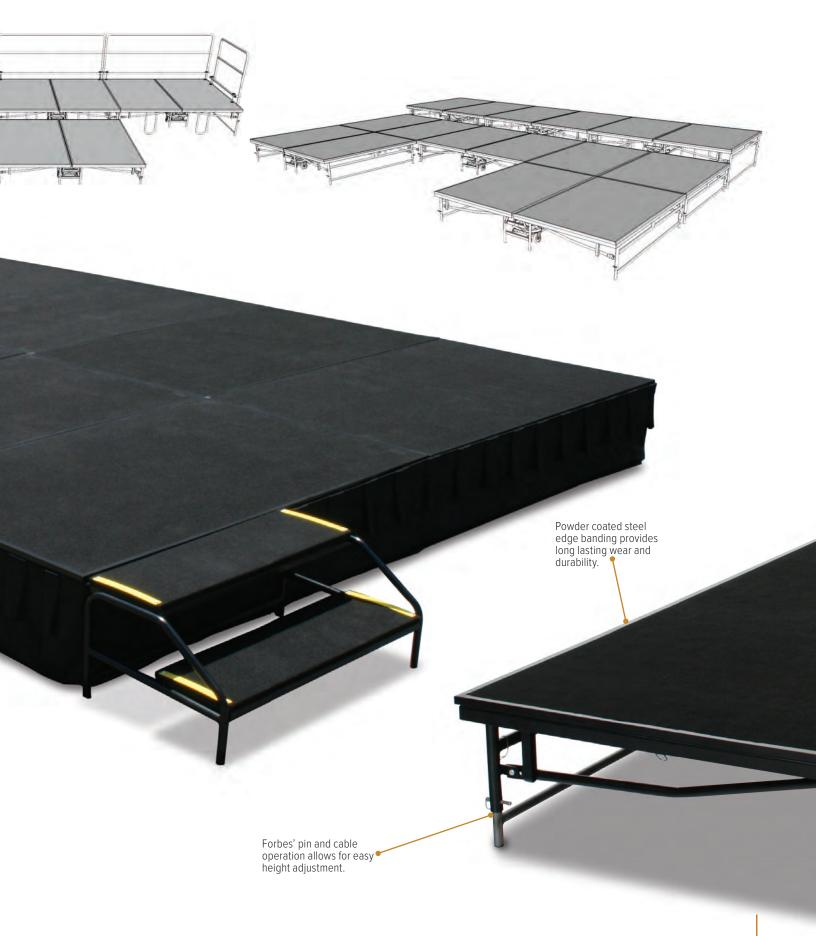


Forbes'
 Dual-Height
 Mobile Staging System
 offers all of the advantages
 of a mobile folding stage, plus the
 added simplicity and speed of built-in height
 adjustability.

• Our light-weight yet durable stages are designed to be set-up and taken down by only two people resulting in considerable savings in time and labor costs.

• Available in two sizes (6'x8' and 4'x8'), our stages are ideal for head table risers, performance stages, fashion

Each section of a Forbes Mobile Stage rolls freely on its own four casters. No heavy sections to lift and carry, no storage caddies necessary. runways, speaker's platforms and theater-in-the-round performances. • All necessary accessories are also available: step units, ADA ramps, guard rails, chair/table stops and stage skirting. See page 87 for accessory options.



MOBILE STAGES

STAGES

Nodel 4140

4'x8' dual height stage 16"-24" heights Carpeted folding deck Steel frame Reinforced steel under chassis and leas Finished in black powder epoxy ir

	Length	Width	Height
in:	96	48	16
cm:	244	122	41

Model 4141

4'x8' dual height stage 24"-32" heights Carpeted folding deck Steel frame Reinforced steel under chassis and legs Finished in black powder epoxy Length Width Height

	Length	WIGHT	ricigin
in:	96	48	24
cm:	244	122	61

ADA ALUMINUM RAMP KITS

Model 4196-A

ADA Stage Ramp, 36"W x 24'L Ramp can be quickly separated into one 16' and one 8' section (*Additional parts required, call for information) Aluminum Handrails Vertical support stands Two approach plates

Our ADA Aluminum Ramp Kit is an essential element of the complete staging system. Allowing anyone to use the stage and complying with the ADA, our Stage Ramp kit is available for any Forbes stage. Our ADA Ramp Kit is portable and can be easily used for events as needed. If the ramp is not needed at one event, it can be easily

Special features include

stored until the next one.

- ADA compliant ramp system
- Rolls up easily for transport and storage
- Made from lightweight aircraft aluminum that supports up to 1,000 lbs
- Quick-connect system allows for easy expanding or shortening of lengths
- Additional parts required to use two sections at once. Call for more information
- Because of its versatile design, there are multiple options for placing your ramp
- Kit includes lightweight aluminum handrails, vertical support stands, and two approach plates Additional transition kits and accessories are available, please call for more information.

CHAIR/TABLE STOPS

Model 4185

Reinforced steel tube construction Finished in black powder epoxy

*Model 4185-3 - 3' length
*Model 4185-4 - 4' length
*Model 4185-5 - 5' length
*Model 4185-6 - 6' length
*Model 4185-8 - 8' length



Model 4150

6'x8' dual height stage 16"-24" heiahts Carpeted folding deck Steel frame Reinforced steel under chassis and legs Finished in black powder epoxy Length Width Height in 96 72 16 cm: 244 183 41

Model 4151

6'x8' dual height stage 24"-32" heights Carpeted folding deck Steel frame Reinforced steel under chassis and legs Finished in black powder epoxy Length Width Height in: 96 72 24 61 244 183 cm:

Rolls up easily for transport and storage



Quick-connect system allows for easy expanding or shortening of lengths



GUARD RAILS

Model 4180 Dound stool tubo

Rouna	steel tube	
Finishe	d in black	powder epoxy
	Depth	Height
in:	7	42
cm:	18	107

*Model 4180-3 - 3' length *Model 4180-4 - 4' length *Model 4180-8 - 8' length

STAIRS

Model 4193

Stairs for 24"-32" high stages Guard rails Three carpeted treads Width Depth 35 38 in 97 cm: 89


*Model 4193-28 - 28" high guard rails (66.5" overall height) *Model 4193-42 - 42" high guard rails (74" overall height)



SKIRTING

Model 4163 24"-32" high Flat panel with box pleat valance Washable flame retardant fabric

*Model 4163-4 - 4' length *Model 4163-6 - 6' length *Model 4163-8 - 8' length



Model 4190

Model 4170

in:

Stairs for 16"-24" high stages												
Two carpeted treads												
Depth Width Height												
in:	22	38	16									
cm:	56	97	41									



Model 4162 16"-24" high Flat panel with box pleat valance Washable flame retardant fabric

*Model 4162-4 - 4' length *Model 4162-6 - 6' length *Model 4162-8 - 8' length



Model 4192

Guard rails

in

cm:

Stairs for 16"-24" high stages

Width

39

100

*Model 4192-28 - 28" high guard rails

Model 4192-42 - 42" high guard rails

Two carpeted treads

Depth

25.5

65

(52" overall height)

(65.5" overall height)

*Skirt color options available, call for more details


TRANSPORT CART

Model 4199-6

Our transport/storage cart is a key factor when it comes to fast set-up/break down and compact storage. The ramp sections and guard rails lean neatly against the frame of the cart and are secured by heavy duty poly straps. Call for more information.

Public Guidance Systems

CLASSIC STANCHIONS | RETRACTABLE BELTRAC STANCHIONS



CLASSIC STANCHIONS

Forbes offers an extensive line of public guidance systems. With post choices in stainless steel and solid brass along with our various rope color and finial options you are assured of finding the right combination for your facility.

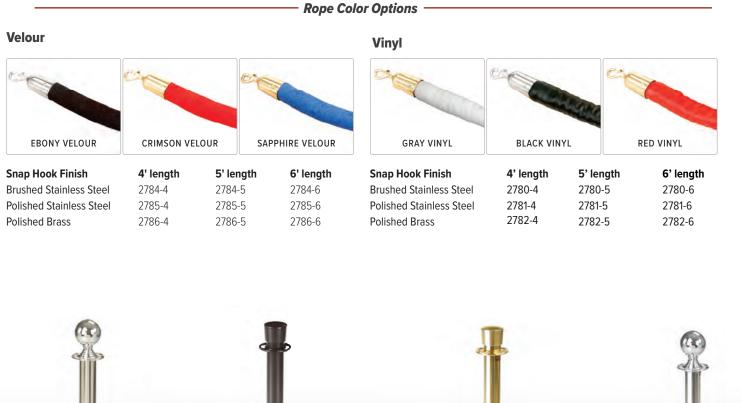




Brushed brass Ball finial 14" weighted flared base Height in: 40.75 cm: 104

*Model 2744 - Brushed stainless steel *Model 2745 - Polished stainless steel *Model 2747 - Polished brass Model 2740 Brushed stainless steel Drum finial 14" weighted flared base Height in: 39 cm: 100

*Model 2741 - Polished stainless steel *Model 2742 - Brushed brass *Model 2743 - Polished brass





Model 2735 Polished stainless steel Ball finial 11" weighted bell base Height in: 40.75 cm: 104

*Model 2734 - Brushed stainless steel *Model 2736 - Brushed brass *Model 2737 - Polished brass Model 2738 Painted Bronze finish Drum finial 11" weighted bell base Height in: 39 cm: 100

*Model 2730 - Brushed stainless steel *Model 2731 - Polished stainless steel *Model 2732 - Brushed brass *Model 2733 - Polished brass Model 2723 Polished brass Drum finial 15" weighted flat base Height in: 37.5 cm: 96

*Model 2720 - Brushed stainless steel *Model 2721 - Polished stainless steel Model 2725 Polished stainless steel Ball finial 15" weighted flat base Height in: 37.5 cm: 96

*Model 2724 - Brushed stainless steel *Model 2727 - Polished brass

RETRACTABLE BELTRAC SERIES

Forbes offers an extensive line of public guidance systems. With post choices in stainless steel, solid brass, chrome plated and textured black paint along with our various belt colors and accessories, you are assured of finding the right combination for your facility.

VALUE PLUS SERIES

DELUXE SERIES



Model 2701 Chrome plated finish 7 foot Beltrac 12.5" weighted base Height in: 40 cm: 102



Model 2712 Polished stainless steel 7 foot Beltrac 14" weighted titanium base Height in: 40 cm: 102 Model 2711 Brushed stainless steel 7 foot Beltrac 14" weighted titanium base Height in: 40 cm: 102

PUBLIC GUIDANCE



Sign Frames


Sign Frames available in gold, chrome, satin aluminum or black matte



Model 2760 (Beltrac) 7" x 11" sign frame *Model 2761 for Drum top, classic




Model 2762 (Beltrac) 11" x 14" sign frame *Model 2763 for Drum top, classic












Signage, Easels, & Flip Charts

MENU STANDS | SIGN STANDS | POSTER STANDS | FLIP CHARTS | EASELS



Forbes has an extensive range of signage models to choose from. Whether you're looking for traditional or contemporary designs, Forbes' collection of signage is sure to please. To further enhance customization options, all Forbes' signage is available in a wide variety of styles and finishes, and custom design requests are welcome.



Model 6836

Menu stand Brass with weighted base Reeded post Window dims: 29" x 20" Height in: 49.5 cm: 126

Model 6830-PS

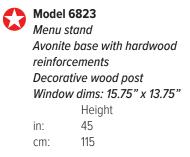
Sign stand Polished stainless steel with weighted base Window dims: 16" x 14" Height in: 55.5 cm: 141



Model 6817

Poster stand with powderepoxy painted frame and baseOpen frame (no acrylic)Brass with weighted baseWindow dims: 14" x 22"Heightin:70cm:178







Model 6820 Sign stand Wood and Avonite base Two sided acrylic window Window dims: 16" x 14" Height in: 54 cm: 138 Forbes' collection of attractive and durable easels and flip charts is available in a wide variety of styles sure to complement the decor of any establishment.



Model 8160

Flip chartPainted steelLengthWidthHeightin:262867cm:6772171



0	Model 6 Solid oal Fixed lea Decorati	k easel	on	
		Depth	Width	Height
	in:	24.5	24	67
	cm:	63	61	171

() (3)	Adiustat	stainless		el
		Depth	Width	Height
	in:	20	24	66.5
	cm:	51	61	169

Model 6811 Solid tubular brushed brass easel Adjustable ledge Shown with 6809 top clamp (not included

			1									
on base model)												
	Depth	Width	Height									
in:	20	24	66.5									
cm:	51	61	169									

*Model 6811-PS - Polished stainless steel *Model 6811-SS - Brushed stainless steel

Forbes Express Line

USUALLY SHIPS IN ONE WEEK OR LESS! SUBJECT TO AVAILABLILTY



The Forbes Express Line of products are affordable and usually ready to ship within a week or less, subject to availability. We offer a variety of products for you to choose from, and all of them are backed by the quality and guarantee of Forbes' superior craftsmanship. When you need a product to fit your budget, and in a hurry, look to Forbes Express Line for all of your "quick-ship" solutions.







Negotiating In Geneva HPL Finish

Model 4071-6-TS or 4071-6-GD Cabinet finished in either "Thunderstorm" or "Negotiating in Geneva" HPL Serving countertop finished in black HPL Open back with stainless steel working countertop Stainless steel sink with drain Two stainless steel speed rails Black T-molding to protect the edges Four corner bumpers Interior finished in black HPL Length Width Height 71.75 25.75 49.5 in: 183 66 126 cm:





Model 6860-MH-UP Two horizontal cross

Two horizontal cross bracesBrass plated steel rivets at pivot pointsSolid oak constructionMahogany finish with brown poly strapsDepthWidthHeightin:161831.5

cm:	41	46	81



Model 6861-WA-UP

Two horizontal cross braces Brass plated steel rivets at pivot points Solid oak construction Extra tall 36" height Walnut finish with brown poly straps Height Depth Width 16 18 36 in: 41 46 92 cm:

USUALLY SHIPS IN ONE WEEK OR LESS!!! SUBJECT TO AVAILABILITY



Model 4031-GD

Three shelves finished in "Negotiating In Geneva" HPLBlack T-molding to protect the edgesBrushed stainless steel support posts4" swivel casters with chrome plated side platesLengthWidthHeightin:361831cm:924680

*Model 4031-TS - Thunderstorm HPL version

Mo Fini (%) Bla Dpe Bui Two

cm:

Model 4011-GD

Finished in either "Thunderstorm" or "Negotiating in Geneva" HPL Black T-molding to protect the edges Interior and base finished in black laminate Open back with intermediate shelf Built-in cable management Two wheels for tilt-n-roll mobility Depth Width Height in: 23.25 25.5 46.75

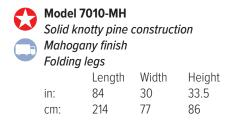
*Model 4011-TS - Thunderstorm HPL version

65

119

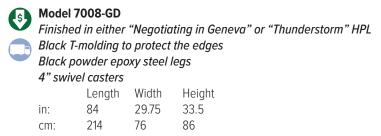
59





USUALLY SHIPS IN ONE WEEK OR LESS!!! SUBJECT TO AVAILABILITY





*Model 7008-TS for Thunderstorm HPL version



Model 4960

	Oval tabletop													
P	Two tri-fold drop-leaves													
	Black vinyl-dipped hot box rack													
	Four swivel wheels, two with brakes													
		Length	Width	Height										
	in:	36	43.5	29.5										
	cm:	92	111	75										



Model 4959

Oval tabletopTwo bi-fold drop-leavesBlack vinyl-dipped hot box rackFour swivel wheels, two with brakesLengthWidthHeightin:364329.5cm:9211075

USUALLY SHIPS IN ONE WEEK OR LESS!!! SUBJECT TO AVAILABILITY





Model 4954-GD

Oval tabletop finished in "Negotiating in Geneva" HPLBlack T-molding to protect the edgesTwo bi-fold drop-leavesBlack powder epoxy steel legsLengthWidthHeightin:433529.75cm:1108976

*Model 4954-TS for Thunderstorm HPL

Model 6 Ultra ser			
Electric,	<i>insulated</i> Length	Width	Hoight
	Length	width	Height
in:	15	14	20
cm:	39	36	51

*Solid Fuel (canned heat) version - Model 6271

INDEX

Location photography courtesy of the following fine resorts:

Sheraton San Diego Hotel & Marina

Omni Rancho Las Palmas Resort & Spa

JW Marriott Desert Springs Resort & Spa

Newport Beach Marriott Hotel & Spa



Mod	e	إذ																		F);	age
2700																						184
2701.																						
2704																						185
2705																						185
2705																						185
2711.																						
2712.																						184
2720																						183
2721.	•	•					•	•		•			•		•	•	•	•	•		•	183
2723																						183
2724																						183
2725																						183
2727																						183
2730																						183
2731.	•	•	•	•																		183
2731.	•	•	•	•																•	•	
																						183
2733																						183
2734	-	-	-		-	-	-	-	-		-	-		-		-	-		-	-		183
2735																						183
2736		•																			•	183
2737																						183
2738																						183
2740																						182
2741	•	•																				182
2742																						182
2742																						182
2744																						182
2745	•	•	•	•																•	•	182
2746	•	•	•	•																		182
2747																						182
2760																						185
2762	•	•	•	•	•	•	•	•	•	•	•	•	•	•	•	•	•	•	•	•	•	185
2780-	4	•	•						•	•		•	•		•			•			•	183
2780-																						183
2780-	6																					183
2781-4	4																					183
2781-	5																					183
2781-0	6																					183
2782-	4																					183
2782-																						
2782-																						183
2784-																						
2784-																						
2784-																						
2785-																						
2785-																						
2785-									•	•	•	•	•	•	•	•	•	•	•	•		
2786-	4	•	•	•	•	•	•	•	•	•	•	•	•	•	•	•	•	•	•	•	•	183
2786-	5									•			•		•			•			•	183
2786-	6																					183
2799																						185
4011.																		1	4	5		194
4031.																						
4071-0																						
4140.																						179
4140.																						179
											•								-	-		
4150.																						
4151.																						
4162.																						
4162-	4	•	•	•	•	•	•	•	•	•	•	•	•	•	•	•	•	•	•	·	•	180

Mode	I																	F	Page
4162-6.																			. 180
4162-8.																			
4163																			
4163-4 .																			
4163-6.																			
4163-8.																			
4170																			
4170-3.																			
4170-4 .																			
4170-8.																			
4180		•		•		•	•		•	•	•	•	•		•	•	•	•	. 180
4180-3.																			. 180
4180-4.																			. 180
4180-8.																			. 180
4185																			
4185-3.																			
4185-4.																			
4185-5.																			
4185-6.																			
4185-8.																			
4190																			
4192																			
4192-28																			
4192-42																			
4193		•		•		•	•		•	•	•	•	•		•	•	•	•	. 180
4193-28		•														•			. 180
4193-42																			. 180
4196-A.																			. 179
4199-6.																			
4402																			
4403																			
4410																			
																			. 137
4420																			
																			39
4541																			
																			. 127
																			. 130
4757	•	•	•	•	•	•	•	•	•	•	•	•	•	•	•	•	•	•	. 131
4790		•		•		•	•		•	•	•	•	•		•	•	•	•	. 130
4832		•		•	•						•				•	•	•	•	. 125
4847-5.																			18
4847-6.																			18
4859-5																			17
4859-6																			
4861-5.																			
4861-6.																			
4863-5-																			
4864																			
4865-5																			
4865-6																			
4866-4.																			
4866-5																			
4866-6																			
4867-5.		•		•		•	•		•	•	•	•	•		•	•	•	•	22
4867-6.																			
4869-5																			7, 26
4869-6																			7, 26
4872																			15
4878-5.																			

Model								Page
								-
4878-6								
4879-5								, .
4879-6				• •				. 10, 23
4880-5 .								24
4880-6.								24
								. 10, 31
								7, 36
								14
								152
								145
4898	• •			• •		• •		146
4900								145
4941								84
4943								84
								84
								84
4954	•••							15, 198
4959								117, 197
4960								117, 197
4961								117
4962								117
								122
	•••	•••	• •	•	• •	• •	• • •	
	•••		• •	•		• •	• • •	
4971	• •			• •		• •		118
4972								118
								150
								150
								75
5200-0.								
	•••							
5202-6 .	•••							75
5203-6 .	•••			• •				75
5206-5 .	• •			• •		• •		75
5515								124
5520								126
								128
								128
5529								
5530								
5534	• •		• • •	• •		• •		127
5535								127
5538								127
5539								
								129
								129
5565								=
5566								
5635								
5746								39, 136
5746-2								
5746-3								
5746-D .								
								131
5769-5								,
5769-6	• •		• • •	•				. 12, 19
5771-5								8, 17
5771-6								8, 17
5773-6								
								=

INDEX

Model	Page	Model	Page	Model	Page	Model	Page
5776-5	-	6065	-	6850	•	7883	-
5776-6		6066		6860		7886	
5777-6		6072		6860-MH-UP		8001	
5779-5	,	6075		6861		8042	
5779-6		6116		6861-WA-UP		8160	
5781-5		6116-UC		7008		0100	
5781-6		6117		7010-KP			
5783		6118		7010-MH			
5785-5	,	6119		7013-5	,	Custom Buffet Station	ı A 105
5785-6		6131		7013-6		Custom Buffet Station	ı B105
5789-5		6150		7013-8		Custom Buffet Station	ı C 106
5789-6		6223		7021		Custom Buffet Station	ו D 106
5790-5		6240		7022		Custom Buffet Station	ו E 107
5790-6		6241		7023		Custom Buffet Station	
5806-6		6245		7024		Custom Buffet Station	ı G108
5808		6261		7025		Custom Buffet Station	
5833	,	6262		7026		Custom Buffet Station	ı J 109
5860		6268		7027		Custom Buffet Station	
5868		6269		7028		Custom Buffet Station	ו L 110
5870	,	6271		7031		Custom Cooking Demo S	Station H 108
5873		6272		7032			
5874		6273		7033		Dance Floor - Florlok	
5881	,	6285		7034		Dance Floor - Outlok	
5887	,	6286		7035			
5890	,	6295		7036		F30-5101	
5891		6296		7037		F30-5104	
5899		6500		7038		F30-5107	
5901		6503		7039		F30-5111	
5906		6506		7040		F30-5114	
5908		6510		7040		F30-5117	
5912		6513		7043		F30-5121	
5913		6516		7050		F30-5124	
5914		6520		7401		F30-5127	
5918		6523		7401		F30-5131	
5920		6526		7404		F30-5134	
5924		6540		7405		F30-5137	
5926		6543		7407		F30-5141	
5930		6546		7408		F30-5144	
5936		6550		7400		F30-5147	
5937		6553		7414		F30-5151	
5941		6556		7417		F30-5154	
5980		6560		7431		F30-5157	
5986		6563		7435		F30-5161	
5987		6566		7438		F30-5164	
6000		6570		7441		F30-5167	
6002		6570-EN		7444			
6002-SS		6570-EPOXY		7447			
6004		6570-PS		7840			
6004-PS		6570-SS		7843			
6005		6570-SS/PS		7846			
6005-PS		6800		7850			
6007		6811		7853			
6007-PS		6811-PS		7856			
6022		6811-SS		7860			
6034		6812		7863			
6035		6817		7866			
6054		6820		7870			
6055		6823		7873			
6060-19		6830-PS		7876			
6064		6836		7880			
							I.





Established 1919

Forbes Industries is a U.S. based manufacturer with over 100 years of experience in the design and manufacturing of mobile carts and static products. All products are manufactured in our state of the art facility in California and ship worldwide. We apply our core values to every product produced: engineered with safety, durability, functionality and attractive appearance.

A leading manufacturer of Hospitality and Food & Beverage Products, Forbes stands by a philosophy that blends an uncompromising commitment to quality and excellence with a dedication to technological advancement and innovation.

Hospitality product range includes: Luggage & Housekeeping Carts, Linen and Laundry Carts, Janitorial Carts, Luggage Racks, Action Stations, Nesting Tables, Rolling Displays, Mobile Partitions, Buffet Systems, Podiums, Mobile Bars, In-Room Dining Tables & Hot Boxes, Signage, Service Carts, Public Guidance Systems, Cooking Carts, Induction Tables, Tray Stands, Easels and Flip Charts, Dance Floors and Staging.

Forbes utilizes high quality materials such as steel, stainless steel, plastic, wood, brass, acrylic and glass, incorporating quality & value through innovative techniques in every model.





FOOD & BEVERAGE SOLUTIONS | VOLUME III www.forbesindustries.com | sales@forbesindustries.com 1933 East Locust Street | Ontario, California 91761 Phone: 800.832.5427 | Fax: 909.923.1969 We reserve the right to change and improve our products. Join us on social media for special sneak-peaks and exclusive promotions!