NAME:	PHONE:	
SCHOOL/ORGANIZATION:	E-MAIL:	
DEALER/REP:	SALES REP:	QUOTE:



PHSMedical THERA-P™ BARIATRIC **ELECTRIC TREATMENT TABLE**

WWW.PHSMEDICALSOLUTIONS.COM 800-743-7738 • FAX: 605-882-8398

STANDARD FEATURES:

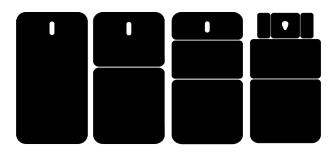
- Load Capacity: 650 lbs.
- 40"W x 77"L x 17-35"H
- Durable and stylish steel base
- White powder coat base
- Whisper quiet lift system
- Height adjustment 17"-35"
- Single Foot Control Pedal
- 40" Wide cushions in 4 different configuration options
- 2" High density foam cushions
- Rounded Corners
- Low profile locking casters
- Head Section Angle Range: +40° to -90°
- Lower Extremity Angle Range: 0 to 65°
- Armrest Horizontal Range: 0 to 45°
- Armrest Vertical Range: 0 to 7"

NOTE: International (230V) option available



Ease of use, multiple options and a sleek but durable design make the THERA-P line of electric treatment tables the choice of athletic trainers everywhere. Our bariatric model is built strong for larger patients, thanks to precision-cut flat and tube steel. Four top options allow athletic trainers to choose the table that best meets their needs and that ensures patients' most comfortable positioning. It also has a whisper-quiet lift system (with elevating foot control pedal) and easy-to-operate caster system for better ergonomics. Softly rounded corners and a layer of thick 2" foam add the finishing touch.

TABLE CONFIGURATIONS:



□ PT1111 1 Section Qty

□ PT1112 2 Section

Qty

□ PT1113

3 Section

5 Section

Qty

Qty

OPTIONS:

☐ **PT9025** - 650 lb Lifting Capacity (230V)

☐ **\$1136** - Manual Elevating Midsection (Only available on PT1113 & PT1115)


☐ **95284** - Dual Foot Control Pedal

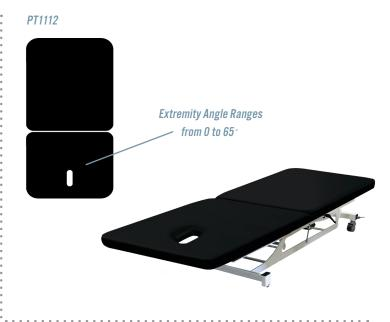
☐ **\$1100** - Dual Foot Bar Control

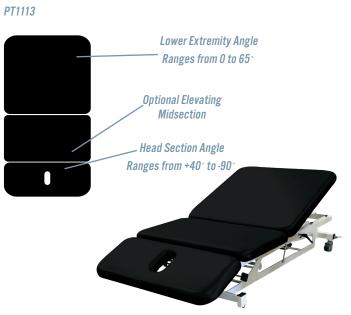


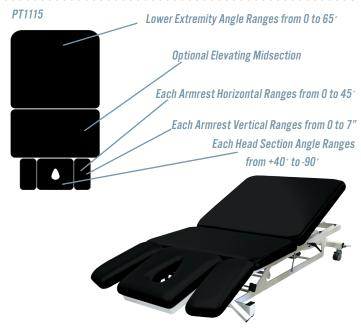
PHSMedical THERA-P™ BARIATRIC by Pivotal Health Solutions ELECTRIC TREATMENT TABLE

TABLE FEATURES:









STANDARD UPHOLSTERY CHOICES:



STANDARD BASE COLOR: