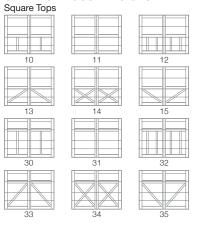
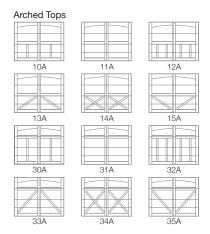
5300 OVERLAY CARRIAGE HOUSE STEEL

PERSONALIZING OPTIONS

GOOD / **BETTER** / BEST

CARRIAGE HOUSE DESIGNS







COLORS¹



2-TONE¹





White / Sandstone




Panel Style	Overlay
Overlay Material	XPS [Extruded Polystyrene] Composite
Section Construction	2-1/2" Thick - 2-Sided Steel
Section Material	27 ² Ga. Steel
Insulation Type	Polystyrene


Specifications

WINDOW DESIGNS

Double Row

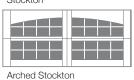


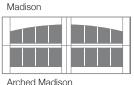






H	Plain		



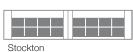


0			
Window Style ³	Square or Arched		
Glass	Insulated and Non-Insulated		
FBC Wind Load ^s TDI Wind Load ^s Warranty	Non-Impact and Impact Rated		
	Impact Rated Only		
	Limited Lifetime on Sections 3 Years on Overlays 3 Years on Springs		
	6 Years on Hardware		

Arched Plain
Single Row

Arched Plain



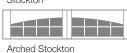


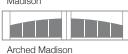


1 Refer to your local C.H.I. Dealer for exact color match. 2 Lower steel gauge [ga.] number indicates stronger steel. 3 Model number indicates design and window style. 4 Overlay boards are always white for a 2-tone design. 5 Ask your local C.H.I. Dealer about our full line of wind load rated doors.


Your Local Garage Door Professional







GLASS Plain available as non-insulated Polycarbonate



EXTERIOR HARDWARE







Barcelona 2 chiohd.com 1485 Sunrise Drive | Arthur, IL 61911 | USA

