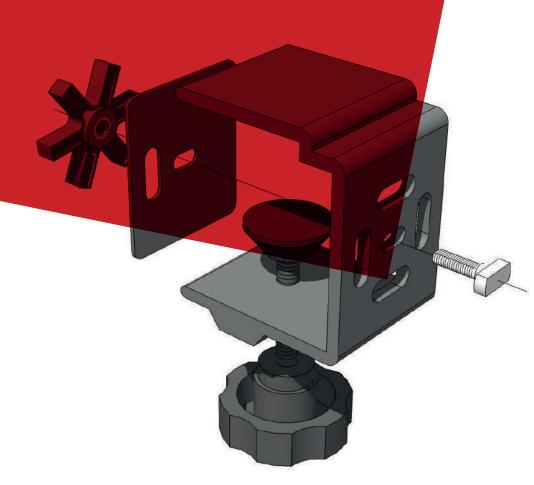


Convert Shell Scheme Into Seamless Displays









Dynamic & Easy To Build



SHCLMP

Shell-Kit Clamp

Easyform Shell-Kit has been designed with budget in mind. By using a specially designed clamp, shell scheme spaces can be converted and clad to create seamless yet professional display environments.

By utilising the Easyform clamp, Easuform can be fixed directly to anu shell scheme throughout the world without the need for tools, saving you time and money.

The framework is then clad with a roll-able, rigid or fabric graphic. Incredibly compact, Easyform Shell-kit sits just 60mm away from from the shell scheme wall, maximising floor space

Uniquely designed, Easyform Shell-kit can be broken down into managable lengths for ease of transport, with the average 3x3 shell scheme stand fitting in a bag over your shoulder



For Octanorm (Supplied fitted to clamp as standard)



MEDIUM INSERT

For Foga, Modul, Sodem, Suma & Unibox (Supplied separately with clamp)



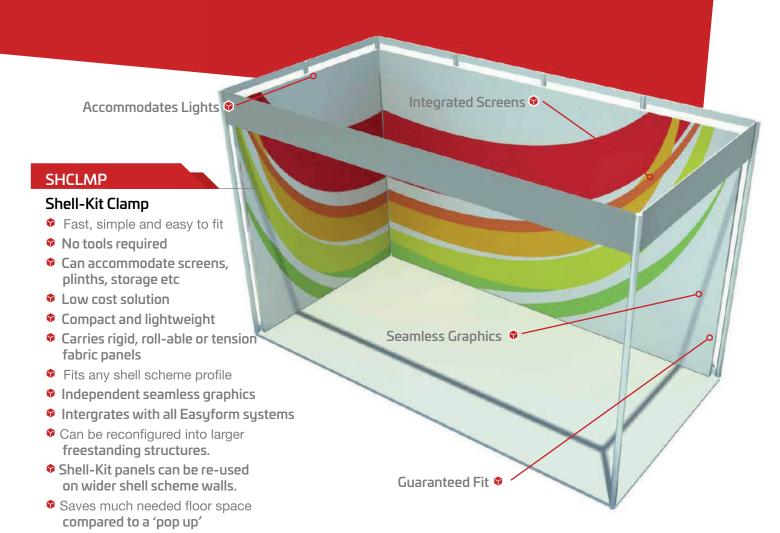
LARGE INSERT

For Click (Supplied separately with clamp)

Interchangeable Inserts

Locking inserts are interchangeable and allow the Easyform Shell-Kit Clamp to fit toall of our Aluminium Profiles

Easyform Shell-Kit Features At A Glance



Shell-Kit Standard Height 2380.5mm



1 Build the T3 framework

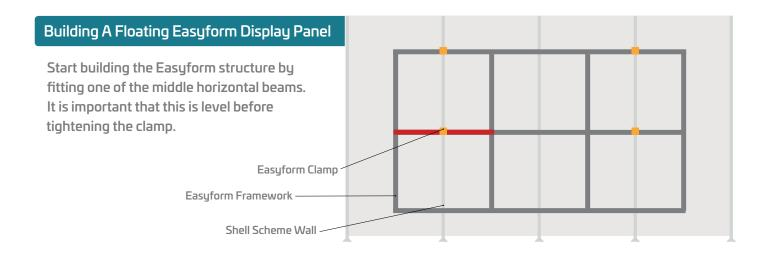


2 Attach the graphics



3 The finished wall

Start building the Easyform Structure constructing a square at each bottom corner Using the Easyform clamp, locate the Easyform to the shell scheme. Construct the remaining frame securing the frame to the shell scheme using the remaining clamps. Easyform Clamp Easyform Framework Shell Scheme Wall





Fits Any Shell Scheme Profile

Fitting The Clamp To Shell Scheme

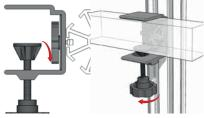


1 Starting with the clamp at 90° to its finished position, place will now hold the the locking insert into the channel of the shell scheme upright.



Slid

2 Turn the clamp 90° The locking insert clamp to the upright.



3 Tighten the knob for the locking insert to secure the clamp in position on the upright.

4 The Easyform beam can now be positioned in the clamp, held by tightening the second knob.

*Easyform framework can be easily repositioned or adjusted by releasing the clamps.



Driving Brand Performance

Merit Display Ltd 20 Canley Road Coventry Business Park Coventry CV5 6BH

sales@merit-display.co.uk 02476 676700 www.merit-display.com

www.merit-display.com