Economic expectations



March 2016

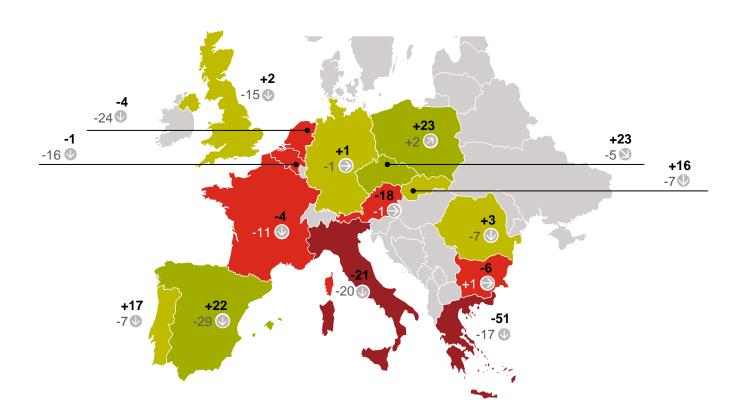
- Indicator > +20
- Indicator 0 to +20
- Indicator 0 to -20
- Indicator < -20

EU total: -1

Change of the indicator:

December to March

- 1 > +5
- 1 to 5
- -1 to +1
- **S** -5 to -1
- < -5



Source: GfK, EU Commission

Income expectations



March 2016

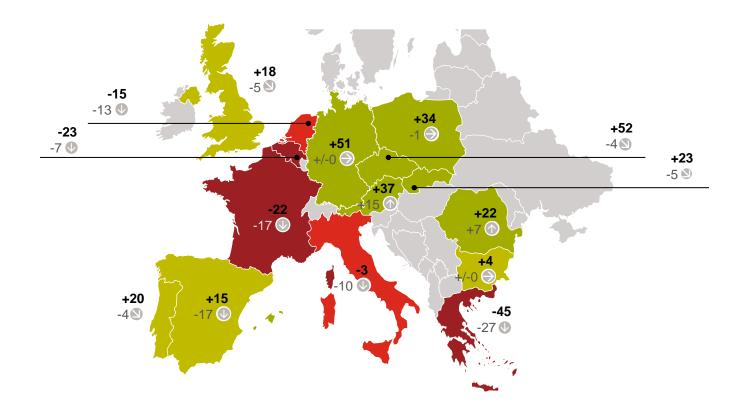
- Indicator > +20
- Indicator 0 to +20
- Indicator 0 to -20
- Indicator < -20

EU total: +12

Change of the indicator:

December to March

- **1** > +5
- 1 to 5
- -1 to +1
- **S** -5 to -1
- < -5



Source: GfK, EU Commission

Propensity to buy



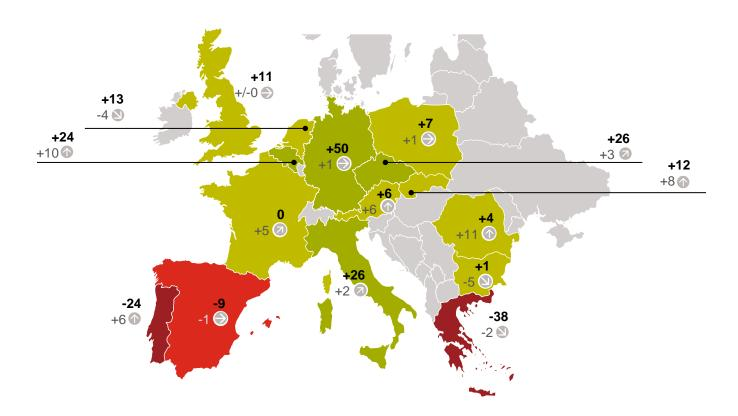
March 2016

- Indicator > +20
- Indicator 0 to +20
- Indicator 0 to -20
- Indicator < -20

EU total: +17

Change of the indicator: December to March

- > +5
- 1 to 5
- -1 to +1
- **□** -5 to -1
- < -5



Source: GfK, EU Commission