


Introductions

- Meet your guides
- Take 5 Minutes

Turn to a Person Near You

• Introduce Yourself

Business Cards



Agenda

- What is SharePoint
- Office 365 and PPM
- RegoLink Flow Connector
- Common Use Cases
- Demo
- Q&A

What is SharePoint

rego niversity 2019

What is SharePoint?

- Highly customizable offering from Microsoft which allows your organization to easily create sites.
- Interacting with SharePoint sites allows users to:
 - Store, Organize, Share and Access Information and Files for an immersive Collaboration Experience
 - Manage Content via Document Libraries, Lists, and Applications
- Commonly used for Collaboration, Knowledge Store, Document Repository and even Org Wide Intranets
- Divided in two main offering:
 - SharePoint Online: Cloud based service, for all business sizes. With seamless infrastructure over head.
 - SharePoint Server: On-Premise version, similar to SharePoint Online, exposing the latest features and capabilities.

Office 365 and Clarity

rego Iniversity 2019

Office 365 and PPM

- SharePoint and Office 365 are king in communication and collaboration vs most PPM solutions
- Not all PPM Applications allow for:
 - Seamless integrations to existing systems
 - Have the same robustness for collaboration and communication
 - Used organization-wide, they are normally restricted to a subset of users or managers.
- Collaboration and Communication are key to PPM and Organizations:
 - Skype
 - MS Teams
 - SharePoint
 - One Drive
 - Outlook
- Today's User Community can be remote and distributed, requiring mobility. Work anywhere approach:
 - Office Suite
 - Sway
- PPM for all sizes
 - To-Do: Basic check list and task management
 - Planner: Robust Board like approach
 - Project Online: Full blown PPM capabilities
- Business Management
 - Automation and Application Development via PowerApps and Flow
 - Advanced AI Features in PowerApps, and reporting via Power BI
 - Dynamics for Business Management

Regolink Flow Connector & Document Manager

rego niversity 2019

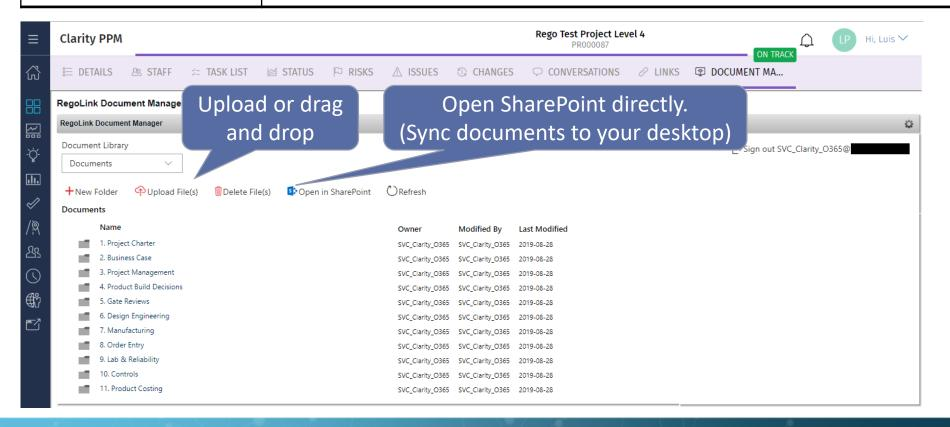
What is it?

- Microsoft Flow based connector, certified by Microsoft. Which allows organizations:
 - Easily integrate Clarity PPM with the Office 365 ecosystem and over 500 connectors
 - Allows you to synchronize data bi-directionally with Clarity PPM using Rego's proprietary RegoLink API
 - Integrates with Clarity's Process Engine, and can easily be automated:
 - When an instance is created in PPM or a condition is met.
 - With Office 365 interactions like:
 - creating SharePoint sites
 - Interact with SharePoint lists
 - When a communication is received or to create them (MS Teams, Outlook, Calendar)
 - Synchronize data in real time
 - Allows to validate any operation and easily take action, allowing error handling and conditions
- The RegoLink connector is a Premium connector and requires either Flow Plan 1 or Plan 2 license to use.

Document Management

What It Does...

- Fully integrate Clarity with SharePoint, once a Project has a SharePoint Site or Microsoft Team created using our Flow Connector, a Portlet can be used to navigate files and folders inside of Clarity
- The Portlet includes functionality to:
 - Navigate all Document Libraries related to the Site
 - Interact with files (View Online, Download, Delete, Upload)
 - Navigate Folders and/or Create New Folders



- Supports new UX and classic
- Granular rights management via SharePoint

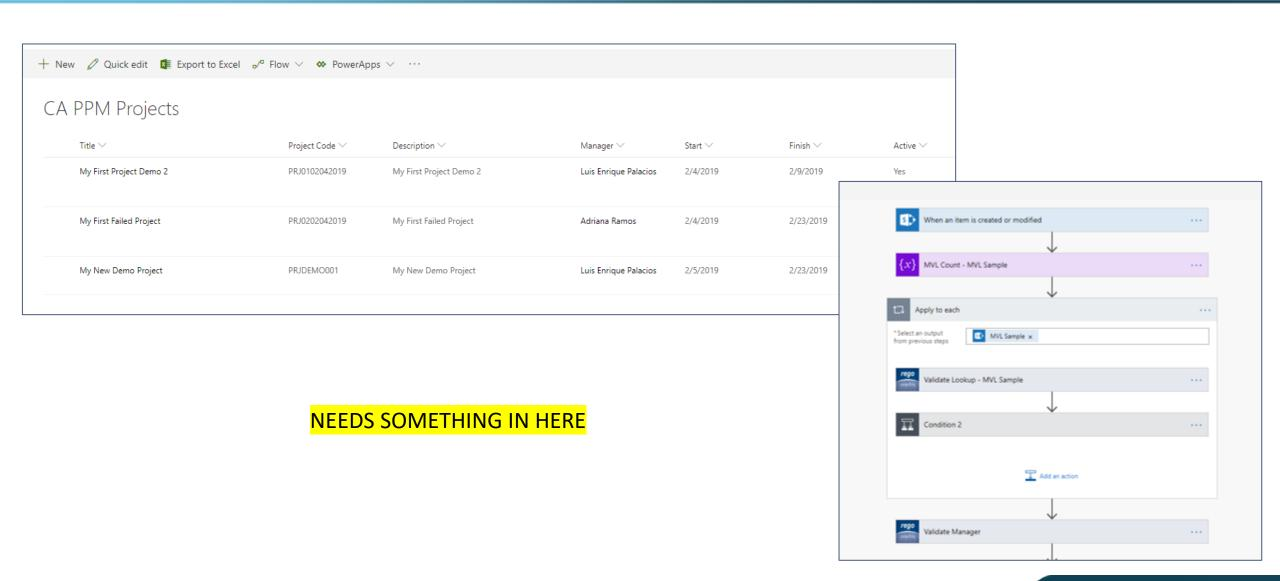
Common Use Cases

rego niversity 2019

SharePoint – Populate List

| When Does It Start | When an instance is modified in Clarity Or on a predefined schedule |
|--------------------|---|
| What It Does | Admins can define which fields and actions will trigger the flow. When triggered one or more instances can be sent to Flow. i.e.: Modified Projects Newly created instances like resources Once data is received, it will update a SharePoint list by adding or updating existing records This is great to implement, when: You are using a list to store choice values Store data in a list, to then build charts, additional webparts or views |

Populate List – Cont.



Clarity – Populate Idea

| When Does It Start | When an Idea is entered in SharePoint |
|--------------------|---|
| What It Does | When idea is entered into SharePoint and meets a qualifying state Send to Clarity an idea Send to Clarity as a project Update the status of the idea or project in Clarity Send a corresponding update back to SharePoint to update the entry |

Update Clarity On Item Update or Creation

| When Does It Start | When a SharePoint List Item is Created, Modified or Deleted |
|--------------------|---|
| What It Does | When a List Item is modified it will trigger the flow. Admins will be able to specify the mappings between SharePoint List and the Action in Clarity This flows allow for transformation and validation of data to ensure mappings are valid Admins will be able to add approvals or notifications throughout the flow before updating Clarity Clarity response can be actioned on to trigger notifications or actions on success or failure Great for: Bi-directional lists Intake forms like Idea Intake and Approval |

Additional Use Cases

| Use Case | Description |
|-----------------------|---|
| Project Site Creation | Automatically create a SharePoint site when an investment is created or meets a criteria. |
| | The flow can easily: - Sync permissions |
| | - Select a template and location of the site |
| MS Teams | Automatically create an MS Team or a Channel per investment, when the investment is created or meets a criteria. |
| | PPM can also read or post emails to a MS Team |
| Email Eaters | Easily parse emails, and update PPM accordingly. Useful to create risks, issues, or approve action items via email. |

Build Your Own And Much More! 500+ Microsoft Certified Connectors



Demo Enhancing Collaboration with SharePoint

rego niversity 2019
SAN DIEGO

Demo

- Walkthrough Flow UI
- Walkthrough the PPM Objects (Webhooks and Actions)
- Trigger and walkthrough the flow:
 - Create Project
 - SharePoint Site
 - Document Manager

Demo Milestone Calendar Sync

rego niversity 2019

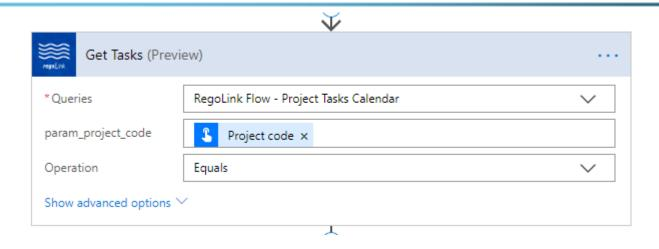
Demo

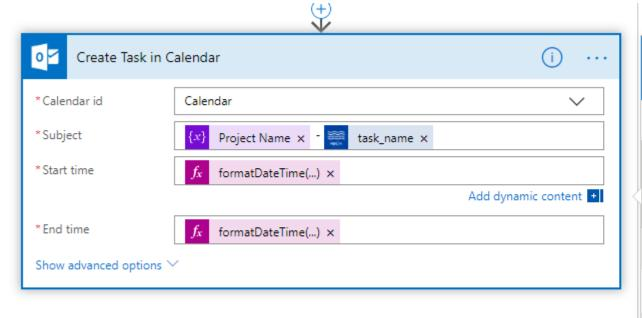
- Create NSQL Query
- Create Flow:
 - Trigger on button (mobile phones included)
 - Fetch query results, and validate records are returned
 - Notify if no records
 - Add events to my calendar
- Execution
 - Create Project
 - Create Milestones
 - Trigger Flow

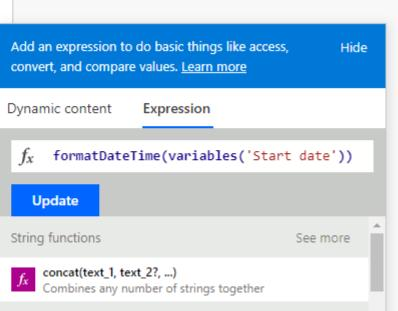
Query

```
select
@SELECT:DIM:USER DEF:IMPLIED:RESOURCE:tsk.prid:task prid@,
@SELECT:DIM PROP:USER DEF:IMPLIED:RESOURCE:tsk.prname:task name@,
@SELECT:DIM_PROP:USER_DEF:IMPLIED:RESOURCE:to_char(tsk.prstart, 'yyyy-mm-dd'):task_start_date@
from prtask tsk
inner join inv investments inv on inv.id = tsk.prprojectid
where
prismilestone = 1
and @WHERE:SECURITY:PROJECT:inv.id@
and inv.code = @WHERE:PARAM:USER DEF:STRING:project code@
and @FILTER@
```

Flow Mappings







Questions?



rego niversity 2019

Thank You For Attending regoUniversity

Instructions for PMI credits

- Access your account at pmi.org
- Click on Certifications
- Click on Maintain My Certification
- Click on Visit CCR's button under the Report PDU's
- Click on Report PDU's
- Click on Course or Training
- Class Name = regoUniversity
- Course Number = Session Number
- Date Started = Today's Date
- Date Completed = Today's Date
- Hours Completed = 1 PDU per hour of class time
- Training classes = Technical
- Click on I agree and Submit





Phone

888.813.0444



Email

info@regouniversity.com



Website

www.regouniversity.com