

Introductions

• Take 5 Minutes

Turn to a Person Near You

• Introduce Yourself

Business Cards



Agenda

- Defining the Value of a Strategic Roadmap
- Roadmapping Methodology
- Best Practices
- Real-World Examples
 - Long-Term Focus
 - Short-Term Focus
 - Annual Planning Support

Open Mic:

How would you define a strategic roadmap?

If you have a roadmap in place, how is it utilized? How often is it reviewed?

Defining a Strategic Roadmap

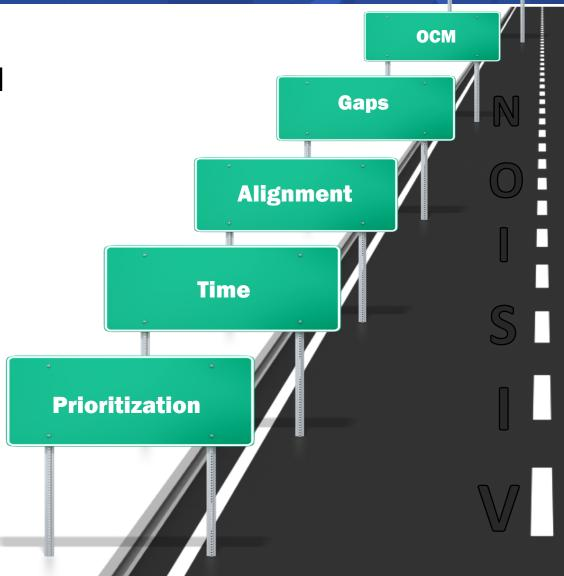
- A roadmap is a strategic plan to guide the continuous maturation of CA PPM as a function of its utilization, adoption, and supporting people and processes.
- Accounts for all organizational variables:
 - Corporate strategy
 - PPM vision and aspirations
 - Process and tool maturity
- Roadmaps can be effectively organized into two categories:
 - Those meant to steer an existing implementation.
 - Those meant to lay the foundation for a new implementation.



Measure

Roadmaps help organizations deliver successful enterprise solutions. A clear roadmap will:

- Execute On A Vision
- Force Prioritization
- Provide an element of Time
- Align Business, IT and PPM Processes
- Reveal Gaps in PPS processes and functions
- Drive Common Understanding and Shared Ownership (OCM)
- Provide the ability to **Measure** success



Winchester House





Who needs a blueprint...

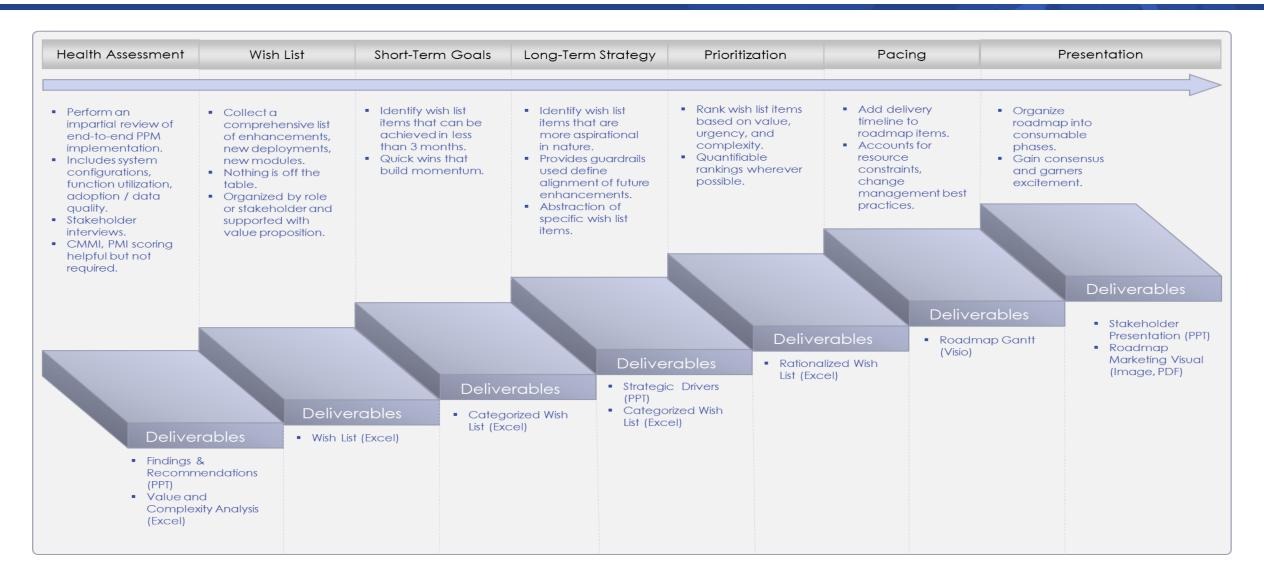


...when you can just build?





Methodology

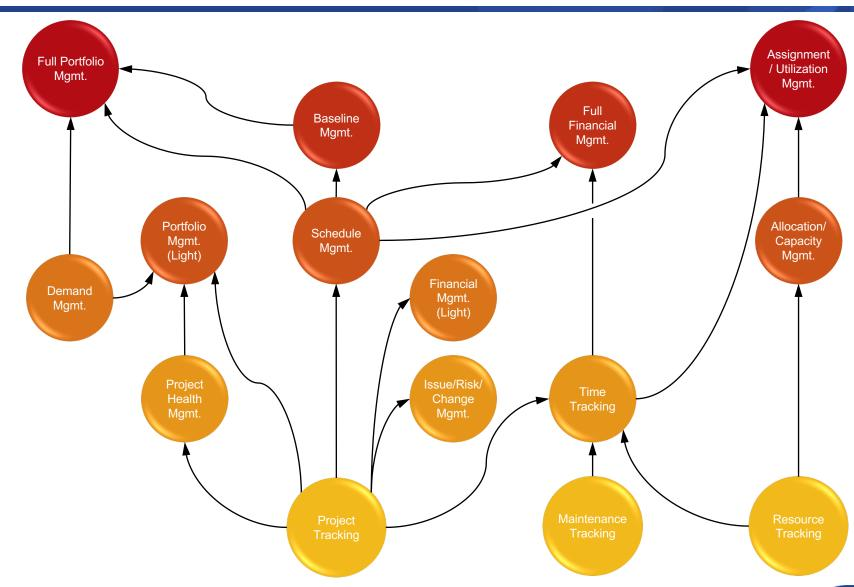


Open Mic:


With whom in your organization would a roadmap resonate and why?

Best Practices

- 1. Enable a continuous feedback mechanism for proactive course corrections.
- 2. Do not look beyond 18 months, especially considering CA's relatively short product roadmap.
- Do not get too detailed with the wish list. Differentiate between minor enhancements and true roadmap initiatives.
- 4. Balance roadmap items across three fundamental categorizations:
 - 1. Foundational / Operations
 - 2. Efficiency / Optimization
 - 3. Value Excellence / Innovation
- 5. Waved Approach (Incremental) is best don't let **perfect** get in the way of **better**.

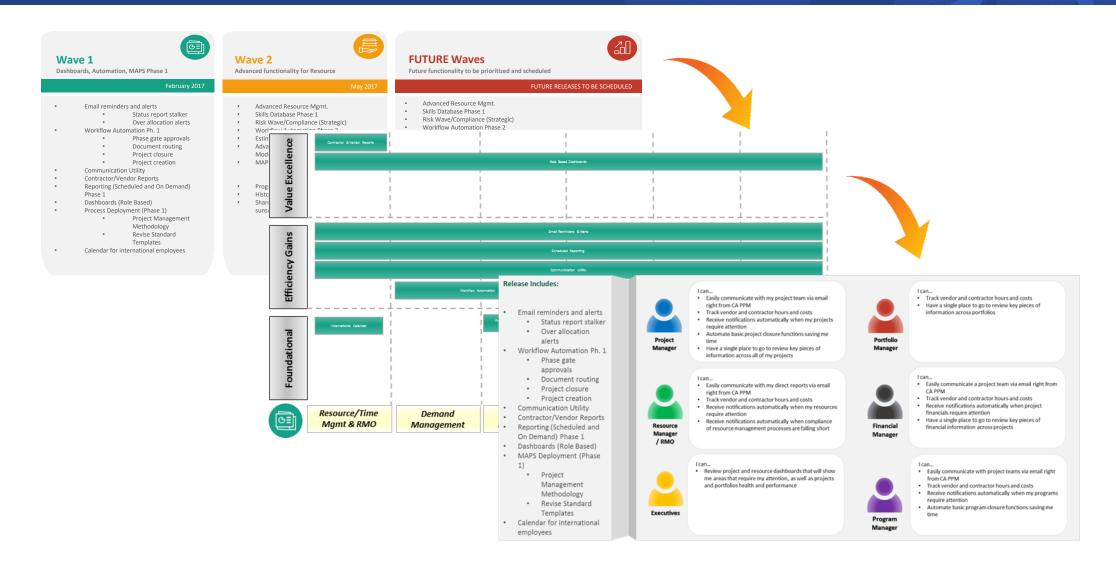


Example #1: Long-Term Roadmap



Implement APM lifecycle Implement APM governance

Example #2: Short-Term Roadmap



Example #3: Annual Planning Support

Current State Analysis

· CA PPM Functionality

What functionality is being used? What is being done outside the system?

- · Timesheets are deployed and used universally.
- · Status reporting is deployed and used universally.
- · Corporate IT has not expanded into anything beyond basic project administration.
- Digital projects progressed into detail financial planning.
- Vendor payments and invoices for Digital projects are sourced from CA PPM.
- Demand management module introduced to support capital planning intake and prioritization for both Digital and Corporate
 IT
- Resource allocations are managed for named resource on in-flight projects. Role-based capacity planning, however, has not been introduced as a part of intake or ongoing management.





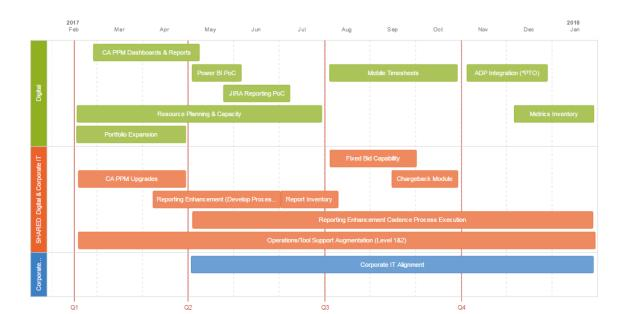
Initiative	Major Deliverables (Technical Complexity / Effort)	Timeline
Corporate IT Alignment	Updated Support & Governance Model (Low/ High) CA PPM Administration (Melissa Mascari Backfill) PMO Standup Contractor Inclusion (Low/ Medium) Financially Faabled Projects (Low / Low) Forecasting Process & Training (Low / Medium) Lawson Feed & Sunset Timesheet Auto-Approvals (Low/Low)	Q2 2017 – Q2 2018
Fixed Bid Cost	Enhanced Non-Labor Process & Input Screen (Low / Medium)	Q3 2017
Reporting Enhancement Cadence	Reporting Release Schedule (Low / Low) Intake Process (Low / Low)	Q1 2017
ADP Integration (PTO Only)	Outbound Feed from ADP (High / Medium)	Q4 2017
Chargeback Model	Cost Distribution Analysis (Low / Medium) CA PPM Configurations (Medium / Medium)	Q3 2017



Long-Term CA PPM Goals (2018+)







Questions?



rego University 2018

Let Rego be your guide.

Thank You For Attending regoUniversity

Instructions for PMI credits

- Access your account at pmi.org
- Click on Certifications
- Click on Maintain My Certification
- Click on Visit CCR's button under the Report PDU's
- Click on Report PDU's
- Click on Course or Training
- Class Name = regoUniversity
- Course Number = Session Number
- Date Started = Today's Date
- Date Completed = Today's Date
- Hours Completed = 1 PDU per hour of class time
- Training classes = Technical
- Click on I agree and Submit



Let us know how we can improve! Don't forget to fill out the class survey.



Phone

888.813.0444



Email

info@regouniversity.com



Website

www.regouniversity.com