



SELECTIONS & INCLUSIONS

PACK 1

Studio & I Bedroom Apartments

HYDE PARK PLACE

LUXURY RESIDENCES

248 Unley Road, Hyde Park

South Australia 5061

www.hydeparkplace.com.au





GENERAL **SPECIFICATIONS**





SECURITY	&	CAR	PARK	FEATURES

CAR PARK	Security gates to underground car park	
STORAGE	Lockable storage in each apartment's allocated parking space	
BUILDING ACCESS	Intercom voice system, from lobby to each apartment	

CAR PARK	Security gates to underground car park		POWER OUTLETS	Included
STORAGE	STORAGE Lockable storage in each partment's allocated parking space		TV POINTS	Included
BUILDING ACCESS	Intercom voice system, from lobby to each apartment		DATA AND PHONE POINTS	Supplied to living area. NBN cabele fitted for when available in the area
STAIRWELLS &	stairwells & landings		LIGHT FITTINGS	Minimal energy use LED lighting to apartments and
STAIRS	Concrete & steel			communal areas
LIFT	Access from ground floor lobby to each level		SMOKE ALARMS	Included in each apartment and communal areas
LANDINGS	Tiled			
			EXHAUST FANS	Ducts included to outside air for bathroom, en suites and rangehoods
			HOT WATER SYSTEM	Gas hot water system

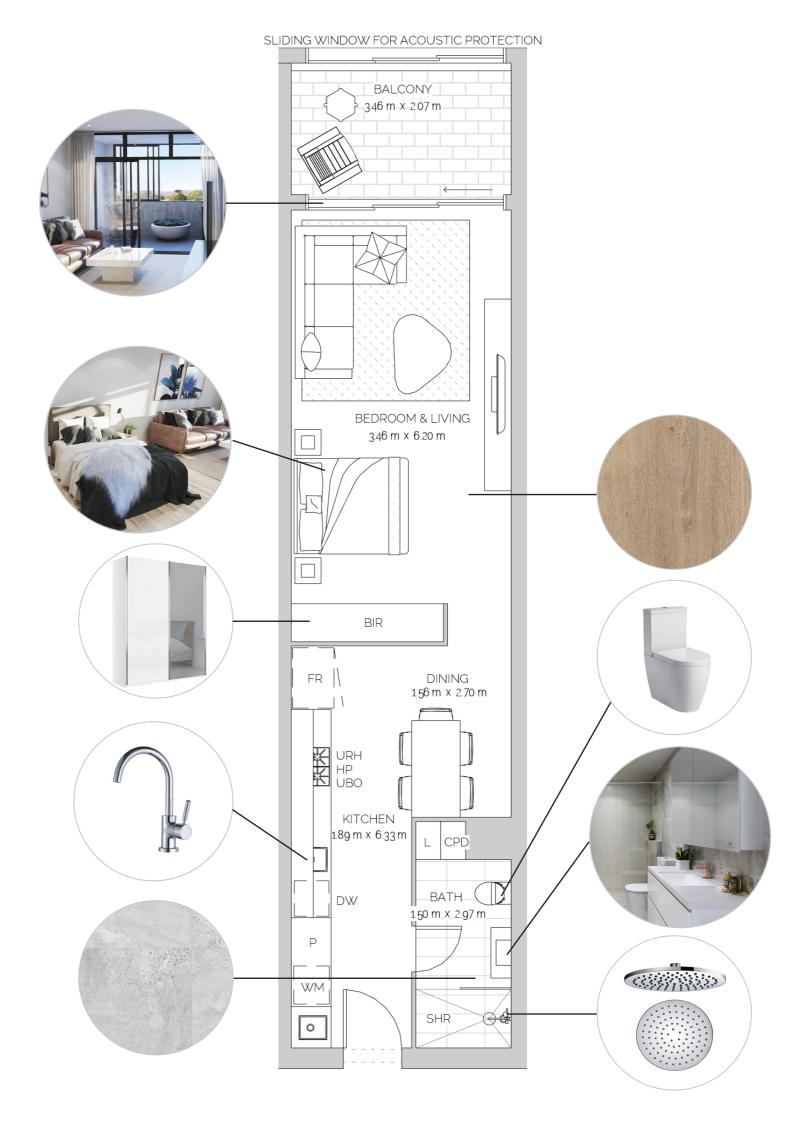


ELECTRICAL & COMMUNICATIONS

SOHO COLLECTION

STUDIO APARTMENTS

The Soho collection is available in studio and one bedroom apartments. Designed for modern lifestyles, selections are clean and simple, maximising space and lightness throughout.



GENERAL

SINK

SINK MIXER

SPLASH BACK

BENCH TOP

JOINERY UNITS

BUILT-IN-ROBES

WALLS & CEILINGS

FLOORING

LIGHTING

WINDOWS	Double glazed. Frames in matt black
DOORS	External sliding glass doors to balconies. Internal doors painted timber with black satin door handles
BALCONIES & TERRACES	Cool grey tile. Glass balustrade. Sliding window on top of balustrade.
AIR CON.	Ducted reverse cycle

KITCHEN, LIVING & BEDROOM

Overmount

Chrome

White tile

quartz stone

drawers

one white

White quartz stone or grey

2 PAC cabinets in white. Blum soft-close hinges &

Sliding doors - one mirror,


White painted plasterboard

Downlights & feature black

with square set ceiling

Timber laminate - Oak

rail lights to kitchen



DUSK Bathroom floor



GREY QUARTZ BENCH Kitchen



WHITE QUARTZ

BENCH - Kitchen

TIMBER LAMINATE FLOORING - OAK Kitchen, living & bed



DOOR HANDLE Internal doors



COOL GREY TILE Balcony & Terrace



WHITE GLOSS Kitchen & bathroom

WHITE CABINET

Kitchen



RAIL LIGHTING MATT BLACK Kitchen

STUDIO APARTMENTS





BATHROOM

WALL & SPLASH BACK

BENCH TOP

JOINERY UNITS

BASIN	Moulded in vanity	
BASIN MIXER	Vanity mounted - chrome	
VANITY	Wall mounted with drawers	
overhead Cabinet	Mirror cabinet overhead	
TOILET	Ceramic, back-to-wall suite	
SHOWER HEAD	Wall mounted round rain - chrome	
SHOWER SCREEN	Blade glass screen	
FLOOR TILE	Dusk grey tile	
WALL TILE	White gloss, full height	
LIGHTING	Downlights	
CEILINGS	Painted plasterboard	
ADDITIONAL	Toilet roll holder, towel rail & shower shelf	
LAUNDRY		
SINK	Single stainless steel	
SINK MIXER	Chrome	

Painted plasterboard &

STUDIO APARTMENTS

white tile



SINK MIXER TAP Kitchen



SHOWER MIXER Bathroom



IN WALL CISTERN



BASIN MIXER TAP Bathroom



SHOWER ARM Bathroom



OVERHEAD CABINET Bathroom



Bathroom

VANITY

Bathroom



TOWEL RAIL Bathroom



SHOWER SHELF Bathroom

White quartz stone TOILET White 2 PAC cupboards Bathroom





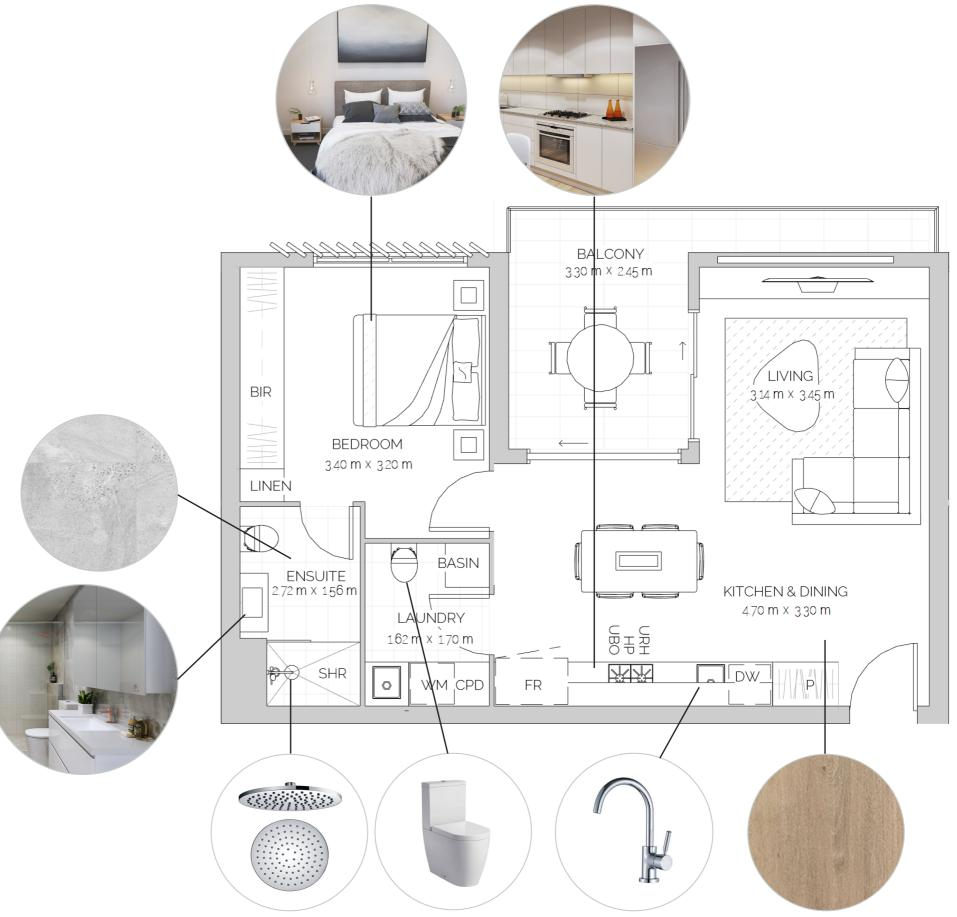
UPGRADE OPTION

Upgrade to matt black mixers, arms, shower heads, shelf and towel rail.

SOHO COLLECTION

ONE BEDROOM APARTMENTS

The Soho collection is available in studio and one bedroom apartments. Designed for modern lifestyles, selections are clean and simple, maximising space and lightness throughout.



GENERAL

WINDOWS	Double glazed. Frames in matt black
DOORS	External sliding glass doors to balconies. Internal doors painted timber with black satin door handles
BALCONIES & TERRACES	Cool grey tile. Glass balustrade
AIR CON.	Ducted reverse cycle

KITCHEN, LIVING & BEDROOM

SINK	Overmount	
SINK MIXER	Chrome	
SPLASH BACK	White tile	
BENCH TOP	White quartz stone or grey quartz stone	
JOINERY UNITS	2 PAC cabinets in white. Blum soft close hinges & drawers	
BUILT-IN-ROBES	Sliding doors - one mirror, one white	
WALLS & CEILINGS	White painted plasterboard with square set ceiling	
FLOORING	Carpet, light or dark	
LIGHTING	Downlights & feature black rail lights to kitchen	





DOOR HANDLE Internal doors



COOL GREY TILE Balcony & Terrace



GREY QUARTZ BENCH - Kitchen



TIMBER LAMINATE FLOORING - OAK Kitchen, living & dining



Kitchen

WHITE CABINET Kitchen



WHITE GLOSS Kitchen & bathroom



RAIL LIGHTING MATT BLACK Kitchen

ONE BEDROOM APARTMENTS





BATHROOMS

SINK

BACK

SINK MIXER

BENCH TOP

JOINERY UNITS

WALL & SPLASH

BASIN	Moulded in vanity	
BASIN MIXER	Vanity mounted - chrome	
VANITY	Wall mounted with drawers	
OVERHEAD CABINET	Mirror cabinet overhead	
TOILET	Ceramic, back to wall cistern	
SHOWER HEAD	Wall mounted round rain - chrome	
SHOWER SCREEN	Blade glass screen	
FLOOR TILE	Dusk grey tile	
WALL TILE	White gloss, full height	
LIGHTING	Downlights	
CEILINGS	Painted plasterboard	
ADDITIONAL	Toilet roll holder, towel rail & shower shelf	
LAUNDRY		

Single stainless steel

Painted plasterboard &

White 2 PAC cupboards

White quartz stone

Chrome

white tile



SINK MIXER TAP Kitchen



SHOWER MIXER Bathroom



IN WALL CISTERN TOILET Bathroom



BASIN MIXER TAP Bathroom



SHOWER ARM Bathroom





TOWEL RAIL Bathroom



OVERHEAD CABINET Bathroom



VANITY Bathroom

Bathroom



SHOWER SHELF Bathroom

ONE BEDROOM APARTMENTS



UPGRADE OPTION

Upgrade to matt black mixers, arms, shower heads, shelf and towel rail.

THE RIGHT **APPLIANCE FOR YOU**









OPTION 1 - INCLUDED

τεςηνικά 60ςμ

60cm gas cook top VH64WSS

60cm undermount rangehood TURS25

60cm oven VO60SS

60cm stainless steel dishwasher CSDW60SS

OPTION 2 - UPGRADE

smeg 60cm

60cm gas cook top CIR66XS3-C

60cm undermount rangehood PUM601X-C

> 60cm oven SFA561X-C

60cm stainless steel dishwasher DWA6214X-S



. ()

MIELE 60CM OPTION

65cm gas cook top KM2012G

60cm SMEG undermount rangehood PUM601X-C

60cm oven H2265B

60cm stainless steel dishwasher G4203SC

Miele






APPLIANCES



NOTE: upgrade prices available upon request

UPGRADE OPTIONS

Create a space unique to your tastes and style with numerous upgrade options abvailable for studio and one bedroom apartments.




Electron in the second second



UPGRADED JOINERY PACKAGE

CABINETRY	Upgraded kitchen cabinetry - drawers & pantry customised to	BUILT-IN SPEAKERS	Bluetooth ceiling speakers to living and balcony areas
	your kitchen design	HEATING AND COOLING	Ceiling fans to balcony area. Outdoor strip heating where applicable
LIGHTING	Integrated downlights to underside of wall		
	cabinetry		UPGRADE OPTIONS
STORAGE	Built-in entertainment wall with cabinetry	FLOORING	Add real timber hardwood flooring
ROBES	can include drawer unit,		Real timber hardwood flooring laid in herringbone style
shelves & trouser rack		FLOORING	Wool carpet to bedroom *one bedroom apartments only
NOTE: Prices are specific to each apartment & available upon request		KITCHEN	White quartz stone, penny round tile (black or white) or marble mosaic tile
		SPLASHBACK	
		BATHROOM TILES	Feature wall in penny round
		TOILET	In-wall cistern
		TAPWARE	Matt black tapware and accessories to bathrooms
		WINDOW FURNISHING	Blinds - selected range, blackout to bedroom & sheer to living




WE LOVE TO ENTERTAIN PACKAGE

SOLAR POWER




Rising electricity prices are leading more South Australians to utilise the clean energy of the sun through a solar power system for their home. High performance solar power will produce a reliable power source into the future, as well as long term financial rewards.

A limited number of units are available for purchase at Hyde Park Place. Register your interest and reserve one today to avoid disappointment and ensure your home is run on environmentaly friendly energy.





INCREASES PROPERTY VALUE



HYDE PARK PLACE

LUXURY RESIDENCES

248 Unley Road, Hyde Park South Australia 5061

www.hydeparkplace.com.au