2019 MIDYEAR UPDATE

ADA WEBSITE AND MOBILE APP **ACCESSIBILITY**



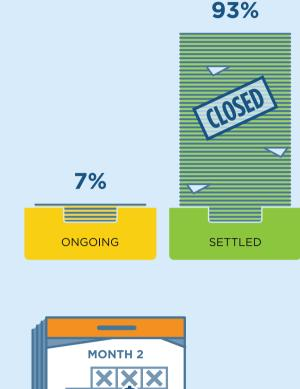
all of the Americans with Disabilities Act (ADA) website and mobile app related cases filed in Federal Court in 2019. This report highlights the numbers and trends so far this year.

ONE LAWSUIT EVERY HOUR!



2000 2019 **LAWSUITS** 2018





MONTH 7

...AND SETTLE FAST

55% of 2019 cases have already settled within 60 days

93% of 2018 cases

have already settled

MOST CASES SETTLE...

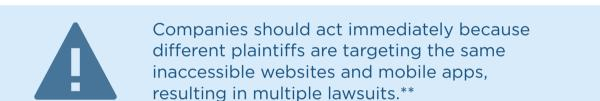
of Retail Companies listed in suits since July 31% 2017 have been sued multiple times.

MANY GET SUED MORE THAN ONCE

RETAIL COMPANIES



17% of Food Service Companies listed in suits since July 2017 have been sued multiple times.







TOP 500

INDUSTRY ACCESSIBILITY

48%

of the Internet Retailer's Top 500 list have received

website or app related to one of their brands.***

a lawsuit claiming an inaccessible

The industries that received the biggest focus in web accessibility litigation include:

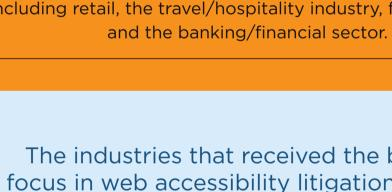
Food Service

Real Estate

Properties

Agencies and

Entertainment Self-Service & Leisure



Retail

Travel/

Hospitality



4% • Travel/Hospitality

Automotive

Insurance

1% Fuel Industry

1% Digital Media & Agencies

Telecommunications

Fitness & Wellness

3% Healthcare

1% Education

2% Other

1%

1%

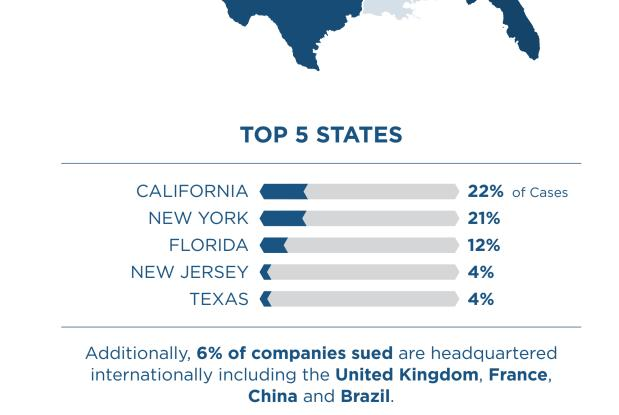
1%

<1%

2% Banking/Financial

4% Real Estate Agencies & Properties

The targeted companies are spread across the USA and have impact abroad****



Be proactive. Be prepared. Start here. Learn more contact@usablenet.com

»With a new Website Accessibility claim every hour, how do you ensure ADA compliance? **UsableNet can help.«**

Sources

video lacking proper closed captioning on websites.

* Data was collected up through June 17, 2019. ** Data reflects Federal lawsuits filed due to screen-reader incompatibility and

*** Top 500 retailers sources from the 2019 Internet Retailer report. **** Headquarters data was taken from a sample of 477 lawsuits.