

RENTAL INDEX

FEBRUARY 2020





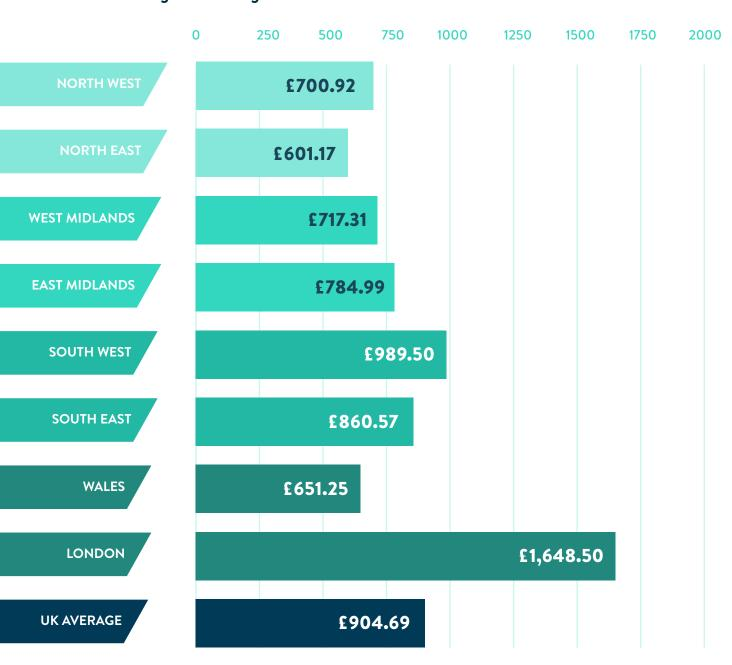
AVERAGE MONTHLY RENT

	December	January	February	2020 regional average
NORTH WEST	£682.42	£714.92	£686.91	£700.92
NORTH EAST	£587.53	£604.20	£598.15	£601.17
	• • • • • • • • • • • • • • • • • • • •		• • • • • • • • • • • • • • • •	
WEST MIDLANDS	£724.79	£713.22	£721.40	£717.31
	• • • • • • • • • • • • • • • •			
EAST MIDLANDS	£807.84	£788.17	£781.81	£784.99
		• • • • • • • • • • • • • • • • •		
SOUTH WEST	£982.95	£983.74	£995.26	£989.50
SOUTH EAST	£857.96	£851.19	£869.95	£860.57
	• • • • • • • • • • • • • • • • • • • •			• • • • • • • • • • • • • • • •
WALES	£682.07	£673.09	£629.41	£651.25
LONDON	£1,667.85	£1,668.76	£1,628.25	£1,648.50
	• • • • • • • • • • • • • • • • • • • •	• • • • • • • • • • • • • • • • • • • •		
UK AVERAGE	£ 874.18	£ 874.66	£863.89	£ 904.69



AVERAGE MONTHLY RENT

2020 regional average





AVERAGE TENANCY TERM

	December (months)	January (months)	February (months)	2020 regional average (months)
NORTH WEST	8	8	8	8
NORTH EAST	8	9	9	9
WEST MIDLANDS	10	10	9	10
EAST MIDLANDS	9	9	9	9
SOUTH WEST	9	9	9	9
SOUTH EAST	11	11	11	11
WALES	9	8	9	9
LONDON	14	13	14	14
UK AVERAGE	10	10	10	10



AVERAGE FIXED CONTRACT TERM






AVERAGE VOID PERIOD

	December (days)	January (days)	February (days)	2020 regional average (days)
NORTH WEST	22	19	18	19
NORTH EAST	24	22	24	23
WEST MIDLANDS	20	22	19	20
EAST MIDLANDS	23	19	27	23
SOUTH WEST	19	22	18	20
SOUTH EAST	21	22	18	20
WALES	-	-	-	-
LONDON	12	15	10	13
UK AVERAGE	21	20	19	20



AVERAGE VOID PERIOD

2020 regional average (days)







O AVERAGE PROPERTY AFFORDABILITY

	December	January	February	2020 regional average
NORTH WEST	3.5	3.9	4.0	3.9
NORTH EAST	4.0	4.3	4.3	4.3
WEST MIDLANDS	4.1	4.4	4.2	4.3
EAST MIDLANDS	3.8	4.1	4.0	4.0
SOUTH WEST	3.5	3.7	3.7	3.7
SOUTH EAST	3.5	3.8	3.7	3.8
WALES	4.6	4.2	4.2	4.2
LONDON	3.3	3.5	3.5	3.5
UK AVERAGE	3.8	4.0	3.9	4.0



O AVERAGE PROPERTY AFFORDABILITY







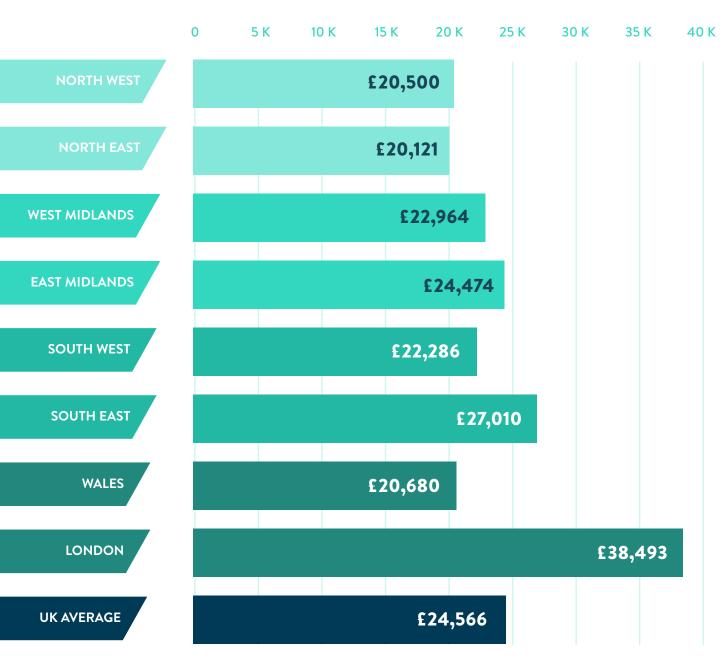
O AVERAGE TENANT INCOME

	December	January	February	2020 regional average
NORTH WEST	£18,563	£19,557.12	£21,442.18	£20,500
NORTH EAST	£18,196	£19,383.63	£20,858.61	£20,121
WEST MIDLANDS	£23,128	£22,618.34	£23,309.52	£22,964
EAST MIDLANDS	£23,008	£24,806.37	£24,142.41	£24,474
SOUTH WEST	£21,704	£22,613.26	£21,958.45	£22,286
SOUTH EAST	£25,188	£27,368.16	£26,651.25	£27,010
WALES	£24,409	£19,618.78	£21,741.05	£20,680
LONDON	£34,724	£37,617.30	£39,368.76	£38,493
UK AVERAGE	£23,615	£24,198	£24,934	£24,566



O AVERAGE TENANT INCOME







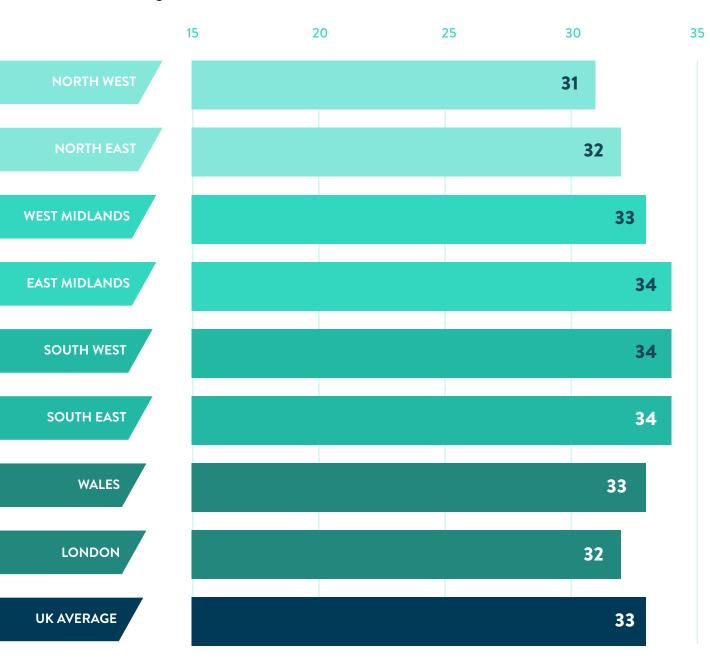
O AVERAGE TENANT AGE

	December (years)	January (years)	February (years)	2020 regional average (years)
NORTH WEST	32	32	32	31
NORTH EAST	34	33	34	32
WEST MIDLANDS	34	34	32	33
EAST MIDLANDS	34	36	34	34
SOUTH WEST	34	33	35	34
SOUTH EAST	34	35	34	34
WALES	36	35	34	33
LONDON	32	32	32	32
UK AVERAGE	34	34	34	33



O AVERAGE AGE







goodlord

goodlord.co 020 3198 2060