

SCULTURED STONE.

A BORAL® Brand



EXCELLENCE FROM TRADITION. LEGACY FROM INNOVATION.

For more than half a century, Cultured Stone[®] has produced premium manufactured stone veneer, created by the finest master craftsman. As we embrace the strong practices of excellence and artistry that define our heritage, we look ahead to create solutions that offer greater flexibility in design, meeting the design needs of today, and tomorrow.

Eleanor Roosevelt once said, "The future belongs to those who believe in the beauty of their dreams." We believe in offering products that help you achieve your dreams, beautifully.


You are not just a building professional, and these are not just products. You are a visionary, and these are the tools with which you are able to shape your future. Bring incomparable design to reality through the finest manufactured stone veneer available in the industry. The past has shaped us, but the future is ours to define.



SCULPTED ASHLAR

IGHT LENGTH THICKNESS CORNER RETURNS 4" – 7 ¾" 5 ½" – 20 ½" 1" – 2" 4", 7", 10"








PRO-FIT® TERRAIN™ LEDGESTONE















PRO-FIT® MODERA[™] LEDGESTONE

CORNER RETURNS 4", 8", 12"



PRO-FIT® Ledgestone













PRO-FIT[®] ALPINE LEDGESTONE








Black Rundle Pro-Fit Alpine Ledgestone tight-fitted mortar joints



Chardonnay Pro-Fit Alpine Ledgestone tight-fitted mortar joints


















	HEIGHT	LENGTH	THICKNESS	CORNER RETURNS
			1 1/2"	
314			1 1/2"	
514			1 1/2"	3", 10"
522			1 1/2"	3", 10"
822	8"	22"	1 1/2"	3". 10"

PLEASE NOTE: EACH SIZE IS SOLD SEPARATELY. MULTIPLE SIZES ARE SHOWN


HEWN STONE[™]







CORAL STONE












CAST-FIT®

SIZE	HEIGHT	LENGTH	THICKNESS	CORNER RETURNS
8" x 16"		15%"		35%", 91%"





TEXTURED CAST-FIT®

COUNTRY LEDGESTONE

HEIGHT LENGTH THICKNESS CORNER RETURN 1½° – 6½° 4¼° – 22° 1½° – 2¾° 4° – 12°







Black Rundle Country Ledgestone tight-fitted mortar joints





































SOUTHERN Ledgestone

HEGKIT LEVCTH Y-29' Y-2'H' 4'-12' Aspen Southern Ledgestone 1/2' mortar joins



















A FIRST IMPRESSION SET IN STONE.

Remember how you felt the first time you walked into your dream home? That excitement and pride never goes away when you enhance the exterior of your home with our Cultured Stone veneers. Whether pulling into your driveway or catching a parting glimpse in the rearview mirror, the character and charm of a Cultured Stone exterior makes a bold and lasting impression. Realtors call it "curb appeal." You'll call it utter perfection.



DRESSED Fiel<u>dstone</u>

HEIGHT LENGTH THICKNESS CORNER RETURNS 2 1/2* - 14* 4* - 22* 1 1/4* - 2 1%* 4* - 12*



Bucks County Dressed Fieldstone 1/2" mortar joints



Chardonnay Dressed Fieldstone 1/2" mortar joints









Chardonnay Country Ledgestone and Dressed Fieldstone Blend

BLEND TO MIX, MATCH AND MESMERIZE.

The menu of color choices in our Country Ledgestone and Southern Ledgestone textures were made to pair beautifully with our Dressed Fieldstone. The resulting blends—in whatever proportion you deem perfect—create something truly enticing that accentuates any setting or surface. Better still, they were all thoughtfully designed to complement everything from stucco and brick to wood and vinyl.









Castal Egg 1/2" mortar jainta







DEL MARE LEDGESTONE®

CORNER RETURNS 4" – 12"


1-1-5		1
J. D. D. And		
1	L DED	10
	4.1.200	の一様
The second		and the second
Burnt Ochre Del Mare Ledgestone 1/2" mortar joints		



CELEBRATING

THE SPACES IN BETWEEN.

While our gorgeous Cultured Stone veneers tend to be the center of attention, it's often the grouting styles in between that can really make a difference. Creating the right mortar joint for a project is a matter of choosing not only the perfect color, but also the right width—a choice that naturally affects the total square footage. And while a standard mortar joint is typically 1/2" in width, some stone textures allow for a dry stacked, tight-fitted joint to achieve a clean, tailored appearance.






ANCIENT VILLA LEDGESTONE™

CORNER RETURNS 4" – 12"





Sevilla[™] Ancient Villa Ledgestone 1/2" mortar joints





Umber Creek Ancient Villa Ledgestone Overgrouted Mortar Joints

A PAST REMEMBERED.

A FUTURE IMAGINED.

Historically, artisan stonework has been used to dramatically define indoor settings—from prominent stacked-stone hearths to meticulously crafted mosaic floors. With Cultured Stone veneers, an exciting new era comes to life inside the home with cleverly designed interior creations that transform simple backsplashes, accent walls, columns and fireplaces into stunning works of timeless art.









COBBLEFIELD®
















LIMESTONE





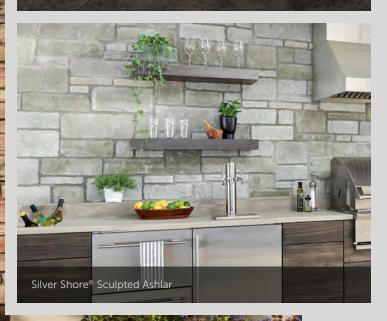
Golden Buckeye Limestone 1/2" mortar joints











FALL IN LOVE WITH OUTDOOR LIVING.

If home is where the heart is, your outdoor space is where the real love affair is waiting to unfold. Think of it — a canvas of possibilities waiting to be designed and enjoyed with a gorgeous stone fireplace, a dramatic fountain or even an entire outdoor room. With Cultured Stone veneers serving as the backdrop, even the simplest outdoor activities become unforgettable moments all day long and deep into a moonlit night.





EUROPEAN CASTLE STONE

		A CALLER AND
		The second se
Chardonnay Euronoan Castle Stone in u su		

Chardonnay European Castle Stone tight-fitted mortar joint



ROCKFACE

T LENGTH THICKNESS CORNER RET 2" 4" – 16" 1" – 2 %" 7" – 11 ¾"



LENGTH 20", 24" CORNER RETURNS 4 ¼", 8 ¼", 12 ¼"












RIVER ROCK





Lakeshore River Rock 1/2" mortar joints






STREAM STONE

HT LENGTH THICKNESS CO 12" 2" – 12" 1 ½" – 3 ½" 4"

CORNER RETURNS 4" – 9 ¼"







CULTURED BRICK® VENEER

	HEIGHT	LENGTH	THICKNESS	CORNER RETURNS
Used Brick		71/8" - 81/8"		4", 8"
Handmade Brick		8¾16"		35/8", 81/4"










CREATING THE ULTIMATE IMPULSE BUY.

Today's savvy consumer wants more than a product when they're out shopping—they also want a memorable experience. With Cultured Stone veneers, a storefront, restaurant or hotel is sending a subtle but significant message about what their patrons can expect the moment they step inside. From chic and sophisticated to warm and inviting, Cultured Stone exteriors communicate just how special the interior experience will be.







CULTURED TRANSITIONS™

PERFECTION IS IN THE DETAILS.

Cultured Transitions, the new home for our everevolving collection of unique trim and accessories, adds even more beauty and functionality to the home or business. Everything you need to complete each project is in one convenient collection. From unique capstones and trim to elegant electrical boxes, our selection of timeless accents will add both style and protection to any commercial or residential façade.

Intaglio Cast-Fit Watertable Sill // Intaglio Pro-Fit Modera Ledgestone

CULTURED TRANSITIONS

ARCHITECTURAL

STONE TRIM

ELECTRICAL BOX: LARGE LIGHT FIXTURE Gray (shown), Nightfall™ Sable, Taupe 9 ½" x 15" x 1 ¾"



KEYSTONE Champagne, Gray, Nightfall™, Sable, Taupe (shown) 5 ½" x 8" x 10" x 1 7/8"



ELECTRICAL BOX: STANDARD LIGHT FIXTURE Gray, Nightfall™, Sable (shown), Taupe 8" x 10" x 1 ¾"



TRIM STONE Champagne, Gray (shown), Nightfall™, Sable, Taupe 6" x 8" x 1 7/8"



ELECTRICAL BOX: SINGLE RECEPTACLE Gray, Nightfall™, Sable, Taupe (shown) 6" x 8" x 1 3/4



TUSCAN LINTEL Champagne, Gray, Nightfall™, Sable (shown), Taupe





6" x 22" x 2 ∛s"





CAST-FIT® WATERTABLE/SILL Carbon (shown), French Gray™, Intaglio, Parchment™, Vellum 2 ¹/2" x 18" x 3"



FLAGSTONE PIER CAP Champagne (shown), Gray, Nightfall™, Sable, Taupe 24" x 24", 32" x 32" 2 1/2" – 4 1/2" thickness at peak



FLAGSTONE SLOPED WALL CAP Champagne, Gray, Nightfall™, Sable (shown), Taupe 12" x 20", 16" x 20" 2" – 2 ¾" thickness at peak

FLAT TEXTURED CAPSTONES* Champagne, Gray (shown), Nightfall™, Sable, Taupe 10" x 20", 12" x 20" 2" thickness




HEARTHSTONE Blond, Chardonnay (shown), Cream, Gray, Marsh, Nightfall™, Sable 19" x 20" x 1 ³/4"

CULTURED TRANSITIONS

CAPSTONES & **HEARTHSTONES**

TRIM AND CAPSTONE COLORS



CAST-FIT® WATERTABLE/SILL COLORS



Intaglio



Carbon

Parchment

HEARTHSTONE COLORS

Sable



Dimensions listed are nominal. Please check the actual product size to ensure the right fit for your application.

Note: Flat Textured Capstones can be used for fireplace hearths. Hearthstones are not suitable for foot traffic.

COORDINATING COLOR GUIDE

	ACCESSORIES	HEARTHSTONES		ACCESSORIES	HEARTHSTONES
ANCIENT VILLA LEDGESTONE" CHIANTI	FRENCH GRAY™, TAUPE	BLOND, MARSH	DEL MARE LEDGESTONE® BLACK ISLE™	NIGHTFALL™	GRAY. NIGHTFALL™
PALISADES	CARBON, FRENCH GRAY [™] , GRAY, SABLE, TAUPE	GRAY, MARSH, SABLE	BURNT OCHRE	FRENCH GRAY™, SABLE, TAUPE	BLOND, MARSH, SABLE
EVILLA ^{TN}	FRENCH GRAY™, SABLE, TAUPE	CHARDONNAY, MARSH, SABLE	PALERMO	FRENCH GRAY™, SABLE, TAUPE	BLOND, MARSH, SABLE
DLSTICE	FRENCH GRAY™, GRAY, TAUPE	GRAY, MARSH	DRESSED FIELDSTONE		
MBER CREEK	NIGHTFALL™, SABLE, TAUPE	MARSH, NIGHTFALL™, SABLE	ASPEN	FRENCH GRAY™, TAUPE	GRAY, MARSH
AST-FIT®			BUCKS COUNTY	FRENCH GRAY™, GRAY, TAUPE	GRAY, MARSH
ARBON	CARBON, GRAY, INTAGLIO	GRAY	CHARDONNAY	FRENCH GRAY™, TAUPE	CHARDONNAY, MARSH
RENCH GRAY™	FRENCH GRAY™, TAUPE	MARSH	ECHO RIDGE®	CARBON, GRAY, INTAGLIO,	GRAY, NIGHTFALL™
ARCHMENT™	CHAMPAGNE, PARCHMENT™	CREAM		NIGHTFALL™	
ULTURED [®] BRICK [®]			SEVILLA™	FRENCH GRAY™, SABLE, TAUPE	CHARDONNAY, MARSH, SABLE
NTIQUE RED USED BRICK	FRENCH GRAY™, TAUPE	CHARDONNAY, MARSH	WOLF CREEK®	FRENCH GRAY™, NIGHTFALL™,	MARSH, NIGHTFALL [™] , SABLE
GH DESERT USED BRICK	FRENCH GRAY™, TAUPE	CHARDONNAY, MARSH		SABLE, TAUPE	
	FRENCH GRAY™, TAUPE	CHARDONNAY, MARSH	DRYSTACK LEDGESTONE PAN	EL	
ANDMADE BRICK		CDAY	HIGH PLAINS™	CHAMPAGNE, PARCHMENT™	CREAM
RBON HANDMADE BRICK	CARBON, GRAY, INTAGLIO	GRAY	MELROSE™	CHAMPAGNE, PARCHMENT™ TAUPE	CREAM
OROCCAN SAND ANDMADE BRICK	FRENCH GRAY™, TAUPE	CHARDONNAY, MARSH	RUBICON™	GRAY, NIGHTFALL™	GRAY, NIGHTFALL™
TANIUM™	FRENCH GRAY™, TAUPE	CHARDONNAY, MARSH	EUROPEAN CASTLE STONE		
ANDMADE BRICK			BUCKS COUNTY	FRENCH GRAY™, GRAY, TAUPE	GRAY, MARSH
OBBLEFIELD®			CHARDONNAY	FRENCH GRAY™, TAUPE	CHARDONNAY, MARSH
HARDONNAY	FRENCH GRAY™, TAUPE	CHARDONNAY, MARSH	HEWN STONE		
ESERT BLEND®	FRENCH GRAY™, SABLE, TAUPE	BLOND, MARSH, SABLE	ARCTIC	CHAMPAGNE	CREAM
CHO RIDGE®	CARBON, GRAY, INTAGLIO, NIGHTFALL™	GRAY, NIGHTFALL™	FOUNDATION	VELLUM	CREAM
RAY	GRAY, INTAGLIO	GRAY	SPAN	CARBON, FRENCH GRAY™	GRAY
AN FRANCISCO	FRENCH GRAY™, GRAY.	GRAY, NIGHTFALL™	TALUS	CARBON, INTAGLIO, VELLUM	CREAM, MARSH
	NIGHTFALL™, TAUPE		LIMESTONE		
EXAS CREAM	CHAMPAGNE, PARCHMENT™	CREAM	BUCKS COUNTY	FRENCH GRAY™, GRAY, TAUPE	GRAY, MARSH
ORAL STONE			CHARDONNAY	FRENCH GRAY™, TAUPE	CHARDONNAY, MARSH
DSSIL REEF	CHAMPAGNE, PARCHMENT™	CREAM	GOLDEN BUCKEYE	TAUPE	MARSH
OUNTRY LEDGESTONE			SUEDE	FRENCH GRAY™, GRAY, INTAGLIO, TAUPE	GRAY, MARSH
SHFALL	FRENCH GRAY™, GRAY, INTAGLIO, TAUPE	GRAY, MARSH	OLD COUNTRY FIELDSTONE		
SPEN	FRENCH GRAY™, TAUPE	GRAY, MARSH	CHARDONNAY	FRENCH GRAY™, TAUPE	CHARDONNAY, MARSH
ACK RUNDLE	GRAY, NIGHTFALL*	GRAY, NIGHTFALL*	COASTAL FOG	CHAMPAGNE, PARCHMENT™,	BLOND, CREAM, MARSH
JCKS COUNTY	FRENCH GRAY™, GRAY, TAUPE	GRAY, MARSH		TAUPE	
ARAMEL	FRENCH GRAY [™] , TAUPE	BLOND, MARSH	ECHO RIDGE®	CARBON, GRAY, INTAGLIO, NIGHTFALL™	GRAY, NIGHTFALL™
HARDONNAY	FRENCH GRAY", TAUPE	CHARDONNAY, MARSH	TUDOR	GRAY, NIGHTFALL™	GRAY, NIGHTFALL™
CHO RIDGE®	CARBON, GRAY, INTAGLIO,	GRAY, NIGHTFALL™	PRO-FIT® ALPINE LEDGESTONE		
	NIGHTFALL [™]		BLACK MOUNTAIN®	GRAY, INTAGLIO, NIGHTFALL™	GRAY. NIGHTFALL™
JCALYPTUS	FRENCH GRAY™, GRAY, TAUPE	CHARDONNAY, MARSH	BLACK RUNDLE	GRAY, NIGHTFALL™	GRAY, NIGHTFALL™
RAND MESA	TAUPE	MARSH	CHARDONNAY	FRENCH GRAY™, TAUPE	CHARDONNAY, MARSH
UNNISON™	GRAY, NIGHTFALL™	GRAY, NIGHTFALL™	DARK RIDGE™	GRAY, NIGHTFALL™	GRAY, NIGHTFALL™
OJAVE	FRENCH GRAY™, TAUPE	BLOND, MARSH	ECHO RIDGE®	CARBON, GRAY, INTAGLIO,	GRAY, NIGHTFALL™
ED ROCK	FRENCH GRAY™, TAUPE	CHARDONNAY, MARSH		NIGHTFALL™	
VILLA™	FRENCH GRAY™, SABLE, TAUPE	CHARDONNAY, MARSH, SABLE	SUMMIT PEAK	FRENCH GRAY™, TAUPE, VELLUM	GRAY, MARSH
YLINE	FRENCH GRAY™, GRAY, INTAGLIO, TAUPE	GRAY, MARSH	PHEASANT	CARBON, GRAY	GRAY
MBER CREEK	FRENCH GRAY™, NIGHTFALL™, SABLE, TAUPE	MARSH, NIGHTFALL™, SABLE	UMBER CREEK	FRENCH GRAY™, NIGHTFALL™, SABLE, TAUPE	MARSH, NIGHTFALL [™] , SABLE
	CHAMPAGNE. PARCHMENT™	CDEAM	WINTERHAVEN™	CHAMPAGNE, PARCHMENT™, VELLUM	CREAM
/HEATON™	, .	CREAM		, LEON	
/HITE OAK	CHAMPAGNE, PARCHMENT™	CILCAM			

Source	Guide	45
--------	-------	----

		HEIGHT	LENGTH	THICKNESS	CORNER RETURNS
ASHLAR					
CAST-FIT® 8" x 16"		7 5/8"	15 5/8"	1 1/2"	3 5/8", 9 1/8"
CAST-FIT® 12" x 24"		11 5/8"	23 5/8"	1 1/2"	3 5/8", 11 5/8"
TEXTURED CAST-FIT® 12	x 24"	11 ⁵ /8"	23 5/8"	1 1/2"	4", 12"
BRICK					
HANDMADE CULTURED B	RICK®	2 3/4"	8 3/16"	3/4"	3 5/8", 8 1/4"
USED BRICK		2 3/8" - 2 5/8"	$7 \ ^{7}/_{8}$ " - $8 \ ^{1}/_{8}$ "	3/4"	4", 8"
FIELD					
DRESSED FIELDSTONE		2 1/2" - 14"	4" - 22"	1 1/4" - 2 5/8"	4" - 12"
OLD COUNTRY FIELDSTO	NE	1 1/2" - 10"	$4" - 16 \frac{1}{2}"$	1" - 2 5/8"	4" - 12"
LEDGE					
ANCIENT VILLA LEDGEST	ONETM	2" - 12"	5" - 16"	$1 \frac{1}{4} - 1 \frac{3}{4}$	4" - 12"
COUNTRY LEDGESTONE		$1 \frac{1}{2} - 6 \frac{1}{2}$	4 1/4" - 22"	1 1/8" - 2 3/8"	4" - 12"
DEL MARE LEDGESTONE®		$1" - 9 ^{1/4}$ "	4 1/2" - 16"	3/4" - 1 $3/4$ "	4" - 12"
DRYSTACK LEDGESTONE	PANEL	6"	20", 24"	1" - 2 ¹ / ₂ "	4 1/4", 8 1/4", 12 1/4"
PRO-FIT® ALPINE LEDGES	STONE	4"	8", 12", 20"	$^{3}/_{4}$ " - 2 $^{1}/_{4}$ "	4", 8", 12"
PRO-FIT® LEDGESTONE		4"	8", 12", 20"	$1/2^{*} - 1 1/2^{*}$	4", 8", 12"
PRO-FIT [®] MODERA [™] LED	GESTONE	4"	8", 12", 20"	3/4", 1 1/4", 1 3/4"	4", 8", 12"
PRO-FIT® TERRAIN™ LED	GESTONE	4"	8", 12", 20"	³ /4", 1 ¹ /4", 1 ³ /4"	4", 8", 12"
SOUTHERN LEDGESTONE		¹ / ₂ " - 6"	4" - 20"	1" - 2 5/8"	4" - 12"


	HEIGHT	LENGTH	THICKNESS	CORNER RETURNS
RANDOM ASHLAR				
COBBLEFIELD®	2" - 8"	4" - 20"	1" - 2 5/8"	3" - 12"
CORAL STONE	4" - 12"	4" - 16"	$1" - 1 \frac{1}{4}"$	2 ¹ / ₂ " - 8 ¹ / ₂ "
EUROPEAN CASTLE STONE	2" - 12"	4" - 16"	$1^{3}/s^{*} - 1^{5}/s^{*}$	4" - 12"
HEWN STONE TM 308	3"	8"	1 1/2"	3", 7"
HEWN STONE™ 314	3"	14"	1 1/2"	3", 7"
HEWN STONE™ 514	5*	14"	1 1/2"	3", 10"
HEWN STONE [™] 522	5"	22"	1 1/2"	3", 10"
HEWN STONE [™] 822	8*	22*	1 1/2"	3", 10"
LIMESTONE	1 1/4" - 6"	$4^{*} - 16^{-3}/_{4}^{*}$	$1 \frac{1}{2} - 2 \frac{5}{8}$	4" - 11"
ROCKFACE	4" - 12"	4" - 16"	1" - 2 5/8"	7° - 11 3/4°
SCULPTED ASHLAR	$2 \frac{1}{4} - 7 \frac{3}{4}$	$5^{1/2} - 20^{1/2}$	1" - 2"	4", 7", 10"
ROUNDED				
RIVER ROCK	2" - 14"	2" - 14"	1" - 2 5/8"	3" - 12"
STREAM STONE	2" - 12"	2" - 12"	1 1/2" - 3 1/2"	4" - 9 1/4"

*These are all nominal dimensions and ranges. Actual dimensions may vary

STONE VENEER DIMENSIONS*


	ACCESSORIES	HEARTHSTONES		ACCESSORIES	HEARTHSTONES
PRO-FIT® LEDGESTONE			SOUTHERN LEDGESTONE		
AUTUMN	FRENCH GRAY™, TAUPE	BLOND, MARSH	ASPEN	FRENCH GRAY™, TAUPE	GRAY, MARSH
GRAY	GRAY, INTAGLIO	GRAY	BUCKS COUNTY	FRENCH GRAY™, GRAY, TAUPE	GRAY, MARSH
MOJAVE	FRENCH GRAY™, TAUPE	BLOND, MARSH	CHARDONNAY	FRENCH GRAY™, TAUPE	CHARDONNAY, MARSH
PLATINUM	CHAMPAGNE, GRAY, PARCHMENT™	CREAM, GRAY	ECHO RIDGE®	CARBON, GRAY, INTAGLIO, NIGHTFALL™	GRAY, NIGHTFALL™
SHALE	FRENCH GRAY™, GRAY, INTAGLIO, TAUPE	GRAY, MARSH	FOG	GRAY, TAUPE	CREAM, GRAY
			GRAY	GRAY, INTAGLIO	GRAY
SOUTHWEST BLEND	CHAMPAGNE, PARCHMENT™	CREAM, BLOND	RUSTIC	TAUPE	BLOND, MARSH
PRO-FIT [®] MODERA LEDGEST	ONE		WOLF CREEK®	FRENCH GRAY™, NIGHTFALL™, SABLE, TAUPE	MARSH, NIGHTFALL™, SABLE
CARBON	CARBON	GRAY, NIGHTFALL™	SCULPTED ASHLAR		
INTAGLIO	INTAGLIO	GRAY, MARSH	ECHO RIDGE®	CARBON, GRAY, INTAGLIO,	GRAY, NIGHTFALL™
VELLUM	VELLUM	CREAM		NIGHTFALL™	
PRO-FIT® TERRAIN™ LEDGES	TONE		SILVER SHORE	CHAMPAGNE, VELLUM	CREAM
ARCADIA	CARBON, GRAY	GRAY	GROUSE	CHAMPAGNE, VELLUM, TAUPE, FRENCH GRAY™	CREAM, MARSH
ARCTIC	CHAMPAGNE	CREAM	FERROUS		NUCUTEALL CADLE
ETHOS	INTAGLIO	CREAM, MARSH		CARBON, NIGHTFALL™, SABLE	NIGHTFALL, SABLE
TREK	NIGHTFALL™	NIGHTFALL™	STREAM STONE		
RIVER ROCK			SPRING	GRAY, TAUPE	GRAY, MARSH
EARTH BLEND	TAUPE	BLOND, MARSH	SUMMER	CHAMPAGNE, TAUPE	BLOND, MARSH
LAKE TAHOE	GRAY, TAUPE	GRAY	TEXTURED CAST-FIT®		
LAKESHORE	TAUPE	BLOND, CREAM, MARSH	STANHOPE [™]	GRAY, FRENCH GRAY™, SABLE	GRAY, SABLE
ROCKFACE					
BUCKS COUNTY	FRENCH GRAY™, GRAY, TAUPE	GRAY, MARSH			

We've designed our Cultured Transitions[™] architectural accents to complement our textures and colors beautifully. Use the chart below as a guide to selecting the architectural accents that best harmonize with the Cultured Stone veneer products you have chosen.





We strive to meet today's building needs without compromising the future. Cultured Stone veneers are designed to not only beautify spaces but also take care of our shared environment along the way. To that end, our closed-loop recycling system allows us to reuse water during manufacturing, which proves especially important in California's drought-prone environment. Cultured Stone veneer products contain an average of 58% recycled content.











Underwriters Laboratories

FROM CHESTER TO NAPA. (AND EVERYWHERE IN BETWEEN.)

While the heart of Cultured Stone operations can be found in Roswell, Georgia, the lungs that breathe life into our work can be found in our two plants. Strategic locations in Napa, California, and Chester, South Carolina, have allowed us to create one of the largest distribution footprints in the US and Canada and globally into Europe, Asia and Australia. For the builders who rely on easy access to our materials, this convenient presence provides an invaluable resource.

The skilled hands of our masters at both plants make it possible for Cultured Stone to offer quality stone products that are proudly made in America.

WARRANTY

50-YEAR TRANSFERRABLE EXPRESS LIMITED WARRANTY

Cultured Stone[®] manufactured stone veneer products carry a 50-year transferrable express limited warranty subject to the terms of the warranty. The warranty is limited, in manufacturer's sole discretion, to either (i) repair or replacement of covered, nonconforming products or (ii) a refund of the price paid for such products. Labor costs for removal or installation of such products are not covered under the warranty. The warranty may be transferred to subsequent purchasers of the applicable home or building subject to the transferability and coverage terms set forth within the warranty. Complete warranty information is available on request.

INSTALLATION

Cultured Stone veneer can be used on most structurally sound wall surfaces. It is light weight and quick adhesion allows for fast, easy installation without additional footings or wall ties. Each piece of Cultured Stone veneer is applied individually with Type N or Type S mortar and attaches permanently to the wall surface

BE SURE TO READ THE CULTURED STONE FULL DETAILED INSTALLATION INSTRUCTIONS. GET A COPY FROM YOUR CULTURED STONE® DEALER, AT WWW.CULTUREDSTONE.COM OR BY CALLING 1.800.255.1727.

THE NATIONAL CONCRETE MASONRY ASSOCIATION OFFERS A WEALTH OF INFORMATION AT WWW.MASONRYVENEER.COM.

MAINTENANCE

Cultured Stone and Cultured Brick veneers are virtually maintenance-free. If required, lightly wash to remove dust or dirt. Do not sandblast or wash with acid, abrasives or hi-pressure water. Damaged or graffiti-marred stones can be removed and replaced with matching materials.

TECHNICAL DATA

Cultured Stone products are engineered to meet or exceed the specifications set by building code officials.

Unit Weight is approximately 8-12 lb/ft² (39-58 kg/m²) but not more than 15 lb/ft² (72 kg/m²)

Thickness 1 3/4" average. May vary depending on choice of texture.

Colorfast Colors become an integral part of the stone during casting. Existing applications show no undesirable change in color after years of weathering.

Noncombustible/Surface Burning Characteristics

UL tested and listed. Cultured Stone products tested out with zero flame spread, zero smoke development.

Technical Support Complete copies of Cultured Stone research reports, approvals, tests, listings or acceptances conducted by independent testing agencies are available on request. Cultured Stone products meet or exceed all ICC-ES Acceptance Criteria #51. requirements for pre-case stone veneer.

Other manufacturers who claim to produce equivalent products should be asked to provide documentation of claims.

^{*}See actual warranty at www.culturedstone.com. Overhead, horizontal or sloped applications are not included in our building code evaluation reports or acceptances. These applications often require special approval/inspections by local building inspectors. Contact your architect or engineer for assistance designing these installations.

"We are over 115 years old and the oldest brick and block manufacturer in the Pacific Northwest. Cultured Stone is a great addition to our product line. We have been partners for 35 years."

Bill Houlahan, Jr., Mutual Materials, Bellevue, WA

As Press

1.200 3

5-1-20

"Architects have leaned on us for many years to help fulfill their vision for their customer, time and time again, we get that done with Cultured Stone"."

Doug McCall, OldcastleCoastal, Tamp

16

to 199 Her

in I

"Cultured Stone prides itself on the manufacturing process, the coloring process." Nick Ridge, Mason Steel, Cleveland, OH

"We were part of the growth of an industry. When we started, there was not even a product category for manufactured stone, and now it's fully established."

Shareshare Desser

Constant Orall In Car

Keith Polster, Mason Steel, Cleveland, OH

Left to right: Doug McCall, OldcastleCoastal; Nick Ridge, Mason Steel; Kyle Destree, Brock White; Bill Houlahan, Mutual Materials; Rob Rosson, Mutual Materials; Dennis Ehlert, Brock White; Patrick Knapik, OldcastleCoastal; Gordon Strout, Insteine; Keith Polster, Mason Steel

WE ARE CULTURED STONE

Born from great partnerships, Cultured Stone is a family affair. Rooted in our commitment to quality, a longstanding history of working closely with distributing partners, developing new products, textures and colors together - from the Southeast to the Pacific Northwest, we are Cultured Stone.

"Innovation. New products. Just phenomenal."

Gordon Strout, Instone, Millstone Township, NJ



SCULTURED STONE.

ORIGINALITY NEVER GOES OUT OF STYLE.

From cast to model, the entire Cultured Stone veneer production process is very much hands-on-down to the trademark CSV[®] (Cultured Stone Veneer) stamp that has been hand-applied since 1962, to each and every stone we craft. Only genuine Cultured Stone products have a CSV[®] indicia embossed on the edge, guaranteeing that you're getting the original, proven and preferred brand. After all, a master's touch is all in the detail.

Explore the endless possibilities of building with Cultured Stone veneer products by visiting our website at www.culturedstone.com. For more detailed information, please call 1.800.255.1727.





The product colors you see are as accurate as current photography and printing techniques allow. We suggest you look at product samples before you select colors.