

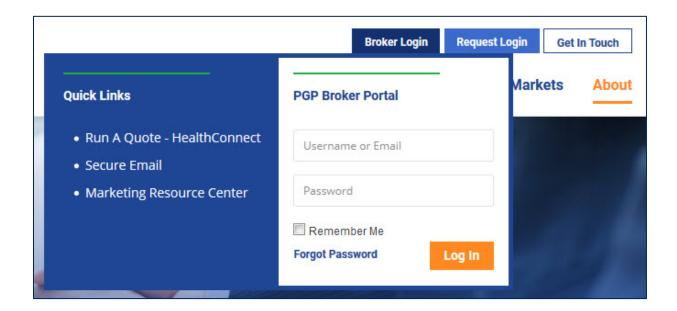
# **Professional Group Plans New Website**

## **Broker Portal Overview**

#### **Login**

You will continue to login with your existing User ID and Password through the Broker Login link in the top right corner of the site.

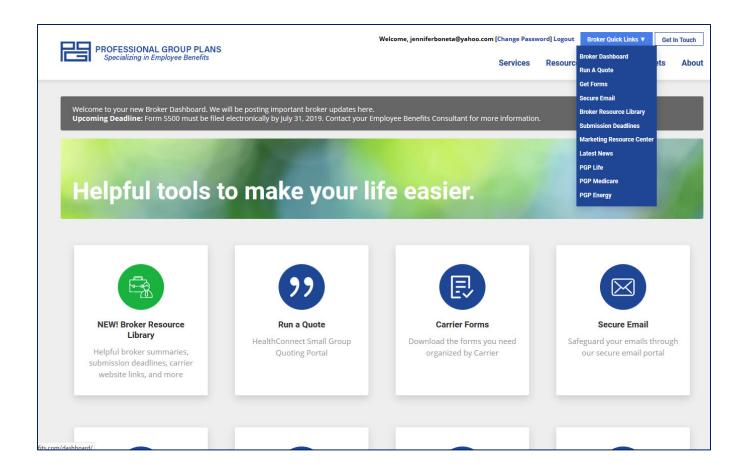
- When you scroll over the Broker Login link you will see a drop down menu with the option to Login to the PGP Broker Portal (use existing ID and Password for the PGP Website) or you can access one of the Quick Links to Login to HealthConnect, Secure email, or the PGP Marketing Resource Center.
- Please note the PGP Broker Portal, HealthConnect, Secure Email and the PGP Marketing Resource
  Center all have separate Logins. You will continue to use your existing logins for each of these portals.





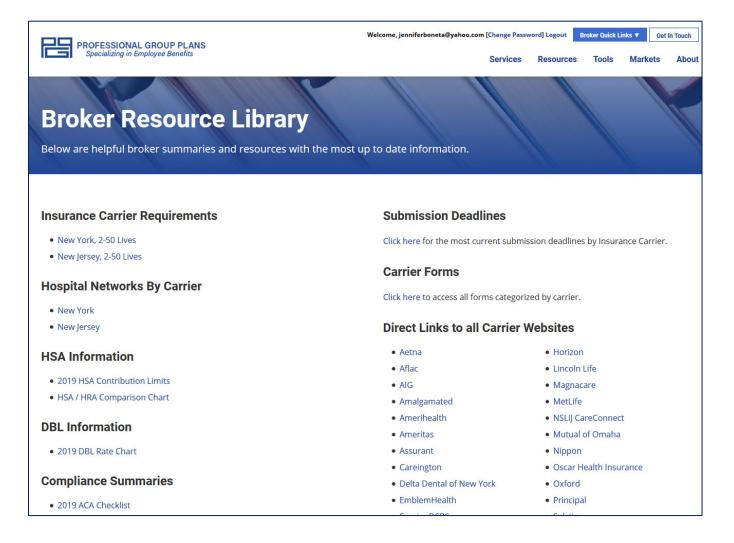
#### **New Broker Dashboard**

- After logging in you will see the new Broker Dashboard shown below. You will be able to access all of the information you need from the dashboard links.
- You will also see a Broker Quick Links drop down menu in the top right corner of the screen while you are logged in.
- At the top of the Broker Dashboard we will be posting important Broker Updates in the grey box.
- We have also created a new Broker Resource Library (screenshot on next page) where you can access Small Group Carrier Requirements, In-Network Hospitals by Carrier, Submission Deadlines, Carrier Website Links, and more.





### **New Broker Resource Library**



#### **Enhanced Latest News Section**

Going forward our Latest New Section will include the following News Categories so you can easily find the information you need.

- PGP Email Communications
   (Each time we send an email communication we will also post a copy here so you can always find what you need in one place)
- Carrier News
- Compliance News
- Latest News
- Media News Coverage
- NAHU Updates
- PGP Partner News

