

Submittal Data

PROJECT:	Hurley Engineering Web Design Assist	UNIT TAG:	BP-1	QUANTITY:	1
		TYPE OF SERVICE:	Domestic Water		
REPRESENTATIVE:	Hurley Engineering Company	SUBMITTED BY:	Devin Carle-Hurley Engineering	DATE:	
ENGINEER:	To Be Determined	APPROVED BY:		DATE:	
CONTRACTOR:	To Be Determined	ORDER NO .:	800-861-7122	DATE:	



Product photo could vary from the actual product

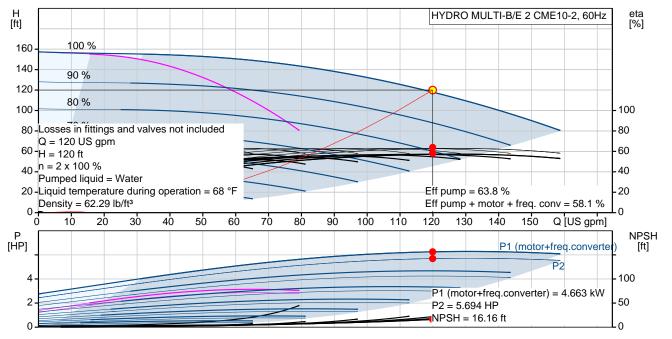
HYDRO MULTI-B/E 2 CME10-2

Booster systems with frequency-controlled pumps



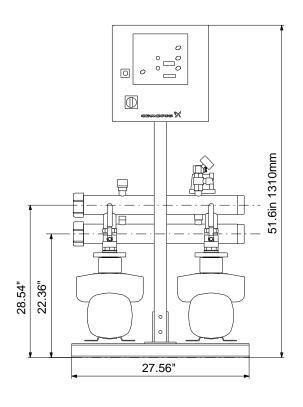
MUMLEY ENGINEERING Manufacturers representatives

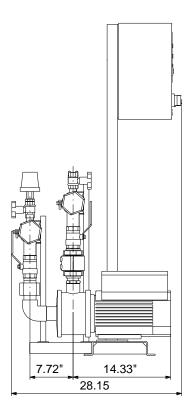
Conditions of Service		Pump Data	Motor Data		
Flow: Head: Efficiency: Liquid: Temperature: NPSH required: Viscosity: Specific Gravity:	120 US gpm 120 ft 58.1 % Water 68 °F 16.16 ft 1.000	Maximum operating pressure: Liquid temperature range: Pipe connection: Product number:	145 psi 32 140 °F 2.5NPT 91149127	Rated voltage: Main frequency:	460-480 V 60 Hz



Submittal Data







```
Materials:
```

Pump: EN-GJL-200 Manifolds: EN/DIN 1.4571/ AISI 316 TI



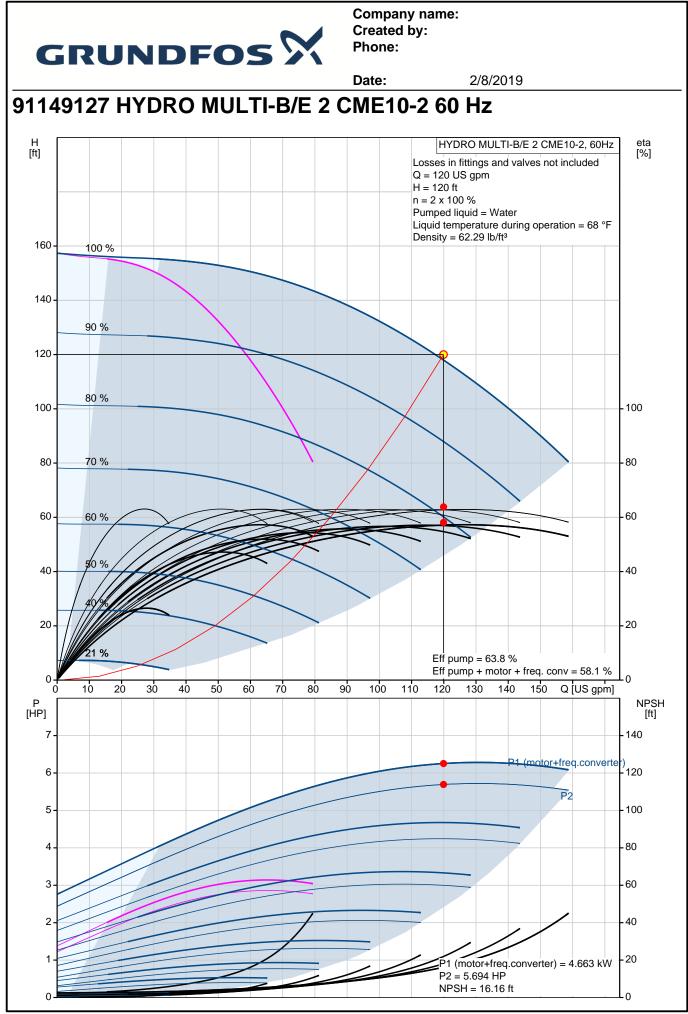
Company name: Created by: Phone:

Date: 2/8/2019 Count Description 1 HYDRO MULTI-B/E 2 CME10-2 Product photo could vary from the actual product Product No.: 91149127 Pressure booster system designed and manufactured by Grundfos. Delivered on a common base plate, completely assembled and tested before it leaves the factory and ready for connection of water and electricity. All pumps are Grundfos CME pumps with integrated frequency drives connected in parallel and operated in cascade. The booster maintains a constant pressure through continuous adjustment of speed of the pumps and starting and stopping the pumps to meet the required flow. The system consists of: -2 horizontal multistage pumps with integrated frequency converter, type CME10-2 -A suction and a discharge manifold in EN/DIN 1.4571/ AISI 316 TI -One non-return valve per pump placed on the discharge side as standard. -Two isolating valves and a clamp ring per pump for easy service and inspection of the pumps. -Pressure sensor and gauge. -CU323 Pump controller for controlling parallel coupled pumps in cascade. **Optional equipment:** -Redundant Primary Sensor -Water Shortage Protection -Non return valve on suction side. -Communication Modules for LON, BACnet, Modbus and GSM -Phase Failure monitoring -Beacon -Audible alarm -External transformer -High / Low Level alarm -System in operation indicating lamp -Alarm indicating lamp Accessories: -Level Switch 5 meter cable -Level Switch 10 meter cable -Extra documentation



Company name: Created by: Phone:

		Date:	2/8/2019
Description			
Functions and features of the C	U323 Pump contr	roller:	
-Constant pressure control			
-Automatic cascade control			
-Automatic alternation between	pumps		
-Stop function			
-High Pressure Protection			
-Sensor Fault Protection			
-Motor Protection			
-Standby pumps			
-Automatic Display Lock			
-External Start / Stop (potential	free contacts)		
-Easy to use HMI with 2 display		d process value	
-2 digital outputs,			
-Auto / manual control of pumps	e		
-Optional bus communication	5		
-Optional Safe Tank filling sequ	0000		
		of inlat appaar	
-Optional monitoring of inlet pre	ssure by means c	or inlet sensor	
Technical data:			
Rated Flow:	106 US gpm		
Rated Head:	128 ft		
Liquid temperature:	0 – 140 °F		
Max Pressure	: 145 psi		
Rump Matarial:	EN-GJL-200		
Pump Material:			
Shaft Seal:	AQQE (SiC/SiC	/EPDM)	
Maina Quantu	400,400.1/		
Mains Supply:	460-480 V		
Starting Method CME pump:	electronically		
Power of CME pump:	3 HP		
	511		
Size of manifold connection:	2.5NPT		
	2.5NPT 264 lb		
Net Weight:			
Gross Weight:	486 lb		





Company name: Created by: Phone:

		Date:	2/8/2019
Description	Value	– H [ft]	HYDRO MULTI-B/E 2 CME10-2, 60Hz eta
General information:	Value	- 104	Losses in fittings and valves not included
	HYDRO MULTI-B/E 2	-	Q = 120 US gpm H = 120 ft
Product name:	CME10-2	160 -	n = 2 x 100 %
Product No.:	91149127	100-	100 % Pumped liquid = Water Liquid temperature during operation = 68 °F
EAN:	5711490041378	140 -	Density = 62.29 lb/ft ³
Technical:			90 %
Actual calculated flow:	120 US gpm	120 -	
Min flow system:	15.9 US gpm	120-	
Resulting head of the pump:	120 ft	100 -	80 % - 100
Head max:	150.9 ft	100 -	
Main pump name:	CME10-2	80 -	70 %
Main pump Number:	98396737	_ 00]	
Number of pumps:	2	60 -	60 %
Model:	A		
Materials:		40 -	50 %
Pump:	EN-GJL-200		+0
Manifolds:	EN/DIN 1.4571/ AISI 316 TI	20 -	-20
Installation:		20 -	21 % Eff pump = 63.8 %
Maximum operating pressure:	145 psi	0	Eff pump + motor + freq. conv = 58.1 %
Pipe connection:	2.5NPT	Ö	20 40 60 80 100 120 Q [US gpm]
Liquid:		— Р Тран Р Тран Р	NPSI [ft]
Pumped liquid:	Water		
Liquid temperature range:	32 140 °F	6-	P1 (motor+freq.corverter) 120
Liquid temperature during operation:	68 °F	5 -	P2 100
Density:	62.29 lb/ft ³	4 -	-80
Electrical data:		3-	60
Power (P2) main pump:	3 HP	2-	40
Main frequency:	60 Hz	- 27	P1 (motor+freq converter) = 4.663 kW
Rated voltage:	3 x 460-480 V	1-	P2 = 5.694 HP
Starting main:	electronically	0	NPSH = 16.16 ft0
Rated current of system:	8.5 A		
Controls:			
Control type:	E		
Operation unit:	CU323-2		
Tank:			
Diaphragm tank:	No		
Others:			
Net weight:	264 lb		
Gross weight:	486 lb		
Product range:	NAMREG	1	
Custom tariff no.:	8413.70.2040	28.54" 22.36"	

<u>14.33"</u> <u>28.15</u>

7.72"

27.56"