

Submittal Data

PROJECT:	TPE3 READY TO SHIP	UNIT TAG:		QUANTITY:	1
		TYPE OF SERVICE:			
REPRESENTATIVE:	Hurley Engineering	SUBMITTED BY:	Devin Carle	DATE:	2/10/2020
ENGINEER:		APPROVED BY:		DATE:	
CONTRACTOR:	To Be Determined	ORDER NO.:		DATE:	



TPE2 50-200 N-A-G-I-BQQE-HAC

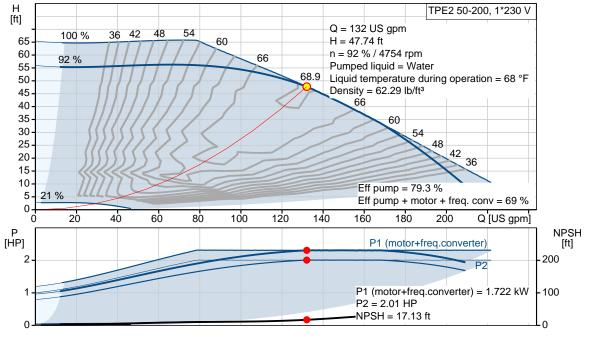
Single-stage stainless steel in-line pumps with frequency converters

Product photo could vary from the actual product

Conditions of Service		
Flow:	132 US gpm	
Head:	47.74 ft	
Efficiency:	69 %	
Liquid:	Water	
Temperature:	68 °F	
NPSH required:	17.13 ft	
Viscosity:		
Specific Gravity:	1.000	

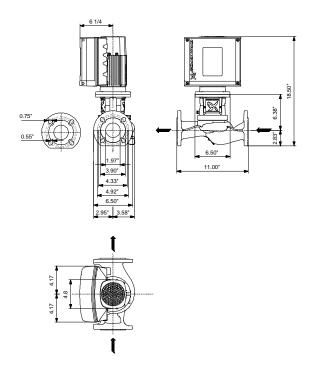
Pump Data		
Liquid temperature range:	-13 248 °F	
Maximum ambient temperature:	122 °F	
Shaft seal:	BQQE	
Pipe connection:	DN 50	
Product number:	98817732	

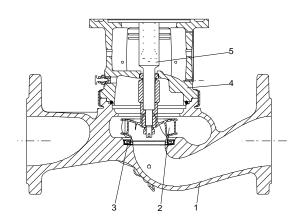
Motor Data		
Rated power - P2:	2 HP	
Rated voltage:	200-240 V	
Main frequency:	60 Hz	
Number of poles:	0	
Enclosure class:	IP55	
Insulation class:	F	
Motor protection:	YES	
Motor type:	90B	
Motor_efficiency:	87.5 %	





Submittal Data





Materials:

Pump housing: Stainless steel

ASTM CF8

Composite PES/PP 30% GF Impeller:

Material code:



Created by: Phone:

Date: 2/28/2020

Count | Description

TPE2 50-200 N-A-G-I-BQQE-HAC



Product No.: 98817732

The pump is of the top-pull-out design, i.e. the power head (motor, pump head and impeller) can be removed for maintenance or service while the pump housing remains in the pipework.

The shaft seal is according to EN 12756. Pipework connection is via PN 16 ANSI flanges. Pipework connection is via PN 16 ANSI flanges.

The pump is fitted with a fan-cooled, permanent-magnet synchronous motor. The motor efficiency is classified as IE5 in accordance with IEC 60034-30-2.

The motor includes a frequency converter and PI controller in the motor terminal box. This enables continuously variable control of the motor speed, which again enables adaptation of the performance to a given requirement.

Further product details

The stainless-steel pump housing makes the pump suitable for circulation of hot water.

The operating panel on the motor terminal box features a four-inch TFT display, push-buttons and the Grundfos Eye indicator.

The display gives an intuitive and user-friendly interface to all functions. The push-buttons are used to navigate through the menu structure to access pump and performance data on site and enable setting of required setpoint as well as setting of pump to "Min." or "Max." operation or to "Stop".

Communication with the pump is also possible by means of Grundfos GO Remote (accessory). The remote control enables further settings as well as reading out of a number of parameters such as "Actual value", "Speed", "Power input" and total "Power consumption".

The Grundfos Eye indicator on the operating panel provides visual indication of pump status:

- "Power on": Motor is running (rotating green indicator lights) or not running (permanently green indicator lights)
- "Warning": Motor is still running (rotating yellow indicator lights) or has stopped (permanently yellow indicator lights)
- "Alarm": Motor has stopped (flashing red indicator lights).

Pump

Pump housing and pump head are electrocoated to improve the corrosion resistance. Electrocoating includes:

- 1) Alkaline-based cleaning.
- 2) Pretreatment with zinc phosphate coating.
- 3) Cathodic electrocoating (epoxy).
- 4) Curing of paint film at 200-250 °C.



Created by: Phone:

Date: 2/28/2020

Count | Description

The pump is fitted with an unbalanced rubber bellows seal with torque transmission across the spring and around the bellows. Due to the bellows, the seal does not wear the shaft, and the axial movement is not prevented by deposits on the shaft.

Primary seal:

- Rotating seal ring material: silicon carbide (SiC)
- Stationary seat material: silicon carbide (SiC)

This material pairing is used where higher corrosion resistance is required. The high hardness of this material pairing offers good resistance against abrasive particles.

Secondary seal material: EPDM (ethylene-propylene rubber)

EPDM has excellent resistance to hot water. EPDM is not suitable for mineral oils.

A circulation of liquid through the duct of the air vent screw ensures lubrication and cooling of the shaft seal.

Motor

The motor is a totally enclosed, fan-cooled motor with principal dimensions to IEC and DIN standards. Electrical tolerances comply with IEC 60034.

The motor efficiency is classified as IE5 in accordance with IEC 60034-30-2.

Technical data

Controls:

Frequency converter: Built-in

Liquid:

Pumped liquid: Water
Liquid temperature range: -13 .. 248 °F
Selected liquid temperature: 68 °F
Density: 62.29 lb/ft³

Technical:

Pump speed on which pump data is based: 4800 rpm

Actual calculated flow: 132 US gpm
Resulting head of the pump: 47.74 ft
Actual impeller diameter: 2.91 in
Code for shaft seal: BQQE

Curve tolerance: ISO9906:2012 3B2

Materials:

Pump housing: Stainless steel

ASTM CF8 EN 1.4308

Impeller: Composite PES/PP 30% GF

Installation:

Range of ambient temperature: -4 .. 122 °F
Maximum operating pressure: PN 16 bar
Type of connection: ANSI
Pipe connection: DN 50
Pressure rating for pipe connection: PN 16
Flange size for motor: 56C

Electrical data:



Created by: Phone:

Date: 2/28/2020

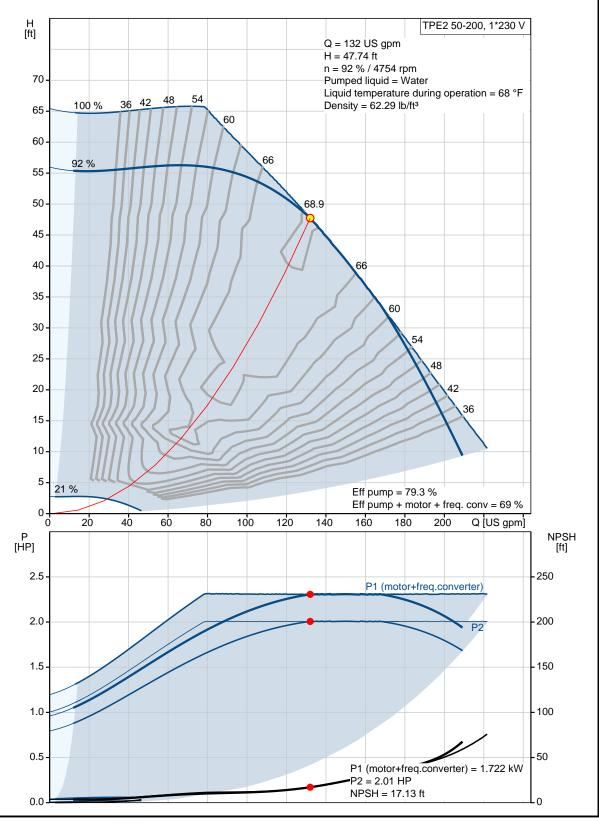
Count **Description** Motor type: 90B IE Efficiency class: IE5 Rated power - P2: 2 HP Main frequency: 60 Hz Rated voltage: 1 x 200-240 V Rated current: 9.20-7.60 A Cos phi - power factor: 0.99 Rated speed: 480-5900 rpm IE efficiency: 87.5% Motor efficiency at full load: 87.5 % Number of poles: 0 Enclosure class (IEC 34-5): IP55 Insulation class (IEC 85): F Motor Number: 99630347 Others: DOE Pump Energy Index VL: 0.38 Net weight: 61.1 lb Gross weight: 61.1 lb



Created by: Phone:

Date: 2/28/2020

98817732 TPE2 50-200 N-A-G-I-BQQE-HAC 60 Hz

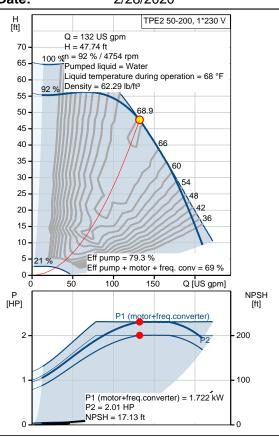


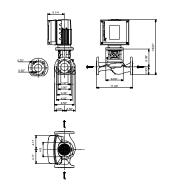


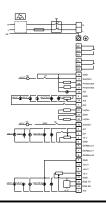
Created by: Phone:

Date: 2/28/2020

Description	Value
General information:	
Product name:	TPE2 50-200 N-A-G-I-BQQE-HAC
Product No.:	98817732
EAN:	5712601810258
	5712601810258
Technical:	
Pump speed on which pump data is based:	4800 rpm
Actual calculated flow:	132 US gpm
Resulting head of the pump:	47.74 ft
Head max:	65.62 ft
Actual impeller diameter:	2.91 in
Code for shaft seal:	BQQE
Curve tolerance:	ISO9906:2012 3B2
Pump version:	A
Materials:	
Pump housing:	Stainless steel
	ASTM CF8
	EN 1.4308
Impeller:	Composite PES/PP 30% GF
Material code:	I
Installation:	
Range of ambient temperature:	-4 122 °F
Maximum operating pressure:	PN 16 bar
1 01	FIN 10 Dai
Type of connection:	ANSI
Type of connection: Pipe connection:	
Type of connection:	ANSI
Type of connection: Pipe connection: Pressure rating for pipe	ANSI DN 50
Type of connection: Pipe connection: Pressure rating for pipe connection:	ANSI DN 50 PN 16
Type of connection: Pipe connection: Pressure rating for pipe connection: Flange size for motor:	ANSI DN 50 PN 16 56C
Type of connection: Pipe connection: Pressure rating for pipe connection: Flange size for motor: Connect code:	ANSI DN 50 PN 16 56C G
Type of connection: Pipe connection: Pressure rating for pipe connection: Flange size for motor: Connect code: Liquid: Pumped liquid: Liquid temperature range:	ANSI DN 50 PN 16 56C G Water -13 248 °F
Type of connection: Pipe connection: Pressure rating for pipe connection: Flange size for motor: Connect code: Liquid: Pumped liquid: Liquid temperature range: Selected liquid temperature:	ANSI DN 50 PN 16 56C G Water -13 248 °F 68 °F
Type of connection: Pipe connection: Pressure rating for pipe connection: Flange size for motor: Connect code: Liquid: Pumped liquid: Liquid temperature range: Selected liquid temperature: Density:	ANSI DN 50 PN 16 56C G Water -13 248 °F
Type of connection: Pipe connection: Pressure rating for pipe connection: Flange size for motor: Connect code: Liquid: Pumped liquid: Liquid temperature range: Selected liquid temperature: Density: Electrical data:	ANSI DN 50 PN 16 56C G Water -13 248 °F 68 °F
Type of connection: Pipe connection: Pressure rating for pipe connection: Flange size for motor: Connect code: Liquid: Pumped liquid: Liquid temperature range: Selected liquid temperature: Density: Electrical data: Motor type:	ANSI DN 50 PN 16 56C G Water -13 248 °F 68 °F 62.29 lb/ft³
Type of connection: Pipe connection: Pressure rating for pipe connection: Flange size for motor: Connect code: Liquid: Pumped liquid: Liquid temperature range: Selected liquid temperature: Density: Electrical data: Motor type: IE Efficiency class:	ANSI DN 50 PN 16 56C G Water -13 248 °F 68 °F 62.29 lb/ft³ 90B IE5
Type of connection: Pipe connection: Pressure rating for pipe connection: Flange size for motor: Connect code: Liquid: Pumped liquid: Liquid temperature range: Selected liquid temperature: Density: Electrical data: Motor type: IE Efficiency class: Rated power - P2:	ANSI DN 50 PN 16 56C G Water -13 248 °F 68 °F 62.29 lb/ft³ 90B IE5 2 HP
Type of connection: Pipe connection: Pressure rating for pipe connection: Flange size for motor: Connect code: Liquid: Pumped liquid: Liquid temperature range: Selected liquid temperature: Density: Electrical data: Motor type: IE Efficiency class: Rated power - P2: Main frequency:	ANSI DN 50 PN 16 56C G Water -13 248 °F 68 °F 62.29 lb/ft³ 90B IE5 2 HP 60 Hz
Type of connection: Pipe connection: Pressure rating for pipe connection: Flange size for motor: Connect code: Liquid: Pumped liquid: Liquid temperature range: Selected liquid temperature: Density: Electrical data: Motor type: IE Efficiency class: Rated power - P2: Main frequency: Rated voltage:	ANSI DN 50 PN 16 56C G Water -13 248 °F 68 °F 62.29 lb/ft³ 90B IE5 2 HP 60 Hz 1 x 200-240 V
Type of connection: Pipe connection: Pressure rating for pipe connection: Flange size for motor: Connect code: Liquid: Pumped liquid: Liquid temperature range: Selected liquid temperature: Density: Electrical data: Motor type: IE Efficiency class: Rated power - P2: Main frequency: Rated voltage: Rated current:	ANSI DN 50 PN 16 56C G Water -13 248 °F 68 °F 62.29 lb/ft³ 90B IE5 2 HP 60 Hz 1 x 200-240 V 9.20-7.60 A
Type of connection: Pipe connection: Pressure rating for pipe connection: Flange size for motor: Connect code: Liquid: Pumped liquid: Liquid temperature range: Selected liquid temperature: Density: Electrical data: Motor type: IE Efficiency class: Rated power - P2: Main frequency: Rated voltage: Rated current: Cos phi - power factor:	ANSI DN 50 PN 16 56C G Water -13 248 °F 68 °F 62.29 lb/ft³ 90B IE5 2 HP 60 Hz 1 x 200-240 V 9.20-7.60 A 0.99
Type of connection: Pipe connection: Pressure rating for pipe connection: Flange size for motor: Connect code: Liquid: Pumped liquid: Liquid temperature range: Selected liquid temperature: Density: Electrical data: Motor type: IE Efficiency class: Rated power - P2: Main frequency: Rated voltage: Rated current: Cos phi - power factor: Rated speed:	ANSI DN 50 PN 16 56C G Water -13 248 °F 68 °F 62.29 lb/ft³ 90B IE5 2 HP 60 Hz 1 x 200-240 V 9.20-7.60 A 0.99 480-5900 rpm
Type of connection: Pipe connection: Pressure rating for pipe connection: Flange size for motor: Connect code: Liquid: Pumped liquid: Liquid temperature range: Selected liquid temperature: Density: Electrical data: Motor type: IE Efficiency class: Rated power - P2: Main frequency: Rated voltage: Rated current: Cos phi - power factor: Rated speed: IE efficiency:	ANSI DN 50 PN 16 56C G Water -13 248 °F 68 °F 62.29 lb/ft³ 90B IE5 2 HP 60 Hz 1 x 200-240 V 9.20-7.60 A 0.99 480-5900 rpm 87.5%
Type of connection: Pipe connection: Pressure rating for pipe connection: Flange size for motor: Connect code: Liquid: Pumped liquid: Liquid temperature range: Selected liquid temperature: Density: Electrical data: Motor type: IE Efficiency class: Rated power - P2: Main frequency: Rated voltage: Rated current: Cos phi - power factor: Rated speed: IE efficiency: Motor efficiency at full load:	ANSI DN 50 PN 16 56C G Water -13 248 °F 68 °F 62.29 lb/ft³ 90B IE5 2 HP 60 Hz 1 x 200-240 V 9.20-7.60 A 0.99 480-5900 rpm 87.5% 87.5 %
Type of connection: Pipe connection: Pressure rating for pipe connection: Flange size for motor: Connect code: Liquid: Pumped liquid: Liquid temperature range: Selected liquid temperature: Density: Electrical data: Motor type: IE Efficiency class: Rated power - P2: Main frequency: Rated voltage: Rated current: Cos phi - power factor: Rated speed: IE efficiency at full load: Number of poles:	ANSI DN 50 PN 16 56C G Water -13 248 °F 68 °F 62.29 lb/ft³ 90B IE5 2 HP 60 Hz 1 x 200-240 V 9.20-7.60 A 0.99 480-5900 rpm 87.5% 87.5 % 0
Type of connection: Pipe connection: Pressure rating for pipe connection: Flange size for motor: Connect code: Liquid: Pumped liquid: Liquid temperature range: Selected liquid temperature: Density: Electrical data: Motor type: IE Efficiency class: Rated power - P2: Main frequency: Rated voltage: Rated current: Cos phi - power factor: Rated speed: IE efficiency at full load: Number of poles: Enclosure class (IEC 34-5):	ANSI DN 50 PN 16 56C G Water -13 248 °F 68 °F 62.29 lb/ft³ 90B IE5 2 HP 60 Hz 1 x 200-240 V 9.20-7.60 A 0.99 480-5900 rpm 87.5% 87.5 % 0 IP55
Type of connection: Pipe connection: Pressure rating for pipe connection: Flange size for motor: Connect code: Liquid: Pumped liquid: Liquid temperature range: Selected liquid temperature: Density: Electrical data: Motor type: IE Efficiency class: Rated power - P2: Main frequency: Rated voltage: Rated current: Cos phi - power factor: Rated speed: IE efficiency at full load: Number of poles: Enclosure class (IEC 34-5): Insulation class (IEC 85):	ANSI DN 50 PN 16 56C G Water -13 248 °F 68 °F 62.29 lb/ft³ 90B IE5 2 HP 60 Hz 1 x 200-240 V 9.20-7.60 A 0.99 480-5900 rpm 87.5% 87.5 % 0 IP55 F
Type of connection: Pipe connection: Pressure rating for pipe connection: Flange size for motor: Connect code: Liquid: Pumped liquid: Liquid temperature range: Selected liquid temperature: Density: Electrical data: Motor type: IE Efficiency class: Rated power - P2: Main frequency: Rated voltage: Rated current: Cos phi - power factor: Rated speed: IE efficiency at full load: Number of poles: Enclosure class (IEC 34-5):	ANSI DN 50 PN 16 56C G Water -13 248 °F 68 °F 62.29 lb/ft³ 90B IE5 2 HP 60 Hz 1 x 200-240 V 9.20-7.60 A 0.99 480-5900 rpm 87.5% 87.5 % 0 IP55









Created by: Phone:

Date: 2/28/2020

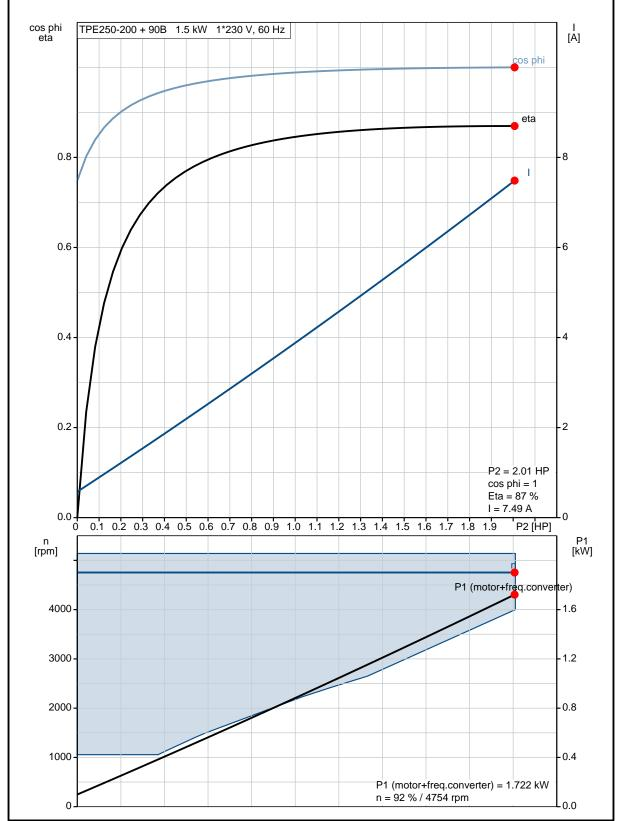
Description	Value	
Controls:		
Control panel:	HMI300 - Graphical	
Function Module:	FM300 - Advanced	
Frequency converter:	Built-in	
Others:		
DOE Pump Energy Index VL:	0.38	
Net weight:	61.1 lb	
Gross weight:	61.1 lb	
Config. file no:	98819178	



Created by: Phone:

Date: 2/28/2020

98817732 TPE2 50-200 N-A-G-I-BQQE-HAC 60 Hz

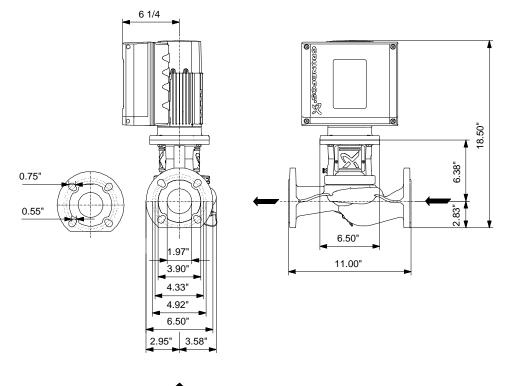


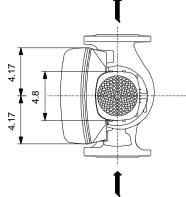


Created by: Phone:

Date: 2/28/2020

98817732 TPE2 50-200 N-A-G-I-BQQE-HAC 60 Hz





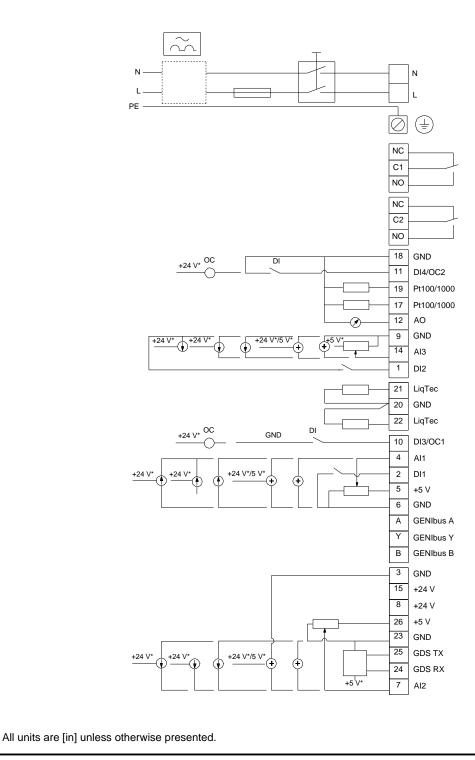
Note! All units are in [in] unless otherwise stated. Disclaimer: This simplified dimensional drawing does not show all details.



Created by: Phone:

Date: 2/28/2020

98817732 TPE2 50-200 N-A-G-I-BQQE-HAC 60 Hz





Created by: Phone:

Date: 2/28/2020

Order Data:

Product name: TPE2 50-200 N-A-G-I-BQQE-HAC

Amount: 1

Product No.: 98817732

Total: Price on request