









What

The Digital Talent Observatory (DTO) is a platform to detect trends in the demand for digital talents and to anticipate and learn from the first signals of change both on the demand and supply side.



Compensation Benchmark

- Offers digital leaders across Europe a targeted and unique Compensation Benchmark.
- Share and compare in absolute privacy your compensation package
- Personal advise



Launch

- Launched in Belgium 12/2018; NL and GE: 2019
- BE: 60 respondents so far
- Some preliminary results, but not yet statistically sound proof

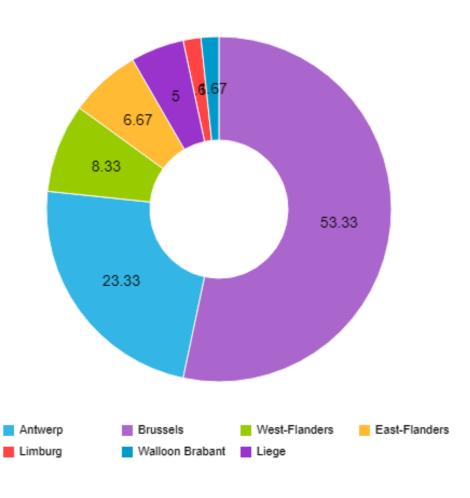






BELGIAN REGIONS DISTRIBUTION

Values in %



1 out of 2 out is from the Brussels region

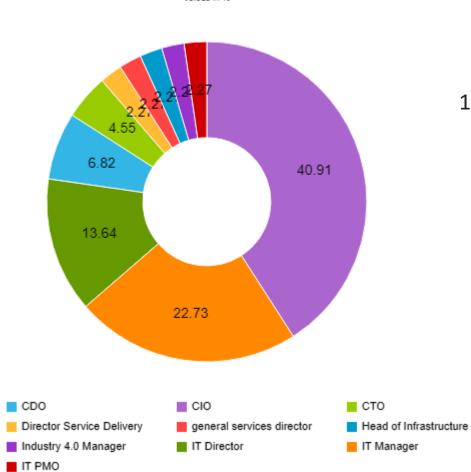






JOB FUNCTIONS

Values in %



1 out of 3 is CIO.

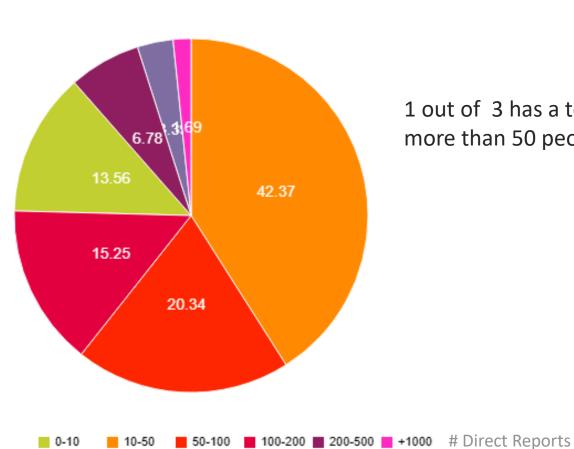






TEAM SIZE DISTRIBUTION

Values in %

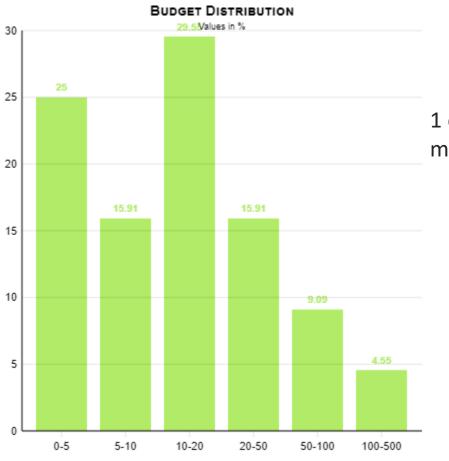


1 out of 3 has a team size of more than 50 people.









1 out of 3 has a budget of more than 20 Million €.

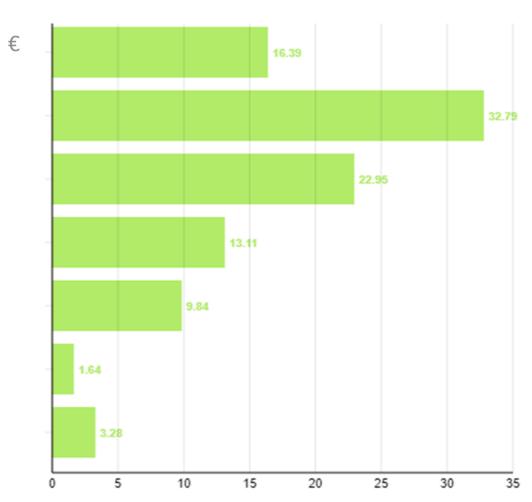






MONTHLY SALARY

Values in %



1 out of 3 has a monthly salary of more than

Complete the survey to see all results







Users served

The correlation between salary level and users served is higher than with team size or budget

Geographical scope

Digital Leaders with international responsibilities earn on average 18% more than those with local scope

Recruitment

Nearly all respondents have hiring plans









Drive your career

Hightech Partners can advise you:

www.hightechpartners.net

raffaele.jacovelli@hightechpartners.net +32 475 733 348

bert.vermeiren@hightechpartners.net +32 486 742 747

THANK YOU