HOW IBC-2009 SEISMIC AND WIND LOADING STANDARDS APPLY TO EMERGENCY STANDBY POWER SYSTEMS

Understanding provisions in the latest edition of the International Building Code is critical for specifying emergency standby power systems that will continue to operate after events such as an earthquake or a hurricane.





By **Dwight Wells** Product Manager MTU Onsite Energy Mankato, MN The International Building Code (IBC) is a comprehensive set of building standards that was first proposed in 1997 by the International Code Council (ICC) and adopted in 2000. The IBC sought to harmonize the many national, state and local codes that govern the design of structures in an effort to eliminate duplicative or conflicting standards and, therefore, make compliance more uniform.

The IBC has been updated on a three-year cycle; the latest version is IBC-2009. Currently, all 50 states and the District of Columbia have adopted version IBC-2000, IBC-2003, IBC-2006 or IBC-2009 as their de facto building code.

While the main focus of the IBC is structural integrity and fire prevention, certain provisions govern the certification and installation of emergency standby power systems used in locations that are seismically active or are subject to high wind loading of up to 150 mph. Depending on the classification of the structure and type of occupancy, seismically certified emergency standby power systems are required in order to ensure power after a catastrophic event, such as an earthquake or hurricane.

The primary need for electrical power after such an event is for various life-safety systems that support building egress. These include emergency

lighting, elevators, ventilating systems, communication systems, alarms, fire pumps and other systems involved in protecting life-safety. At a minimum, IBC certification and installation details are required in seismically active locations for the following essential facilities that are classified as Occupancy Category IV in Table 1:

- // Hospitals with surgical or emergency treatment facilities
- // Fire, rescue, ambulance and police stations
- // Designated public storm shelters
- // Emergency response centers
- // Power-generating stations and public utilities
- // Structures with toxic or hazardous substances
- // Aviation control towers and air traffic control centers
- # Facilities involved in critical national defense functions
- // Water storage facilities required for fire suppression

Additionally, an emergency power system that continues to operate following a seismic event plays a positive role in business continuity, allowing the proper shutdown of manufacturing processes or the preservation of computer data both of which help reduce financial risk.

Seismically certified emergency standby power systems are required in order to ensure power after a catastrophic event, such as an earthquake or hurricane.

OCCUPANCY CATEGORY	OCCUPANCY CATEGORY OF BUILDINGS AND OTHER STRUCTURES		
l.			
Ш	Buildings and other structures except those listed in Occupancy Categories I, III and IV $% \left({\left {{{\rm{A}}} \right _{{\rm{A}}}} \right)$		
ш			
	 Buildings and other structures whose primary occupancy is public assembly with an occupant load greater than 300 Buildings and other structures containing elementary school or day-care facilities with an occupant load greater than 250 Buildings and other structures containing adult education facilities, such as colleges and universities, with an occupant load greater than 500 Group 1-2 occupancies with an occupant load of 50 or more resident patients but not having surgery or emergency treatment facilities Group 1-3 occupancies Any other occupancy with an occupant load greater than 5,000 Power-generating stations, water treatment facilities for potable water, wastewater treatment facilities and other public utility facilities not included in Occupancy Category IV Buildings and other structures not included in Occupancy to the public if released 		
IV	 Buildings and other structures designed as essential facilities, including but not limited to: Group 1-2 occupants having surgery or emergency treatment facilities Fire, rescue, ambulance and police stations, and emergency vehicle garages Designated earthquake, hurricane or other emergency shelters Designated emergency preparedness, communications and operations centers and other facilities required for emergency response Power-generating stations and other public utility facilities required as emergency backup facilities for Occupancy Category IV structures Structures containing highly toxic materials as defined by Section 307 where quantity of the material exceeds the maximum allowable quantities of Table 307.1 (2) Aviation control towers, air traffic control centers and emergency aircraft hangars. Buildings and other structures having critical national defense functions Water storage facilities and pump structures required to maintain water pressure for fire suppression 		

 Table 1. Structures are categorized based on their function and occupancy in accordance

 with this table. Occupancy Categories III and IV always need to be considered for seismic

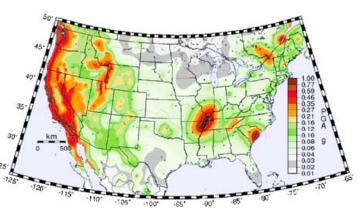
 design in seismic zones.

Figure 1. A map of peak ground accelerations (PGA) from the USGS. Areas marked with yellow, red, orange and brown are where seismic design must be considered. (PGA with 2% in 50-year PE. BC rock. 2008 USGS)

DECIDING WHEN TO SPECIFY A SEISMIC POWER SYSTEM

Not every area of the U.S. or type of structure is required to have a seismically certified emergency power system. According to the IBC, a seismically certified emergency power system is only required in locations and structures that meet certain criteria. Figure 1 shows the areas in the country that are seismically active and where seismic design must be considered. The criteria include importance factor (IP), building occupancy category, site soil class and spectral response acceleration.

- // Importance Factor The IBC uses an importance factor (IP) to designate whether an emergency standby power system is a critical or non-critical application. A non-critical application has an IP of 1.0, and a critical application has an IP of 1.5 when any of the following conditions apply:
 - 1. The emergency standby power system is required to operate after an earthquake to supply life-safety systems, such as egress lighting or sprinkler systems.
 - 2. The structure contains hazardous materials.
 - The emergency standby power system is located in an Occupancy Category IV structure and its failure would prevent continued operation of the facility.
- Occupancy Category Table 1 shows the occupancy categories of buildings and other structures as listed in IBC-2009. Categories I-III do not normally require a seismically certified emergency power system unless they



SEISMIC DESIGN CATEGORY BASED ON SHORT-PERIOD RESPONSE ACCELERATIONS					
VALUE OF S _{DS}	OCCUPA I or II	NCY CA III	TEGORY IV		
S _{DS} < 0.167g	A	A	A		
0.167g < S _{DS} < 0.33g	В	В	С		
0.33g < S _{DS} < 0.50g	С	С	D		
0.50g < S _{DS}	D	D	D		

Table 2. The seismic design category, A to D, is determined by the Occupancy Category and the value of S_{DS} at the building site.

SITE CLASS DEFINITIONS SITE CLASS SOIL PROFILE NAME D F

Table 3. Because soil type greatly affects how structures perform during seismic events, each seismic zone building site needs to be categorized in a Site Class from A to F.

are located in a seismically active area with short-period response acceleration greater than 0.33g. See Table 2. However, all Category IV structures require such a system when the importance factor is 1.5 (i.e., essential) and S_{ps} is more than 0.167g.

// Site Classification – In any seismically active zone, the potential for structural damage is influenced by the soil type. The least structural damage can be expected on solid rock (Site Class A), while the most structural damage can be expected on loose, liquefiable soils (Site Class F). See Table 3.

// Short-Period Response Acceleration – This is a number (S_{ps}) derived from the expected ground movement forces (measured in g = accelerationdue to gravity) in seismically active locations as defined by the United States Geological Survey (USGS). Refer to Figure 1. The higher the number, the more severe are the seismic forces acting upon a structure and its contents. This number is used in conjunction with an occupancy category to determine a seismic design category, A through D.

> Figure 2. A map of the U.S. showing areas where high wind loading may affect the design of structures used to house emergency standby power systems.

The following three critical parameters are the basis for determining whether a seismically certified emergency power system is required:

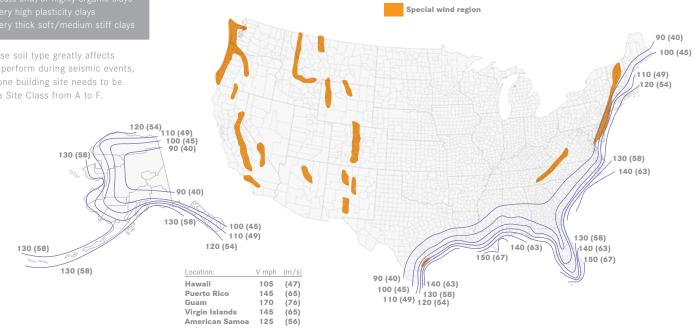
- An S_{DS} of 0.167g or greater
- Occupancy Category IV
- Seismic design category of C, D, E or F

POWER SYSTEM STRUCTURE MUST ALSO RESIST WIND LOADING

The IBC also addresses wind loading and its effect on the performance of an emergency standby power system. For those states that have adopted IBC-2006 or IBC-2009, the building that houses the emergency standby power system must resist any overturning forces caused by expected high winds, and the generator set must stay mounted to its foundation and be operable after the event. Figure 2 shows the areas of the country where high wind loading needs to be considered in the design of structures that house emergency standby power systems.

SEISMIC DESIGN RESPONSIBILITY

According to the provisions in IBC-2009, the entire design team is responsible for making sure an emergency standby power system stays online and functional after a seismic or high wind loading event. This group includes: emergency



V mph (m/s)

standby power system manufacturers, suppliers, installers, design team managers, architects and consulting engineers. Each has a critical role to play in making sure that structural and nonstructural components perform as designed.

IBC-2009 Section 1709.1 Contractor Responsibility states:

Each contractor [i.e., all members of the design team listed above] responsible for the construction of a main wind- or seismic-forceresisting system, designated seismic system or a wind- or seismic-resisting component...shall submit a written statement of responsibility to the building official and the owner prior to the commencement of work on the system or component. The contractor's statement of responsibility shall contain acknowledgment of awareness of the special requirements contained in the statement of special inspection.

SEISMICALLY CERTIFIED EMERGENCY POWER SYSTEMS

It falls to the emergency standby power system manufacturer to provide a product that is certified to withstand the typically expected seismic and high wind loading forces and to continue operating after a seismic event has occurred. The

> provision in IBC-2009, Section 1708.4 Seismic Certification of Nonstructural Components states:

The registered design professional [usually the architect, consulting engineer or electrical contractor] shall state the applicable seismic certification requirements for nonstructural components and designated seismic systems on the construction documents.

1. The manufacturer of each designated seismic system component subject to the provisions of ASCE 7 Section 13.2.2 shall test or analyze the component and its mounting system or anchorage and submit a certificate of compliance for review and acceptance by the registered design professional responsible for the design of the designated seismic system and for approval by the building official. Certification shall be based on an actual test on a shake table, by threedimensional shock tests, by an analytical method using dynamic characteristics and forces, by the use of experience data (i.e., historical data demonstrating acceptable seismic performance) or by more rigorous analysis providing for equivalent safety.

2. Manufacturer's certification of compliance for the general design requirements of ASCE 7 Section 13.2.1 shall be based on analysis, testing or experience data.


An emergency standby power system consists of a base, engine, alternator, fuel supply, transfer switches, switchgear and controls. While the engine generator set is naturally a robust piece of equipment, designing for survival of a seismic event focuses attention on the generator set mounting to the foundation and external attachments, such as fuel lines, exhaust and electrical connections.

To certify the components of an emergency standby power system, the generator set and its associated systems are subjected to a combination of three-dimensional shake-table testing and finite element analysis. The IBC requires that these tests be performed by an independent, approved, third-party supplier that can issue a seismic certificate of compliance when the tests are successfully completed. Once a particular generator set passes the seismic certification test, it is the responsibility of the manufacturer to label the equipment, indicating the seismic forces to which the equipment was subjected. Figure 4 illustrates a typical label on a seismically certified generator set.

Local regulations may be more stringent While the general provisions of the IBC have been largely adopted as the de facto building code in many states and localities, the project engineers should consult with local jurisdictions to verify that all applicable local standards have been met. In California, for example, the Office of Statewide Health Planning and Development (OSHPD) has



Figure 4. A typical label on a seismically certified generator set referencing the applicable IBC version and the upper seismic loading limit, FP.



Resources:

- 1. To review or purchase a copy of IBC-2009, go to: www.iccsafe.org.
- For maps on earthquake zones and shortperiod response accelerations, go to the United States Geological Survey site: earthquake.usgs.gov/hazards.
- To learn about independent seismic testing and certification, visit The VMC Group site: www.vmc-kdc.com.

MTU Onsite Energy Corporation

A Rolls-Royce Power Systems Company

www.mtuonsiteenergy.com

set seismic standards for hospitals and health care facilities in accordance with both the 2007 California Building Code and IBC. While these local codes and recommended seismic testing protocols are largely harmonized with IBC, consultation with local authorities can reduce the risk of installing a system which may ultimately prove to be non-compliant.

Conclusions

While the IBC addresses all facets of structure design and construction in all 50 U.S. states, it also addresses the performance of a number of nonstructural systems, such as emergency standby power systems. The IBC's requirements for emergency standby power systems are intended to ensure that structures within certain occupancy categories will have emergency power after a catastrophic event, such as an earthquake or hurricane. As such, it has set seismic design and testing standards for the manufacturers of emergency standby power systems.

All members of a structure's design team emergency standby power system manufacturers, suppliers, installers, design team managers, architects and consulting engineers — need to be aware of the seismic and wind loading provisions within IBC for emergency standby power systems. Power system manufacturers have undertaken advanced design and testing programs to comply with the seismic provision within IBC involving three-dimensional shake-table testing, finite engineering analysis and experience data. Certified power systems are labeled as having system manufacturer that offers seismically certified products, the structural design team can be assured that it will have an emergency standby power system that will perform as designed after a seismic or high wind loading event.

About MTU Onsite Energy

MTU Onsite Energy's standard emergency standby generator sets are available with seismic certification and are suitable for applications in the seismically active areas of the U.S. Its standby generator products have undergone extensive design analysis to enhance their survivability in event of earthquakes, and they have been tested and certified by an approved, independent testing organization. Generator set enclosures have been tested and certified to resist wind loading up to 150 mph. All certified products are labeled in accordance with IBC-2006 or IBC-2009.

MTU Onsite Energy has undertaken to have its products certified at the manufacturing level rather than leaving it up to its distributors to manage on a case-by-case basis as is done by some power system manufacturers. MTU Onsite Energy believes that certification at the manufacturing level leads to more uniform performance of the equipment in the field and eliminates the likelihood that in-field modifications will be made to the power system during installation that will compromise its seismic rating or survivability.



MTU Onsite Energy is a brand of Rolls-Royce Power Systems AG. It provides diesel and gas-based power system solutions: from mission-critical to standby power to continuous power, heating and cooling. MTU Onsite Energy power systems are based on diesel engines with up to 3,400 kilowatts (kW) power output, gas engines up to 2,150 kW and gas turbines up to 50,000 kW.

