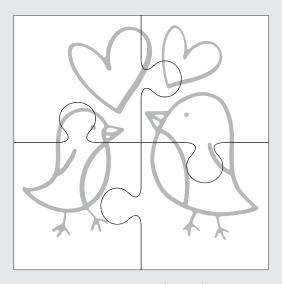



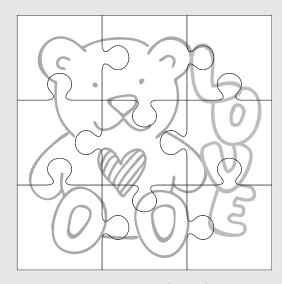
- 1. Color your design
- 2. Follow the puzzle outlines to cut out all the pieces
- 3. Using the reference image below, put your puzzle back together
- 4. Store the pieces to put together again or gently tape them to give as a gift to a friend!




Keep this image for reference



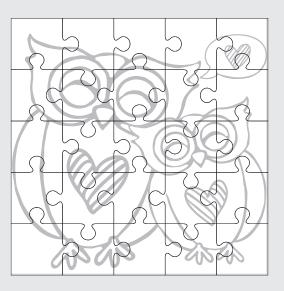
- 1. Color your design
- 2. Follow the puzzle outlines to cut out all the pieces
- 3. Using the reference image below, put your puzzle back together
- 4. Store the pieces to put together again or gently tape them to give as a gift to a friend!



Keep this image for reference




- 1. Write a special note or draw a cute picture on your puzzle
- 2. Follow the puzzle outlines to cut out all the pieces
- 3. Place all your pieces in an envelope
- 4. Send your friends a unique valentine for them to put together!






- 1. Color your design
- 2. Follow the puzzle outlines to cut out all the pieces
- 3. Using the reference image below, put your puzzle back together
- 4. Store the pieces to put together again or gently tape them to give as a gift to a friend!



Keep this image for reference



- 1. Write a special note or draw a cute picture on your puzzle
- 2. Follow the puzzle outlines to cut out all the pieces
- 3. Place all your pieces in an envelope
- 4. Send your friends a unique valentine for them to put together!