

## **RB24V100**



Group: 8D

### **LITHIUM IRON PHOSPHATE BATTERY**

25.6 V
100 Ah
240 min
2560 Wh
30 mΩ
99%
<3% per Month
1

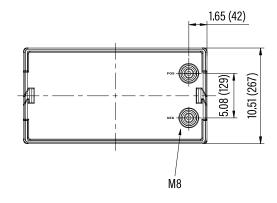
DISCHARGE SPECIFICATIONS	
Maximum Continuous Discharge Current	100 A
Peak Discharge Current	200 A (7.5 s ±2.5 s)
PCM Discharge Current Cut-Off	280 A (±50 A)
Recommended Low Voltage Disconnect	22 V
PCM Discharge Voltage Cut-Off	16 V
Reconnect Voltage	20 V
Short Circuit Protection	200-600 us

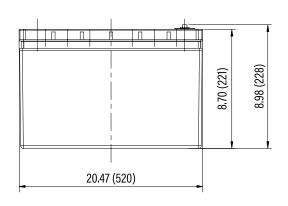
TEMPERATURE SPECIFICATIONS	
Discharge Temperature	-4 to 140 °F (-20 to 60 °C)
Charge Temperature	32 to 131 °F (0 to 55 °C)
Storage Temperature	-4 to 140 °F (-20 to 60 °C)
PCM High Temperature Cut-Off	176 °F (80 °C)

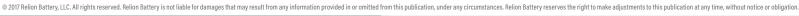
MECHANICAL SPECIFICATIONS	
Dimensions (L x W x H)	20.5 x 10.5 x 9.0" 520 x 267 x 228 mm
Weight	61 lbs (27.7 kg)
Terminal Type	M8
Terminal Torque	80 - 100 in-lbs (9 - 11 N-m)
Case Material	ABS
Enclosure Protection	IP56
Cell Type - Chemistry	Cylindrical - LiFePO <sub>4</sub>
CHARGE SPECIFICATIONS	
Recommended Charge Current	50 A
Maximum Charge Current	100 A
PCM Charge Current Cut-Off	280 A (±50 A)
Recommended Charge Voltage	28.4 V - 29.2 V
PCM Charge Voltage Cut-Off	31.2 V
Reconnect Voltage	30.4 V
Balancing Voltage	28.8 V

# COMPLIANCE SPECIFICATIONS Certifications CE (battery) UL1642 & IEC62133 (cells) Shipping Classification UN 3480, CLASS 9

#### **DIMENSIONAL SPECIFICATIONS**









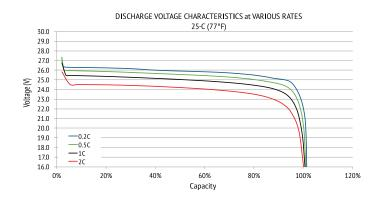


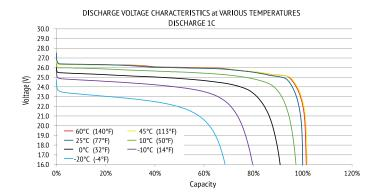
## **RB24V100**

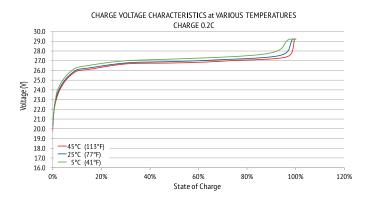


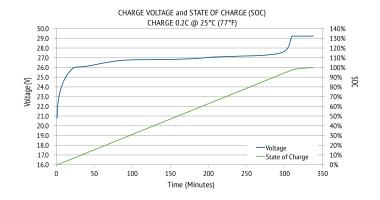
Group: 8D

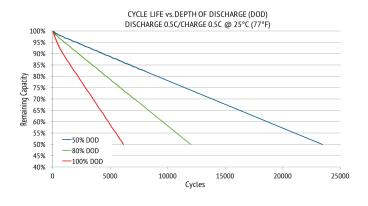
#### **PERFORMANCE CHARACTERISTICS**

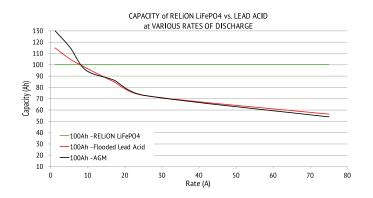






















RB24V100DS10.20.2017