

GC^M PICTORIAN TO A STEEL OF THE STEEL OF T

PLATE HEAT EXCHANGER FRAME

"Building the best, servicing the rest" m



QUALITY

- Skillfully crafted to 3A sanitary standards.
- •Operating pressures up to 200 psig [14 bar].
- Made in the USA.

DEPENDABILITY

- Time tested, stainless steel clad twin-spindle design.
- Even closing, easy maintenance.
- Built for full sanitary wash-down environment.

RELIABILITY

- •Rugged and proven design numerous installations over many years.
- Fixed End and Follower are clad in heavy 14 gauge stainless steel material.
- Reinforced weldments provide a sturdy design for long frame life.

EXPANDABILITY

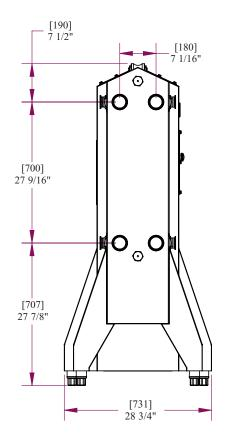
- Frames supplied for plate expandability.
- All eight ports supplied as standard for future duty expansions.
- Terminals available to safely separate heating, cooling or regeneration sections.

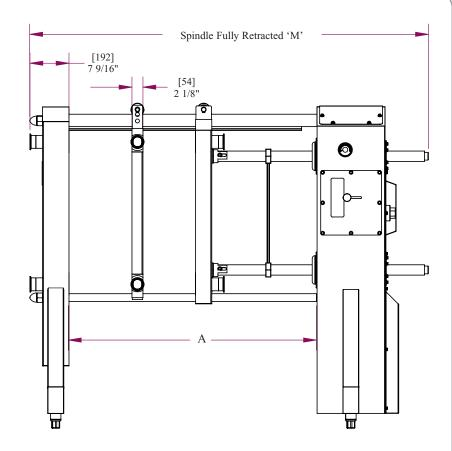
PLATES

- Pro2 plates measure 331/4" x 11⁷/8" [855 x 302 mm] - Made in
- Made of a heavy 0.7mm thick, 316 stainless steel with a high quality sanitary finish.
 • Features an improved heat
- transfer pattern and a wide gap to resist fouling.
- Line-contact support points to increase the life of the plate.
 Increased entrance area cross-
- section to decrease pressure loss.
- Solid metal-to-metal contact to allow high operational pressures.



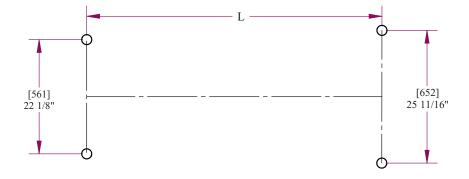
PRO21-H







This drawing is the confidential property of AGC HEAT TRANSFER and it must not be reproduced in any form without written consent



GENERAL INFORMATION			
Plate and Gasket Weight:	3.5 lbs 316 S.S. / 1.58 kg 1.9 lbs Titanium / 0.86 kg		
Plate Capacity:	0.16 US Gallons / 0.61 I		
Heat Transfer Area:	1.87 ft² / 0.17 m²		
Plate Thickness:	0.7 mm		
Frame Weight: (according to size)	1900-1989 lbs / 861-902 kg		
Standard Frame Connections:	21/2" Sanitary Clamp		
Terminal Connections:	2" Sanitary Clamp		
Terminal Weight:	130 lbs / 59 kg		

FRAME SIZE	BALL FOOT CENTERS (L)	RAIL LENGTH (A)	FULLY OPEN (M)
1	45 ¹ /8" [1143]	36" [915]	73" [1854]
2	57 ¹ /8" [1448]	48" [1219]	85" [2159]
3	69 ¹ /8" [1753]	60" [1524]	97" [2464]
4	81 ¹ /8" [2057]	72" [1829]	109" [2769]

Dimensions not to be used for construction



Western

9109 SE 64th Ave. Portland, OR 97206 503.774.7342 800.715.8820 FAX 503.774.2550

Central

1325 Remington Rd. Suite T Schaumburg, IL 60173 847.301.6890 FAX 503.774.2550

Eastern

10129 Piper Lane Bristow, VA 20136 703.257.1660 800.825.8820 FAX 703.330.7940



