
farmhand academy



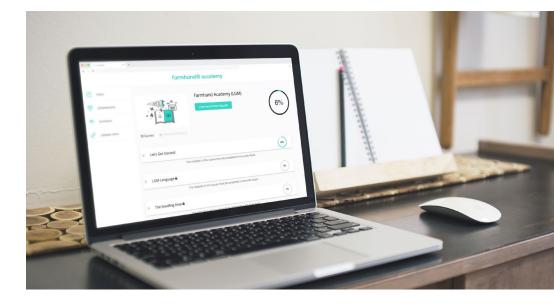
Farmhand® Academy is a comprehensive, 120-lesson course separated into 10 distinct learning paths designed to get you fully trained from the comfort of home.

Users will learn the intricacies of Freight Farming through detailed presentations, videos, photography, and diagrams, all split into small and digestible parts designed to be easily integrated into your everyday routine. As you advance through the curriculum, automatic progress tracking will guide you on the optimal learning path, while incremental quizzes will ensure you're gaining all the correct knowledge.

Once completed, farmhand® Academy is the perfect reference tool. Farmers can revisit modules to brush up on skills, or continue to explore the ever-expanding vault of lessons.

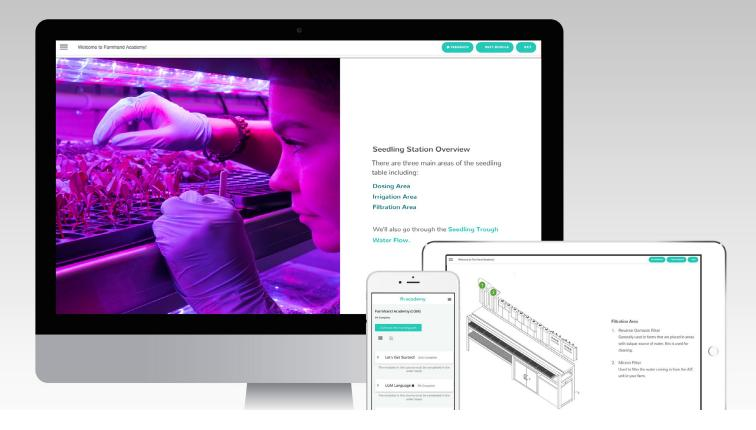
Alternatively, farmhand® Academy is an excellent way to train new employees and farm operators without a separate trip to Farm Camp in Boston.

Lifetime access to farmhand® Academy, and requires an active farmhand® subscription to purchase.



farmhand® academy at-a-glance

- Comprehensive training for the Leafy Green Machine™
- Intuitive wayfinding with self-paced learning modules
- Constant updates with new learning opportunities
- Easy training options for new employees
- One-click access to the Freight Farms Client Services team,
 with proactive check-ins as you progress



3 paths to success



Learning Modules

120 lessons combine descriptions of hardware and processes with detailed diagrams and clear photos to cover everything you need to know about the farm.



Videos

Comprehensive videos walk users through the most intricate aspects of farming. You'll feel like a member of Client Services is in the farm with you.





Progress Tracking & Wayfinding

Farmhand® Academy uses intuitive progress tracking, quizzes, and badges to reward your progress and make sure you're on track for success!

here's what you'll learn

Farmhand® Academy will make sure you're comfortable with all aspects of farming. Learning paths are grouped thematically, and will cover a range of subjects, including:



Navigating the Farm

Familiarize yourself with all farm components before delivery!



Sensor Calibration

The secret to your most successful farm!





Crop Scheduling

Choose the right crop rotation and planting schedule.



Plant Pathology

Diagnose your plants' health and proactively prevent pests.



Food Safety

Learn industry standards and best practices for indoor farming.



Maintenance

Keep your farm running smoothly with an easy-to-follow schedule.