
randstad workmonitor global report.

covid-19 edition



june 2020

הר randstad

contents.

job satisfaction	3
work-life balance and wellbeing	6
digitalization and employers	17
covid-19 expectations of the workforce	
sector analysis	39
about randstad workmonitor	43





job

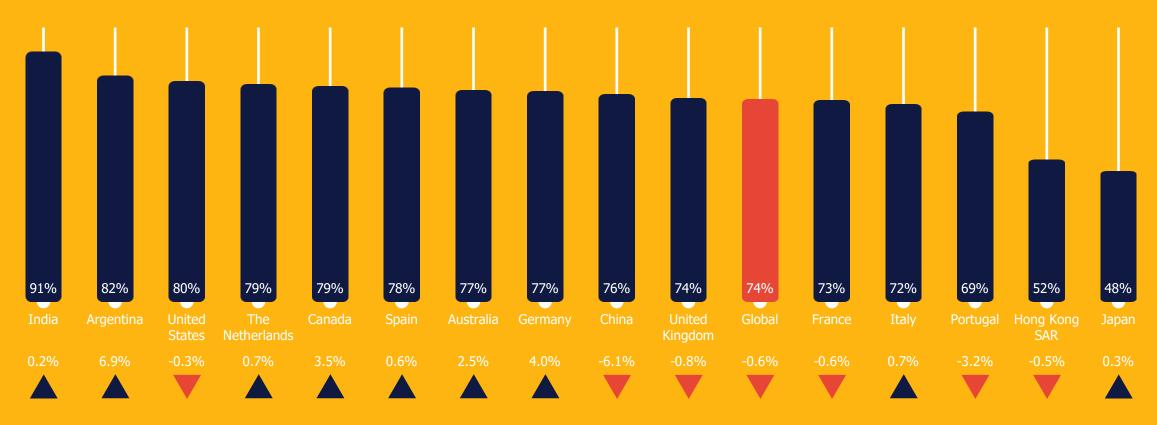


satisfaction.





74% of interviewed respondents claim they are satisfied with their job, which is a slight decrease compared to the previous year.

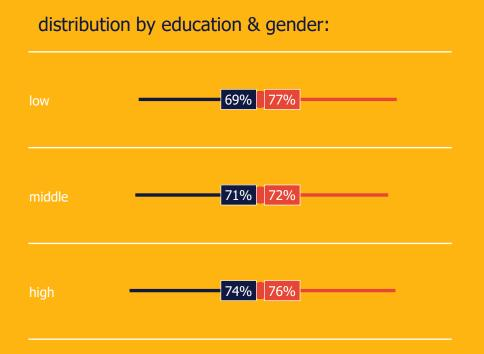


growth rates represent percentage points (pps.)





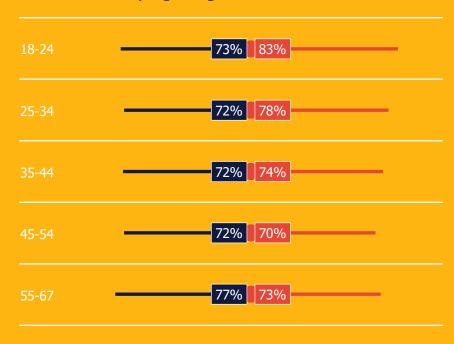
83% of male employees aged 18-24 are satisfied with their jobs, while only 73% of their female counterparts have the same opinion.







distribution by age & gender:









the youngest workforce (18-24) is the most satisfied with their job; followed by 25-34 and 55-67 age bands (75%).



work-life balance &

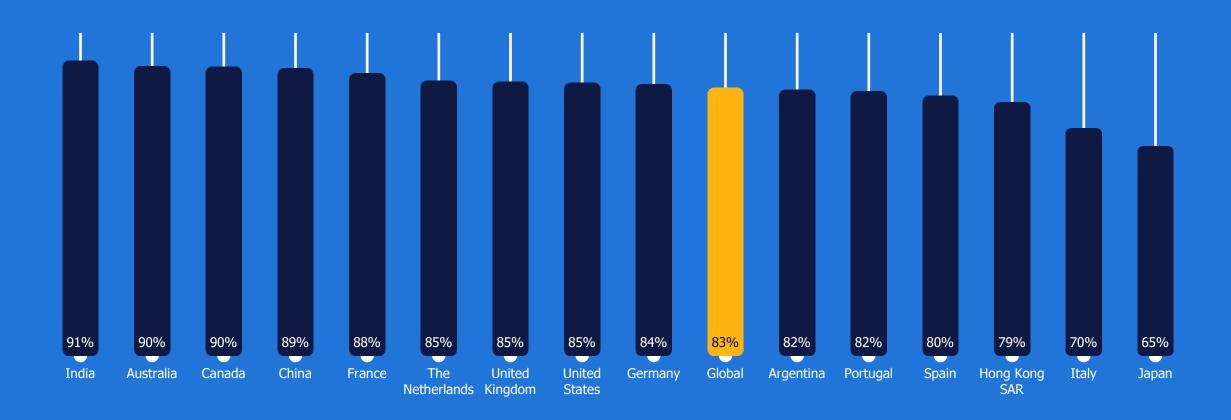


wellbeing.





83% feel they have adapted to their new working situation due to the Covid-19 pandemic.







84% of highly educated people feel they have adapted to their new working situation due to the Covid-19 pandemic.

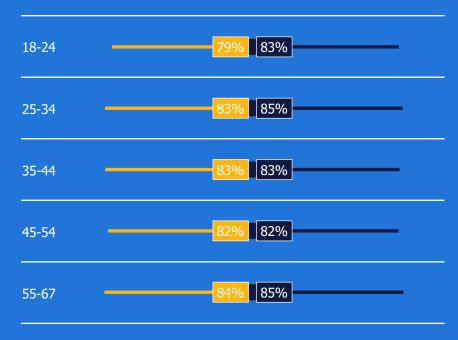








distribution by age & gender:





low and middle educated female employees adapted harder to the new working situation, scoring lower than their male counterparts (84%).



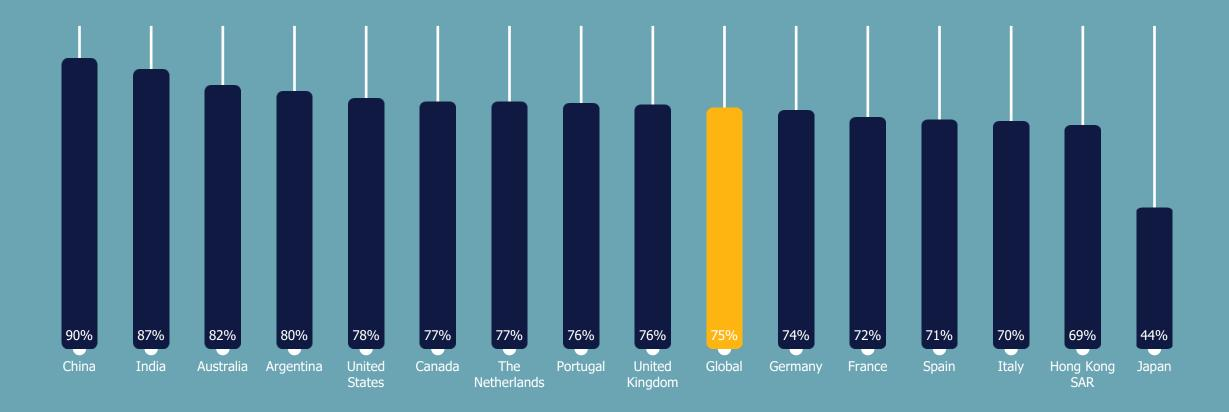
25-34 and 55-67 age groups adapted faster (84%); 18-24 age group adapted slower (82%).







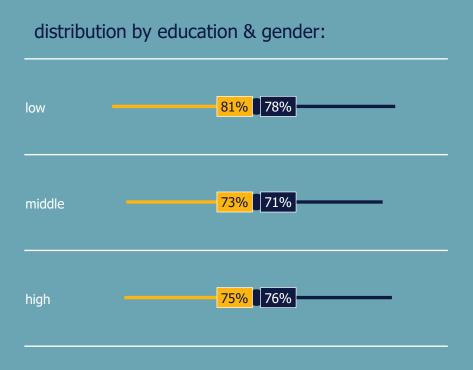
75% believe their employer is taking care of their wellbeing during this pandemic.







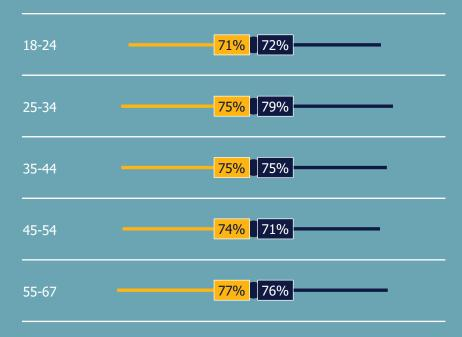
77% of people aged 25-34 believe their employer is taking care of their wellbeing during this pandemic.







distribution by age & gender:





lower educated people have a better perception of their employers wellbeing initiatives (middle – 72%; higher – 75%).

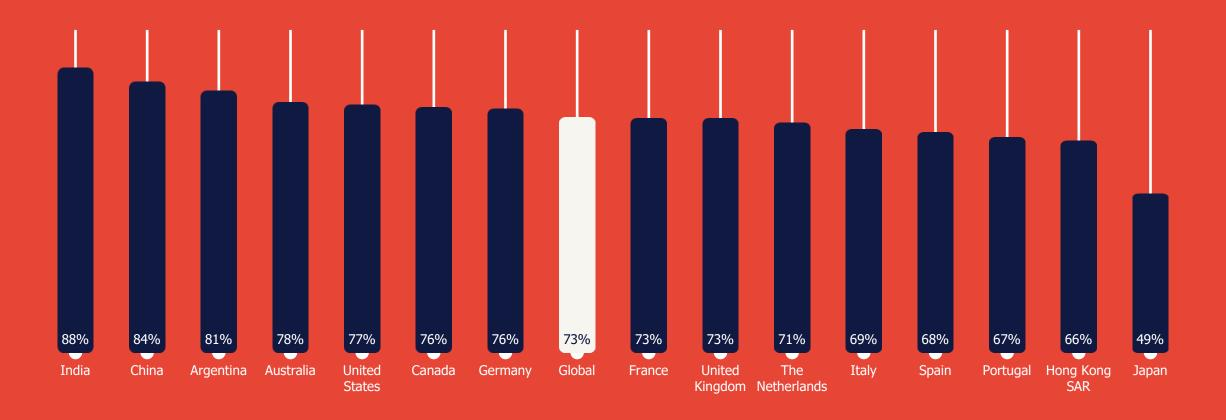




the 18-24 age group is behind their counterparts in their perception of their employer's wellbeing initiatives; 25-34 age group has the best perception (77%).



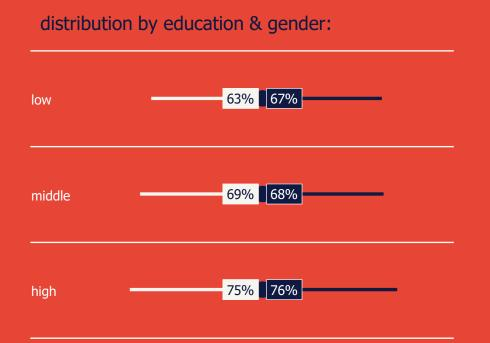
73% are able to shift working hours to better divide attention between family and work obligations.







74% of people aged 35-44 are able to shift working hours to better divide attention between family and work obligations.







distribution by age & gender:

18-24	72% 73%
25-34	72% 75%
35-44	75% 73%
45-54	72% 71%
55-67	73% 74%

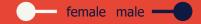


higher educated people have a higher work flexibility, compared to middle (69%) or lower (65%) educated people.



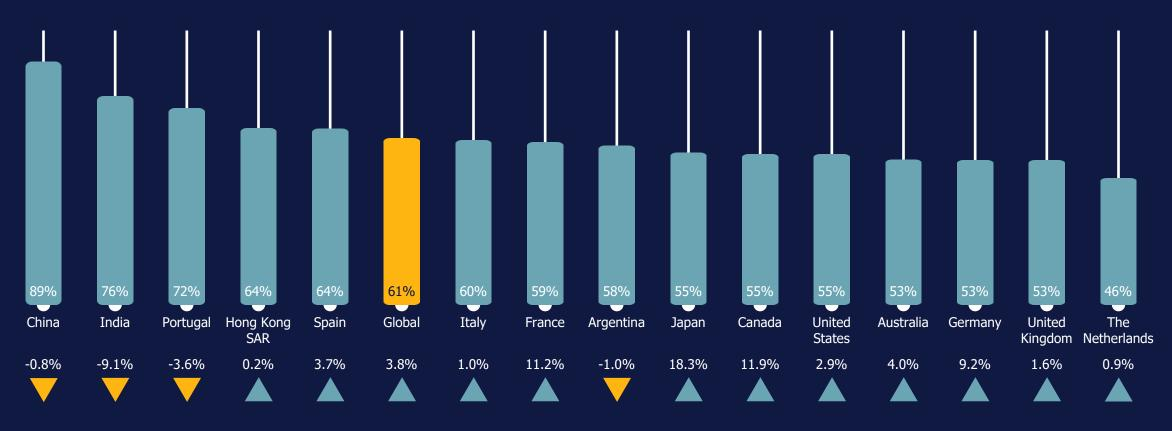
there is an equal distribution across age groups with a slight lead for the 35-44 age group.







61% of employers expect their staff to be available outside regular working hours - an increase of 3.8 % compared to november 2019.



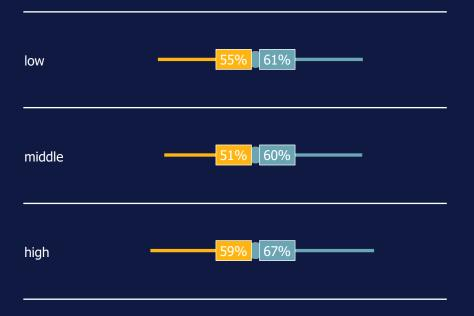
growth rates represent percentage points (pps.)





73% of male employees aged 18-24 are expected to be available outside regular working hours.

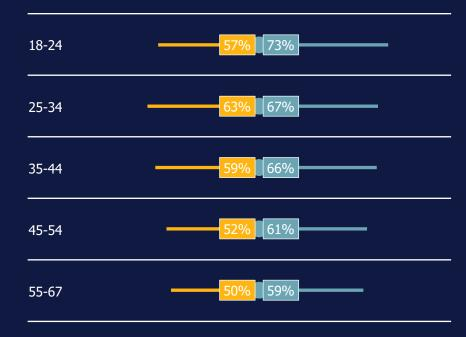
distribution by education & gender:







distribution by age & gender:





middle educated people are less required to work outside working hours. At the opposites sit higher educated (63%) and lower educated people (58%).



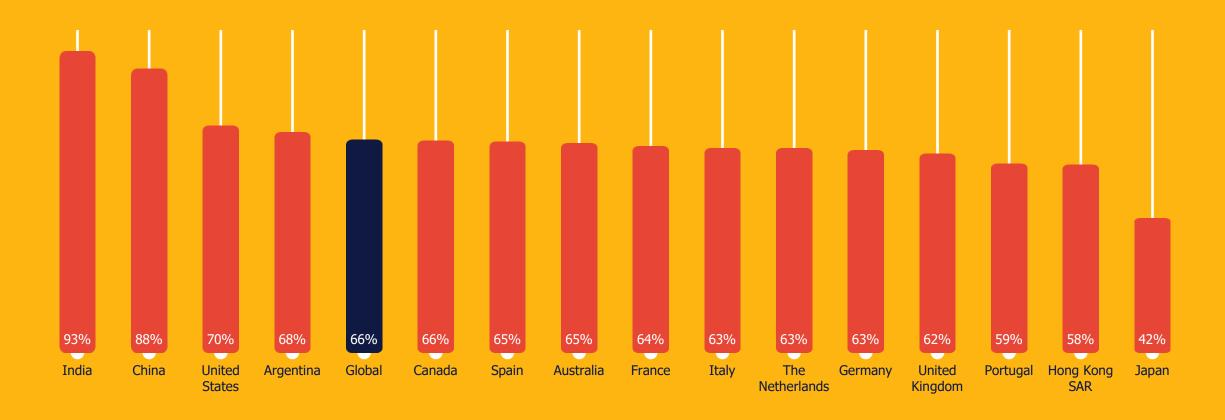
people under 35 are requested more often to work outside working hours.







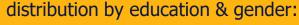
66% have regular online / virtual meetings via video conferencing to be aligned and informed.

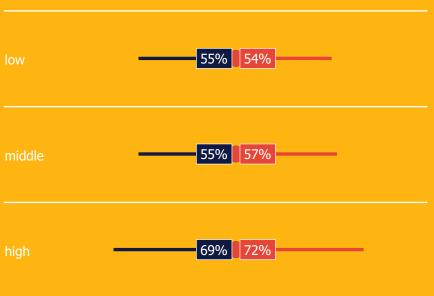






73% of male staff aged under 35 have regular online / virtual meetings via video conferencing to be aligned and informed.

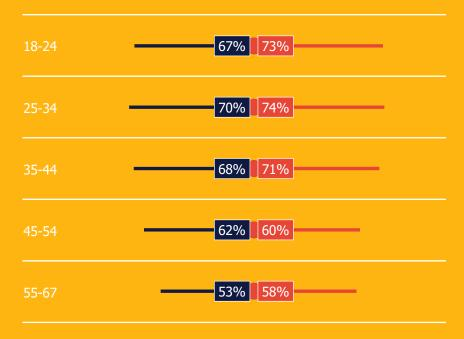








distribution by age & gender:





there is a high discrepancy in the usage of digital ways of communication between higher educated workers and their counterparts (middle: 56%; lower: 55%).








digital ways of communication are used in a higher degree by young workers (25-34: 67: 55%).



digitalization &

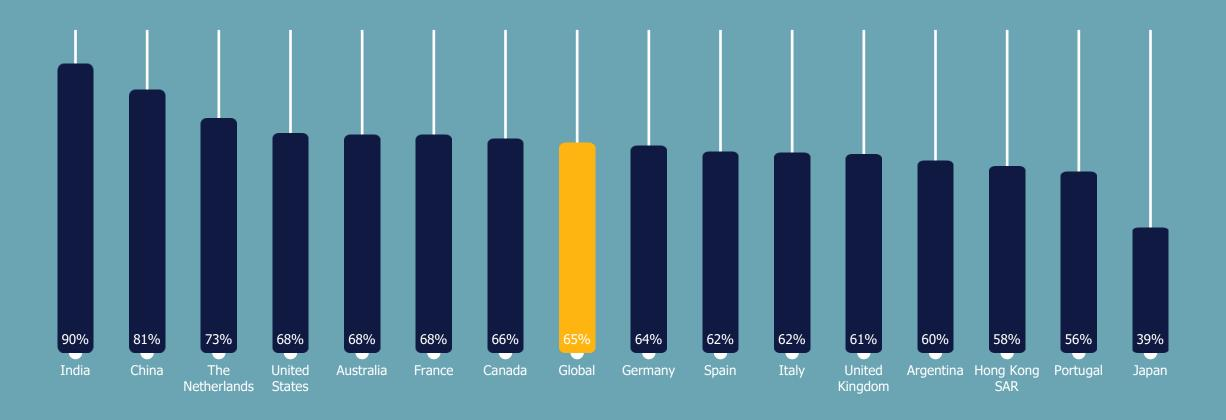


employers.





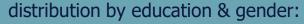
65% of employers invest in technical developments and digital solutions to help employees adapt to the new working situation.

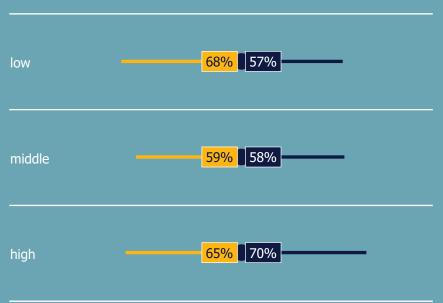






58% of low and middle educated male employees believe their employer is investing in technical equipment to help them adapt.

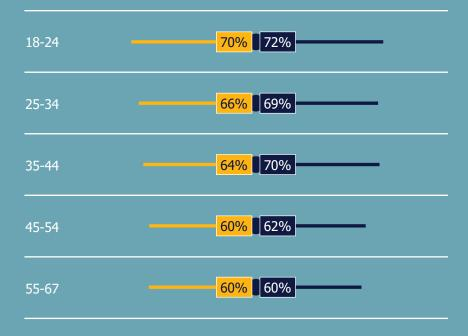








distribution by age & gender:





middle educated people feel their employers are not doing enough (from a technical perspective) to help them adapt to the new working situation.



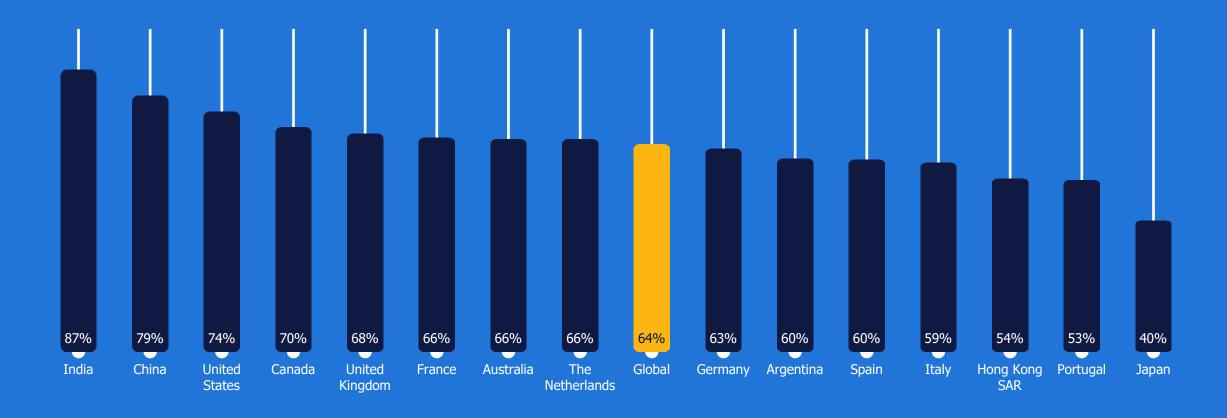




the 18-24 age cohort believes their employer is helping them to adapt; the figure drops as people get older (25-44: 67%; 45+: 61%).



64% of employers provide the technological equipment that allows employees to perform their job remotely.







67% of staff aged 25-44 believe their employer is equipping them technologically to perform their jobs remotely.

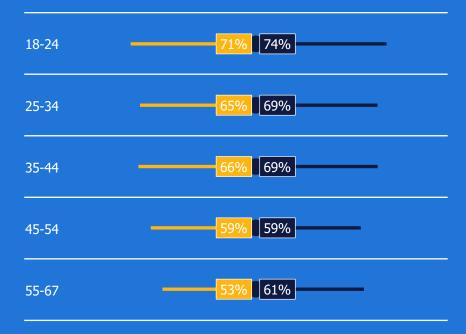
distribution by education & gender:







distribution by age & gender:





higher educated people are better equipped by their employers; there is a large gap between them and lower (54%) or middle (57%) educated employees.

female male -



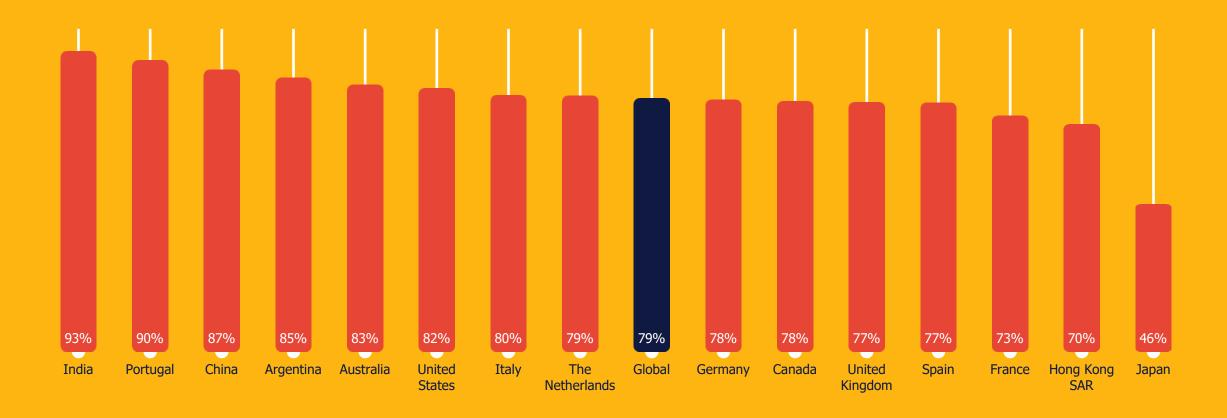


the gap between younger and older employees is even larger: only 58% of 45+ aged workers believe their companies are properly equipping them.





79% feel equipped to deal with the new digital way of working due to Covid-19.

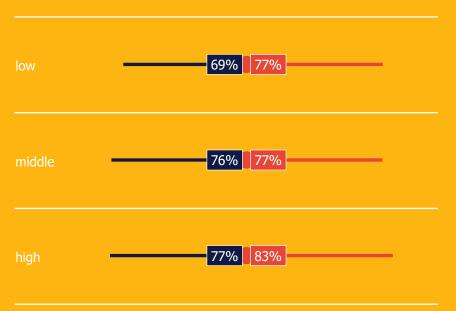






83% of male employees aged 25-34 feel equipped to deal with the new digital way of working due to Covid-19.

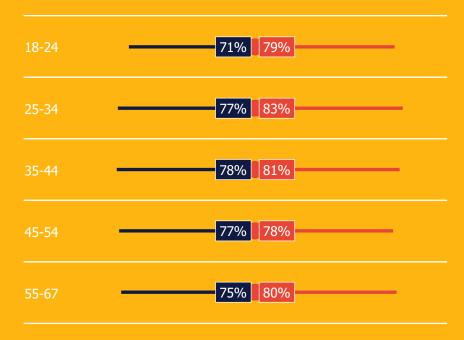
distribution by education & gender:







distribution by age & gender:





higher educated workers believe they are better equipped to deal with the new digital and 74% of lower educated workers.



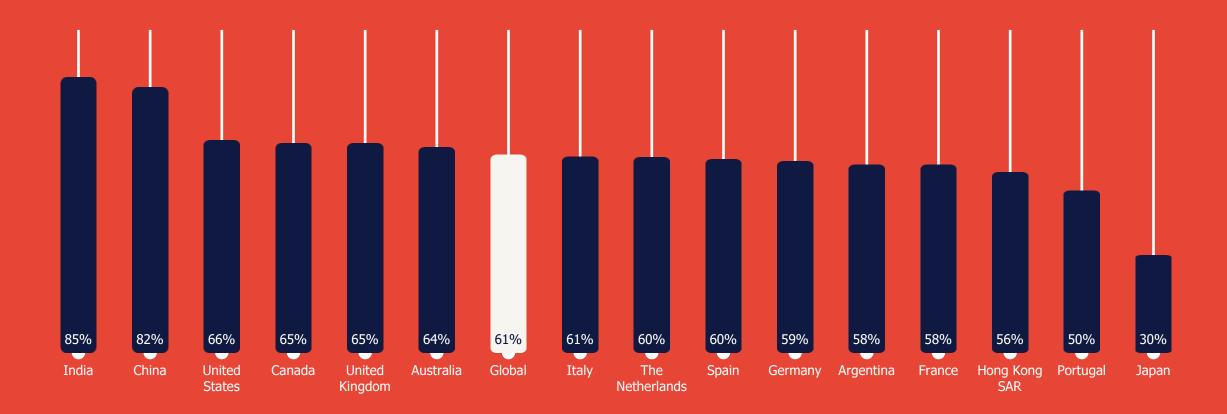




the 25-44 age cohort seems to be the best equipped; the 18-24 age group scored the



61% of employers invest in technical and digital trainings to help employees adapt to the new working situation.

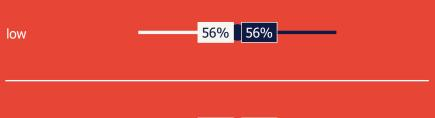






66% of female personnel aged 18-24 believe their employer invests in technical and digital trainings to help them adapt.

distribution by education & gender:











distribution by age & gender:

18-24	66% 71%
25-34	62% 69%
35-44	62% 64%
45-54	55% 56%
55-67	52% 57%



lower and middle educated staff believe they are not sufficiently trained by their employers; the ratio within higher educated people is greater: 64%.





of the 18-34 age cohort believe they are trained properly, while only 55% of older workers (45-67) believe the same thing.




I think it is my employer's responsibility to provide me with training to acquire digital skills to cope with the new situation.

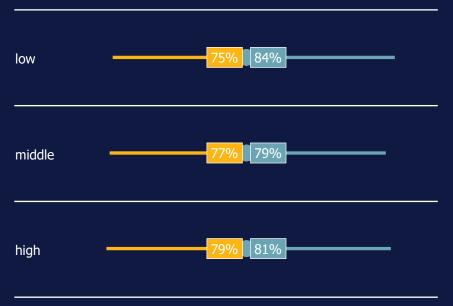






84% of low educated male staff believe the employer is responsible for training their workforce to acquire these digital skills.




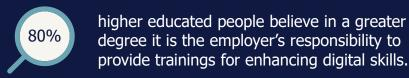






distribution by age & gender:







of people aged 25+ believe that it is the employers responsibility to provide training for their staff.







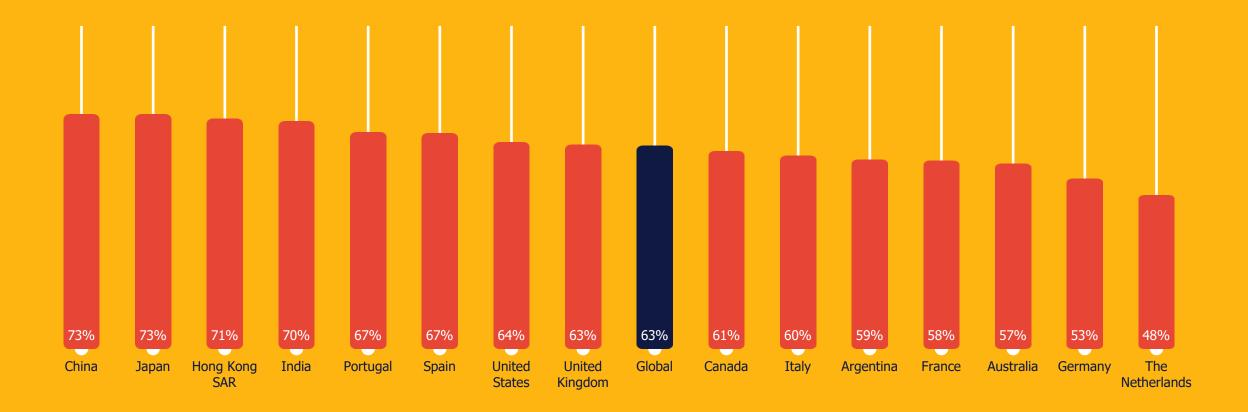
Covid-19



expectations.



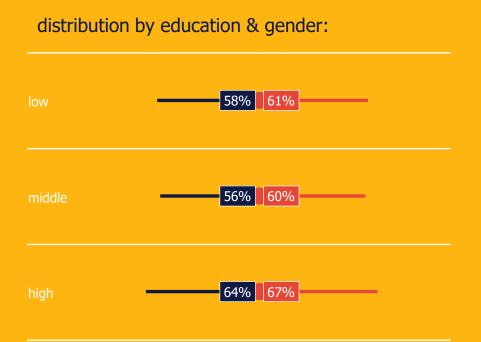
63% feel the Covid-19 pandemic has had a negative impact on their job.







57% of low and middle educated female employees feel the Covid-19 pandemic has had a negative impact on their job.







distribution by age & gender:

18-24	66% 66%
25-34	65% 67%
35-44	63% 68%
45-54	60% 62%
55-67	53% 57%





younger employees (up to 44) jobs have been impacted in a higher degree; only 55% of 55+ worker felt a negative impact on their

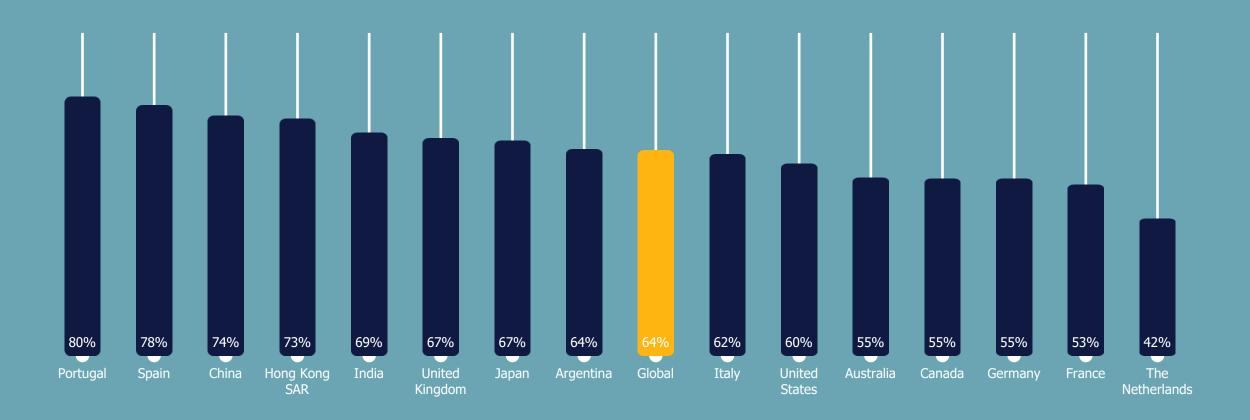




or middle (58%) ones.



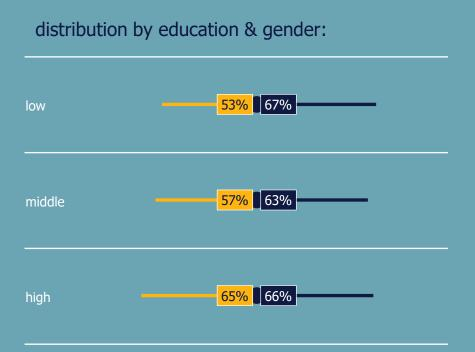
64% are concerned the Covid-19 situation will impact their job security negatively.







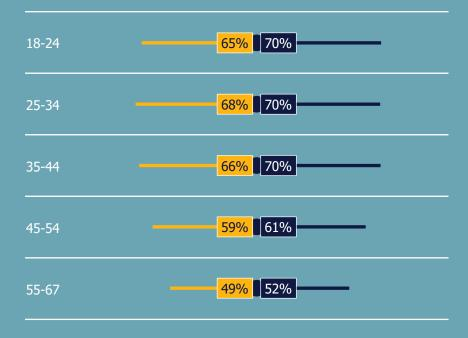
70% of male staff aged 18-44 are concerned the Covid-19 situation will impact their job security negatively.







distribution by age & gender:





for middle and lower educated people job security in relation with Covid-19 is of a lesser concern than for higher educated workers (65%).



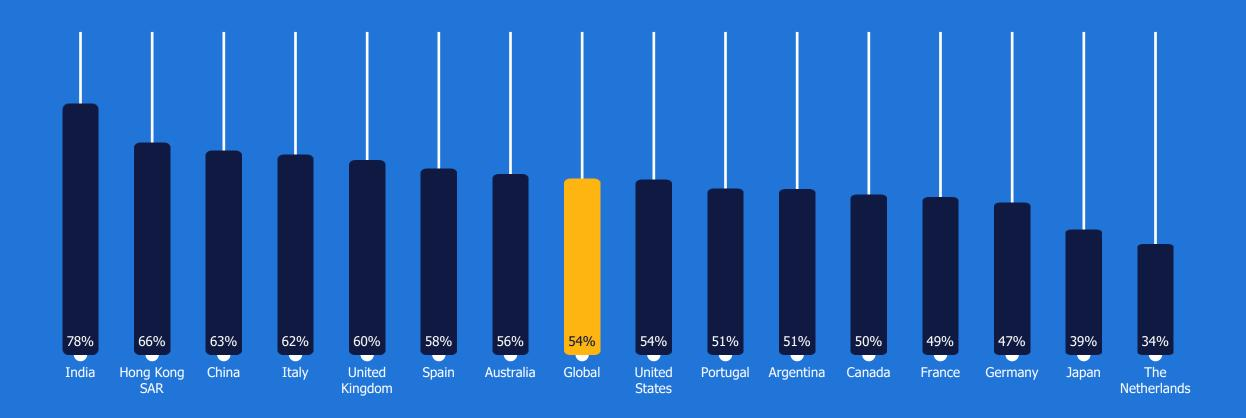
younger professionals (18-44) are more concerned for their job security, than their older counterparts (55-67: 51%).







54% expect to lose their job, if the business situation of their employer is affected by the Covid-19 crisis.

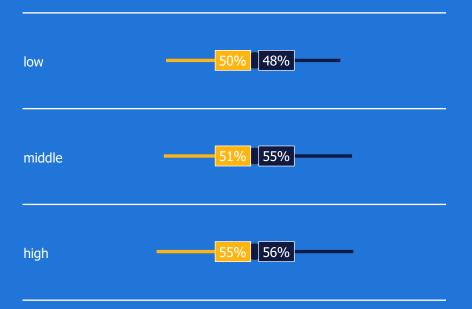






69% of male workers aged 18-24 expect to lose their job, if their employer's business situation is affected by the Covid-19 crisis.

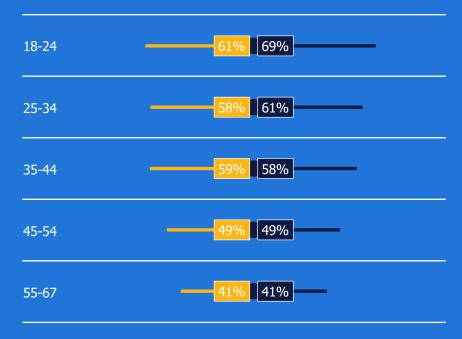
distribution by education & gender:







distribution by age & gender:





lower educated employees feel more secure about their jobs, compared to their counterparts with better education (middle: 53%, higher: 55%).



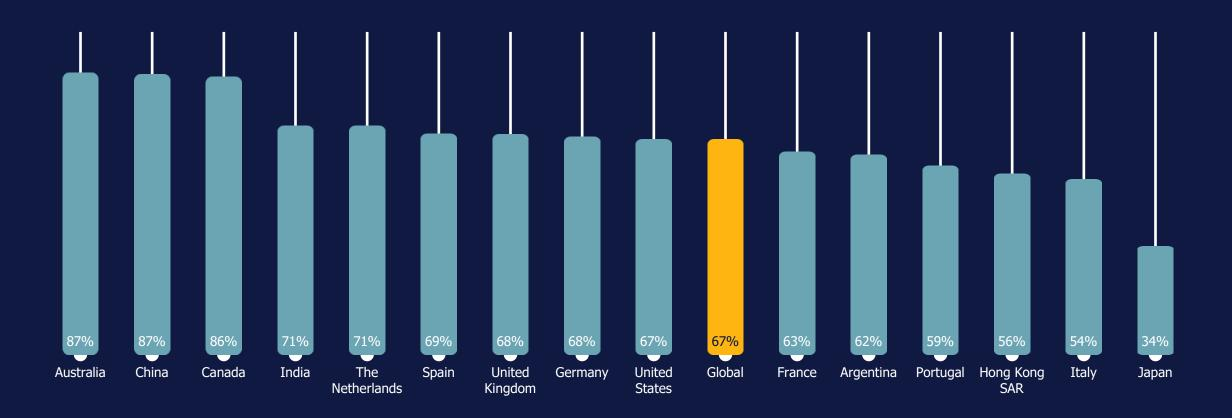
the youngest workforce (18-34) is the most insecure about their jobs, while those ending their careers (55-67) feel more secure (41%).







67% believe the government will actively help them, if they were to loose their jobs due to the Covid-19 crisis.

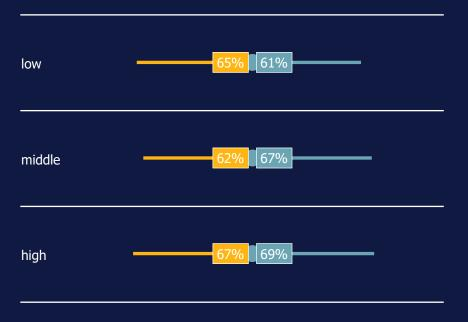






66% of female employees aged 25-54 believe the government will actively help them, if they were to loose their jobs.

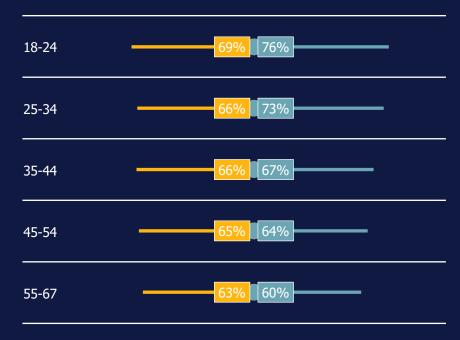
distribution by education & gender:

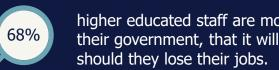






distribution by age & gender:





higher educated staff are more trustful in their government, that it will help them,



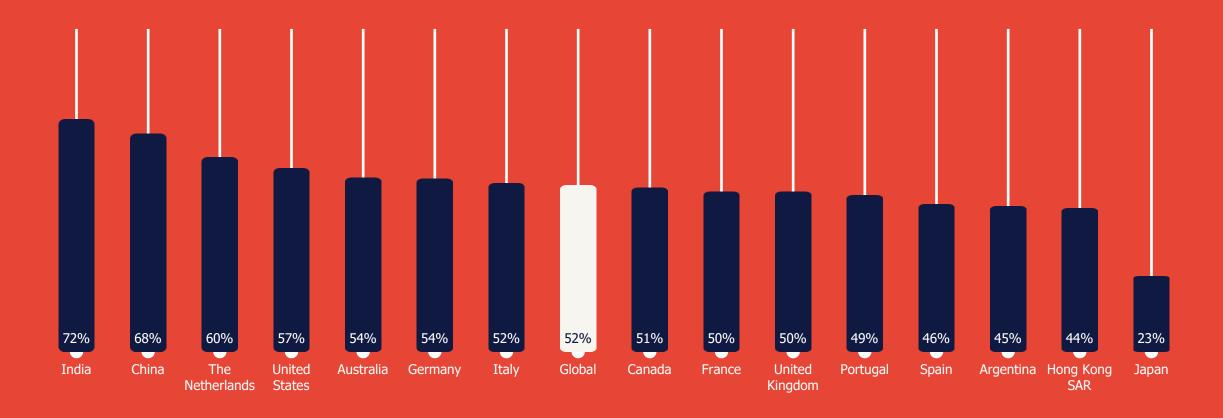
younger people (18-34) are more optimistic that their government will help them in case they lose their jobs; older people have a lesser degree of trust (45-67: 63%).







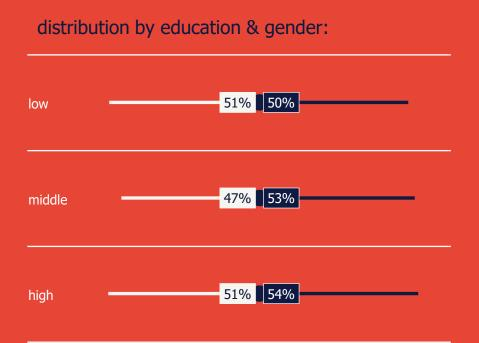
52% believe their employer would support them in finding a new position, if they were to lose their jobs.







65% of male staff aged 18-24 believe their employer would support them in finding a new position, if they were to lose their jobs.







distribution by age & gender:

18-24	62% 65%
25-34	52% 59%
35-44	53% 56%
45-54	44% 45%
55-67	42% 43%

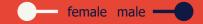


the trust in one's employer to offer support in case one losses its job is evenly distributed across levels of education.



there is a higher trust in one's employer among younger staff (18-24); only 44% of people aged 45+ believe their employer will help them should they lose their jobs.







sector

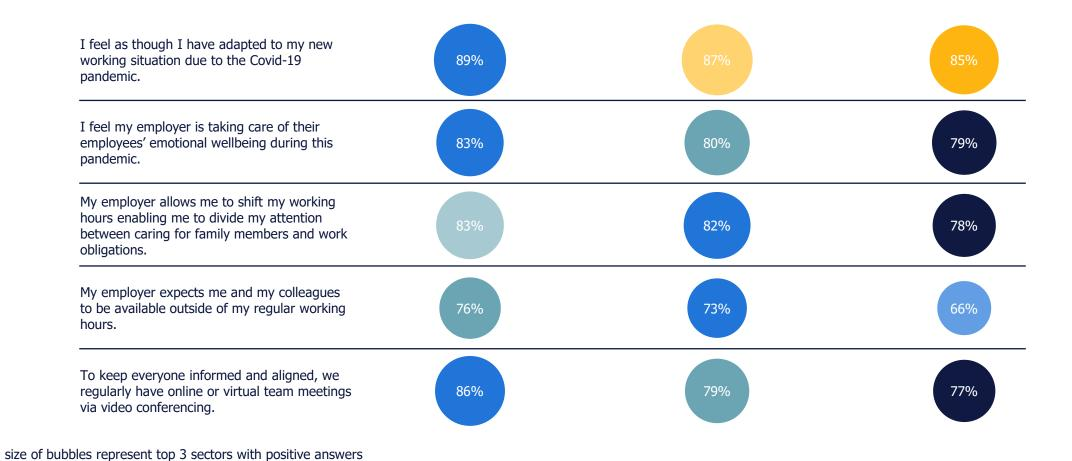


analysis.





work-life balance and wellbeing.













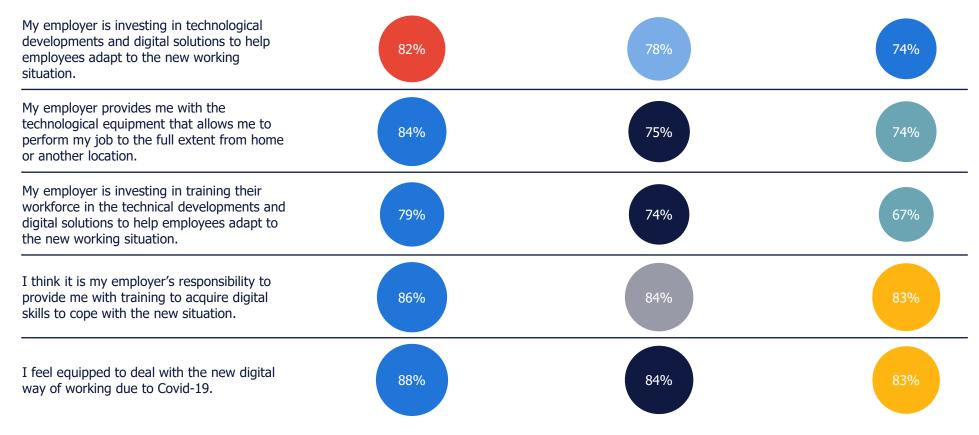
mining & utilities







digitalization and employers.



size of bubbles represent top 3 sectors with positive answers







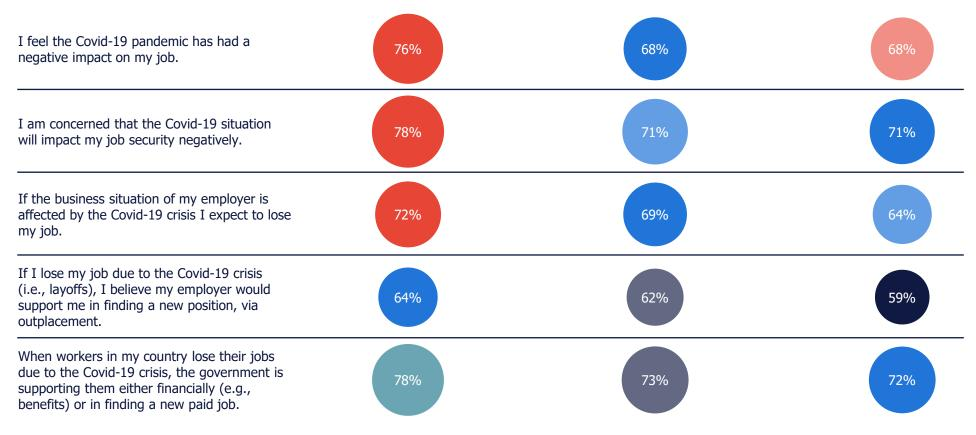








covid-19 expectations.



size of bubbles represent top 3 sectors with positive answers





about



randstad workmonitor.





about randstad workmonitor.

- The Workmonitor Covid-19 edition is assessing the overall impact of the coronavirus crisis on the workforce.
- This study was carried out online among employees aged 18-65, working a minimum of 24 hours a week in a paid job (not self-employed). Minimum sample size is 400 interviews for each market, based on panels from Dynata.
- The special edition survey was conducted from 7 to 22 May 2020 in the following markets:

Argentina	Germany	Portugal
Australia	Hong Kong SAR	Spain
Canada	India	The Netherlands
China	Italy	UK
France	Japan	US





contact information.



nr randstad

randstad

global marketing & communications corporate.communications@randstad.com +31 20 569 5623

media enquiries

karl hanuska press@randstad.com +31 6 1322 5136

research

max wright max.wright@randstad.com +31 6 1229 7221



randstad

human forward.

