Creating Parent & Student SSAT Accounts

This step-by-step will explain how to create parent/guardian and student accounts for the SSAT.



2 Types of Accounts

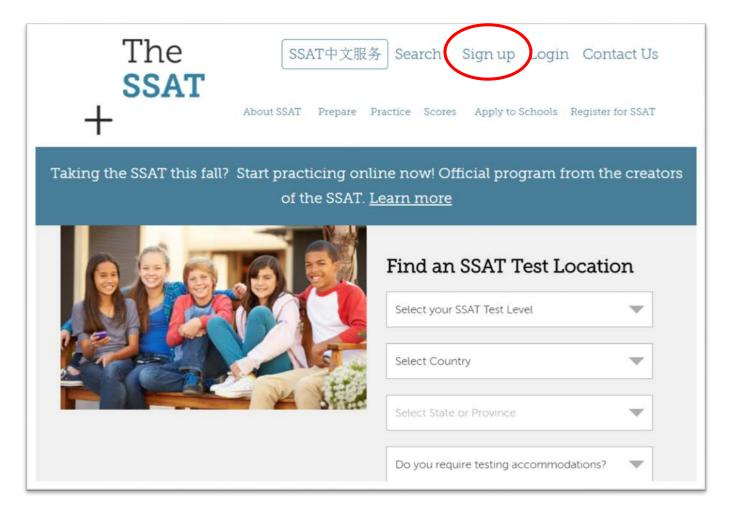
- The Parent/Guardian account has the ability to:
 - Register for SSATs
 - Print SSAT Admission Tickets
 - Request Testing Accommodations
 - Add/Remove Score Recipients
 - Purchase Services
 - View Scores
 - Complete and Submit SAOs (Standard Application Online)
 - Consent to and Register Children for The Character Skills Snapshot
- The Student account has the ability to:
 - Print SSAT Admission Tickets
 - Use SSAT Practice Online
 - View Scores
 - View SAO and Complete SAO Student Essay
 - Take The Character Skills Snapshot

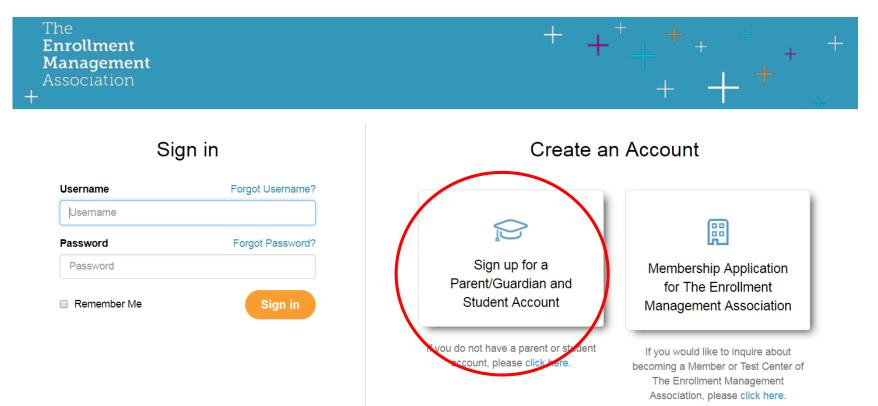
Also note...

- You only need to create one parent/guardian account, even if you have multiple students.
- You will have an opportunity to create more than one student account during the process.
- While you **must** create a student account initially, if you do not wish for your student to have access to the features in their account, you can disable it.
 - Remember, student accounts do not have the ability to make registration changes, apply for accommodations, or make purchases.



To get started, click "Sign up"





Enter the Parent/Guardian⁺+⁺ Information⁺+⁺+

Parent/Guardian					
Prefix First Name *		Initial	Last Nan	ne *	Suffix
Select V					
Primary Phone Number *			Secondary Phone N	umber	
555-555-5555	Select		555-555-5555		Select
Parent/Guardian Address Line 1 *					
Street Address					
Parent/Guardian Address Line 2					
Suite, Apartment or Building					
Parent/Guardian Address Line 3					
Country *	City *			Zipcode/Posta	I Code
Select	¥				
				agenter the second	
Create a username and password to Parent/Guardian Email Address *	log in as a parent o	r guardian	to manage your studer	nt's account.	
		r guardian	to manage your studer	nt's account.	
Parent/Guardian Email Address *		r guardian	to manage your studer	nt's account.	
Parent/Guardian Email Address * Parent Username * (You can use your email	t address)		to manage your studer	nt's account.	

Enter your first child's information

First Name *	м	iddle Name	Last Nam	e*	Suffix
Current Grade *	Current Scho	ol Type *		Interested In * (Select all that	
Select V	Select		٣	Day School Board	ling School
Date Of Birth *	Gender * ()		Ethnicity		
MM/DD/YYYY	Select	Ŧ	Select		,
Ex: 03/14/2006					
Native Language *					
Country Incountry and					
Search for your Language					
If you don't find yours, add it in the box.					
It you don't find yours, add it in the box. Create a username for your st Your student can log in to acc		Standard Application	on Online a	nd more.	
If you don't find yours, add it in the box. Create a username for your st Your student can log in to acc Student's Username *		Standard Applicati	on Online a	nd more.	
It you don't find yours, add it in the box. Create a username for your st Your student can log in to acco Student's Username * Create username	ess SSAT Practice,				o they can gain access to their
If you don't find yours, add it in the box. Create a username for your st Your student can log in to acco Student's Username * Create username Create Password * Your password must be at least 7 charac account.	ess SSAT Practice,				o they can gain access to their
It you don't find yours, add it in the box. Create a username for your st Your student can log in to acco Student's Username * Create username Create Password * Your password must be at least 7 charac	ess SSAT Practice,				o they can gain access to their

Yes, I agree to receive information from members schools.

contain information about school fairs, open houses, and scholarships.

Add another child account, $^{-+}$ + or accept the terms and conditions and click "Register."

 If you need to add another student, click the "+Add another student" button first.

> If you have another student needing access to ssat.org, please add them now. + Add another student

Terms and Conditions

Please read through the entire terms and conditions and check that you agree to register.

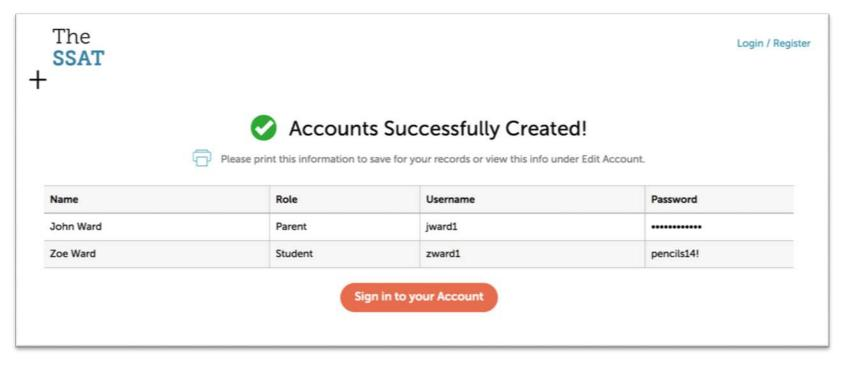
THIS PARENT/GUARDIAN CONSENT FORM is being presented for consideration by the parent or legal guardian (referred to as "Parent/Guardian" or as "You") of a child under the age of 18 ("Child") for whom the Parent/Guardian would like to register to receive and make use of assessment and application services offered by The Enrollment Management Association. In order to register a Child to participate in The Enrollment Management Association's assessments and/or use any services offered by or through The Enrollment Management Association, the Child's Parent/Guardian must complete this Consent Form online. You may register and provide consent for more than one Child at a time to participate in The Enrollment Management Association's assessments and/or use any services offered by or through The Enrollment Management Association, so long as You are the Parent or Guardian of each Child registered.

; I agree to these terms and conditions. *

Register

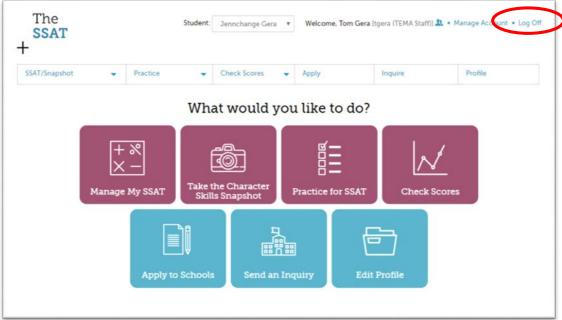
You're done!

- You can now log in to register for the SSAT, sign up for online practice, complete an SAO, or do anything else that requires an account.
- See the next pages for useful tips!

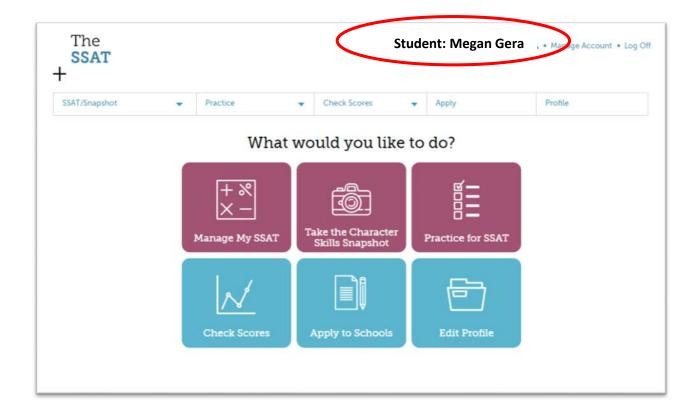


If you can't locate an option...

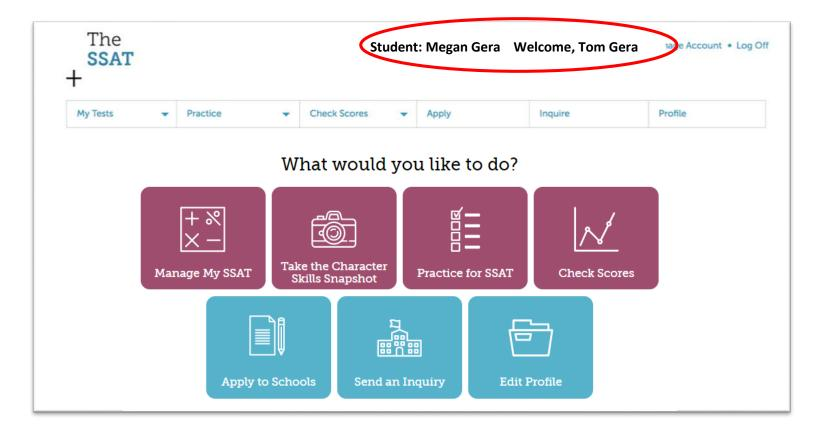
- When logged in as a parent, you will have options student accounts don't have.
- If you can't find an option, such as "Register for a Test," you're probably logged in to your child's account. Click "Log Off" and log in as the parent/guardian.



- This shows a student logged in.
- Notice there is no parent/guardian indication.

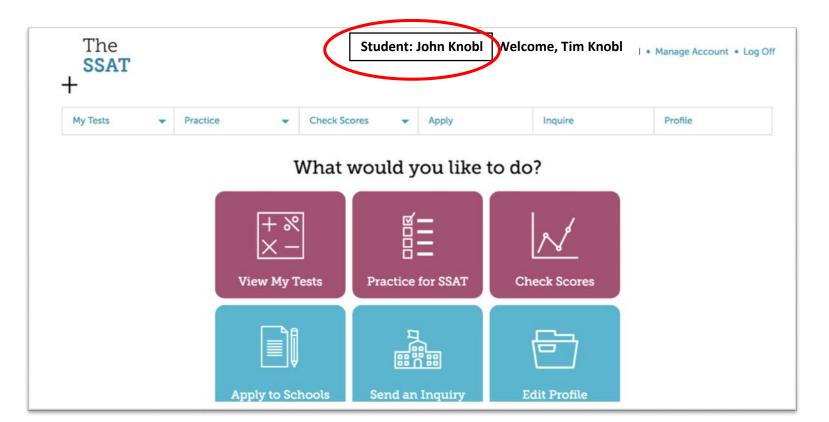


• This shows a parent/guardian named Tom Gera logged in and managing his daughter Megan's account.



If you have more than one child with an account

Parents/Guardians with more than one student can click the student name to select another student to manage from a dropdown menu.



Managing Your Account

Manage your account and update your profile information by clicking "Manage Account."

