

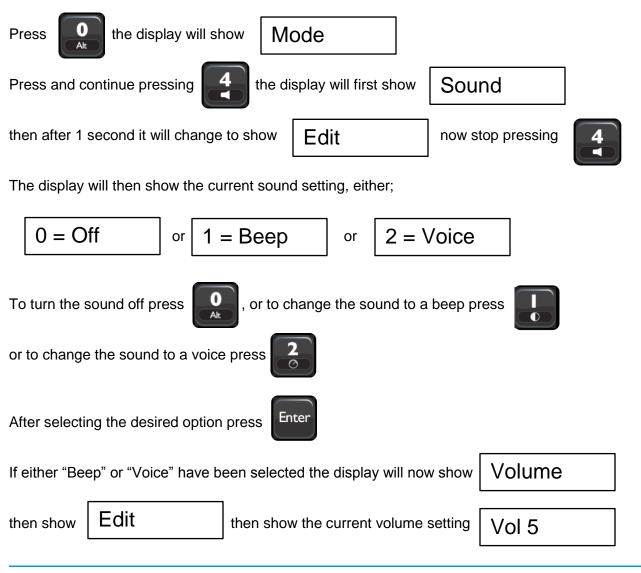


Changing the Sound Settings on the Martindale 900 Series

WARNING: Any maintenance work undertaken on a James Heal instrument must be done so by a trained and competent person. Where electrical work is detailed, this should only be completed by a qualified engineer. James Heal is not responsible for damage or injury arising from work carried out by any person not qualified to do so. If in doubt, please contact James Heal or your local James Heal Agent.

In English:

On the pre-set count keypad;







Select the desired volume level (From 1 to 6) by pressing a number 1 to 6.

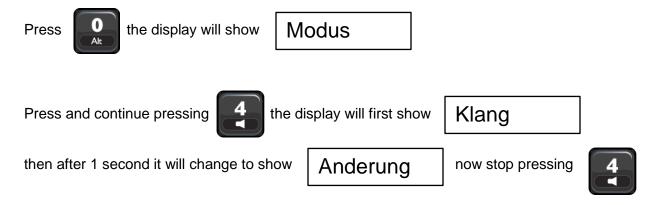
After selecting the desired volume press



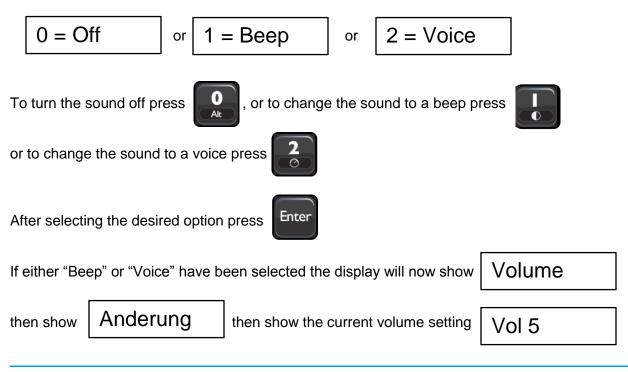
to return to normal operation.

With the language set to German:

On the pre-set count keypad;



The display will then show the current sound setting, either;







Select the desired volume level (1 to 6) by pressing a number 1 to 6.

After selecting the desired volume press Enter to return to normal operation.

