

HAND TOOLS

and Specialty Products for the Water, Sewer & Drain Industry

- Service Box Wrenches
- Service Box Accessories
- Combo Wrenches & Accessories
- Service & Valve Box Cleaners
- Gate Valve Wrenches & Accessories
- Gate Valve Tools & Accessories
- Valve Box Tools & Accessories
- Hydrant Markers & Tools
- Waterworks Tools
- Manhole Related Products



About New Concept Tools



Quality Water Products facility in South Barre, Massachusetts, home of New Concept Tools

NEW CONCEPT TOOLS was started by Harry Prescott in 1978 in a small workshop located in the rural town of South Barre, Massachusetts. Harry had been active in the waterworks business beginning at a very young age, following in the footsteps of his father Harry R. Prescott who began the waterworks supply company H.R. Prescott & Sons in West Boylston, Mass in 1914. Harry felt the industry was lacking in good quality hand tools. He started out by making improvements to the design of existing tools so that they would be safer and easier to use. As time went on Harry saw that there was a need for other tools that would make performing everyday tasks easier and more efficient all the while making safety a top priority.

Today, New Concept Tools are still being designed and built by people with decades of experience in various utility fields. All of our products are time-tested and field-tested and will stand up to the toughest jobs. We won't sell a tool or specialty product until we're sure it will perform beyond our customers' expectations. We have been designing and manufacturing tools since 1978.

We are constantly adding new tools to our line and improving established products based on comments we receive from users. Many products are redesigned versions of tools that have been in use for years. We improved the way they work and made them tougher by using heavy-duty materials such as Schedule 80 pipe, solid steel stock or ductile iron instead of lightweight tubular steel or cast iron as many others do. Although our products are made using improved designs and stronger materials, they are competitively priced.

We think you will agree that this is the finest line of waterworks hand tools and specialty products available. WE GUARANTEE OUR PRODUCTS AND YOUR SATISFACTION. All products sold by New Concept Tools are guaranteed to be free from defects in materials and workmanship for a period of one year from date of sale, provided such products are used properly and for their intended purpose.

In this catalog we have more than 200 different products that will help you work more efficiently, reduce your frustration and save you money.

HOW TO ORDER

To place an order please contact your local distributor. To locate the distributor in your area please call NCT at 1-800-288-4668, or visit us at www.newconcepttools.com.

Table of Contents

| SERVICE BOX WRENCHES | |
|--|----|
| 18" T Handle Service Box Wrench Pent End | 6 |
| 18" T Handle Service Box Wrench 2-Hole End | |
| 18" T Handle Service Box Wrench Rod End | |
| 18" T Handle Service Box Wrench Curb End | |
| Rod x Pent x 2-Hole on Handle | 8 |
| Rod x Pent x 2-Hole on Handle w/Debris Cleane | |
| Rod x Pent SB Wrench with Extended Shaft | 9 |
| Rod x 2-Hole SB Wrench with Extended Shaft | |
| Curb x Pent SB Wrench with Extended Shaft | |
| 18" T-Handle SB Wrench Pent with Curb Kicker | |
| Rod x Pent Slide Handle Service Box Wrenches | |
| Curb x Pent Slide Handle Service Box Wrenches | |
| Rod x 2-Hole Slide Handle Service Box Wrenches | |
| Point x Chisel Combo Key with Slotted Pent | |
| Telescopic Curb Wrench | 13 |
| SERVICE BOX ACCESSORIES | |
| 16" Service Box Cross Wrench | |
| Service Box Wrench Ends | 14 |
| 2½" Service Box Adjusting Tool, Screw Type | |
| Centering Rod Adapter for 2½" Service Box | |
| Telescoping Top Riser for 2½" Service Box | |
| Service Box Extensions | |
| High Security Service Box Extractor | |
| High Security Service Box Locking Device | 18 |
| COMBO WRENCHES | |
| Combination Valve & Curb Key Set | |
| All-In-One Combo Key | 21 |
| BOX CLEANERS | |
| Heavy Duty Service and Valve Box Cleaners | 23 |
| Valve & Service Box Cleaner Spoons | |
| Valve & Service Box Cleaner Drawings | 24 |
| 1" Service Box Cleaning Auger | 25 |
| 2½" Service Box Cleaning Auger | 25 |
| GATE VALVE WRENCHES | |
| Ratchet Gate Wrench (Aluminum or Steel) | 27 |
| Ratchet Gate Handle (Aluminum or Steel) | |
| Aluminum Ratchet Gate Handle Drawing | |
| Steel Ratchet Gate Handle Drawing | |
| Straight Handle Telescopic Gate Wrenches | |
| Folding Handle Telescopic Gate Wrenches | |
| Standard Gate Wrenches | |
| Gate Wrench Extension Stems | |
| Gate Stem Extension Bottom and Top Nut | |
| Gate Wrench End (only) | |
| Open Direction Plate | |
| GATE VALVE TOOLS | |
| Broken Nut Valve Wrench | 33 |
| Rounded Nut Grabber (R.N.G.) | |
| 2" Socket Ratchet Wrench | |
| Box Seat | |
| Handwheel For 2" Square Operating Nut | 36 |

| Adjustable Stem Guide | 37 |
|--|---------|
| - | 37 |
| VALVE BOX TOOLS | |
| Valve Box Top Lifter | 30 |
| Valve Box Cover Die Bar | |
| 22" Valve Box Cover Tongs | |
| | 00 |
| HYDRANT MARKERS & TOOLS | |
| Galvanized Spring Flags with Reflective B | |
| 4" x 5" Replacement Flag | |
| Safety Orange Hydrant Marker | |
| Universal Flag Kit | |
| Hydrant Setter | 43 |
| "Out of Service" Fire Hydrant Sign | |
| 16" Adjustable Hydrant Wrench | |
| Hydrant Tags | |
| 14" Hydrant Tag Crimping Tool | 44 |
| WATERWORKS TOOLS | |
| ¾"-1" Service Line Puller Kit | 46 |
| 11/4"-2" Service Line Puller Kit | 47 |
| ¾"-1" Service Line Puller Kit Instructions | 3 48 |
| ¾"-1" Service Line Puller Kit Diagram _ | 48 |
| 11/4"-2" Service Line Puller Kit Diagram | |
| Deep Well Sockets with ½" Drive | 49 |
| 6-pc Screwdriver Set | 49 |
| Blackhawk Proto® 118-Piece Tool Set | 50 |
| Armstrong ½" Drive Adjustable Torque W | |
| 2-pc Capped End Screwdriver Pry Bar Se | |
| Combo Flare & Rerounding Tool | |
| 3-pc Line-Up Pry Bar Set | |
| 3-pc Rolling Head Pry Bar Set | 52 |
| 12" Rolling Head Pry Bar | |
| Cast Iron Pipe Bursting Wedge | 53 |
| NPT Corporation Cleaners | |
| Meter Box Wrench | 54 |
| Hand Pentagon Wrench | |
| Corporation E-Z Out | |
| No. 1 & 2 Meter Lid Wrenches | |
| 5 ft. Tamping Bar | |
| Pipe Cleaner/Descaler | |
| 48" Fiberglass Tile Probe | |
| 48" Steel Tile Probe | 57 |
| MANHOLE RELATED PRODUCTS | |
| Loop Handle MH Cover Hooks | 59 |
| Chisel & Hammer Handle MH Cover Hook | |
| Manhole/Catch Basin Setter Sling | |
| Catch Basin Grate Sling | |
| Precast Concrete Manhole Barrel Sling _ | |
| Alphabetical Index | 62.64 |
| Terms & Conditions | |
| | |
| Quality Water Products Pipe O.D. Chart | |
| | |
| Poster | IIISert |

Tool Safety

Some basic tips when using hand tools

- Always provide training on how to choose the right tool for the job, how to correctly
 use each tool, and how to identify when tools need repair.
- Select the right tool for the job. Substitutes increase the chance of having an accident
- Use tools designed to allow wrist to stay straight. Avoid using hand tools with your wrist bent.
- Ensure that employees are properly trained in the safe use of hand tools.
- · Use good quality tools.
- · Keep tools in good condition at all times.
- Inspect tools for defects before use. Replace or repair defective tools.
- Keep cutting tools sharp and cover sharp edges with suitable covering to protect the tool and to prevent injuries from unintended contact.
- Replace cracked, splintered, or broken handles on files, hammers, screwdrivers, or sledges.
- Ensure that the handles of tools like hammers and axes fit tightly into the head of the tool.
- · Replace worn jaws on wrenches, pipe tools and pliers.
- · Redress burred or mushroomed heads of striking tools.
- Pull on a wrench or pliers. Never push unless you hold the tool with your palm open.
- Point sharp tools (e.g., saws, chisels, knives) laying on benches away from aisles and handles should not extend over the edge of the bench top.
- Maintain tools carefully. Keep them clean and dry. Store them properly after each use.
- Carry tools in a sturdy tool box to and from the worksite.
- Wear safety glasses, goggles, or face shield, and well-fitting gloves appropriate for the hazards to which you may be exposed when doing various tasks.
- Keep the work environment clean and tidy to avoid clutter which may cause accidents.
- Use a heavy belt or apron and hang tools at your sides, not behind your back.

What should I avoid when using hand tools?

- Do not use tools for jobs they are not intended to do. For example, do not use a slot screw driver as a chisel, pry bar, wedge or punch or wrenches as hammers.
- Do not apply excessive force or pressure on tools.
- · Do not cut towards yourself when using cutting tools.
- Do not hold the stock in the palm of your hand when using a cutting tool or a screwdriver.
- · Do not wear bulky gloves to operate hand tools.
- Do not throw tools. Hand them, handle first, directly to other workers
- Do not carry tools in a way that interferes with using both hands on a ladder, while climbing on a structure, or when doing any hazardous work. If working on a ladder or scaffold, tools should be raised and lowered using a bucket and hand line.
- Do not carry a sharp tool in your pocket.



General Safety Precautions

Employees who use hand and power tools and who are exposed to the hazards of falling, flying, abrasive and splashing objects, or exposed to harmful dusts, fumes, mists, vapors, or gases must be provided with the particular personal equipment necessary to protect them from the hazard. All hazards involved in the use of hand and power tools can be prevented by following five basic safety rules:

- · Keep all tools in good condition with regular maintenance.
- Use the right tool for the job.
- Examine each tool for damage before use.
- · Operate according to the manufacturer's instructions.
- Provide and use the proper protective equipment.



Wrenches Accessories



18" T Handle Service Box Wrenches

Pent End

This wrench is used to remove the plug from plug-type service box covers.

2-Hole End

This wrench is used to remove 2-hole service box covers.




| PRODUCT DESCRIPTION | LENGTH | WT. | PART NO. |
|---|--------|---------|----------|
| 18"T Handle Pent End Service Box Wrench | 2 ft. | 5 lbs. | 63188 3 |
| 18"T Handle Pent End Service Box Wrench | 3 ft. | 6 lbs. | 63189 |
| 18"T Handle Pent End Service Box Wrench | 4 ft. | 7 lbs. | 63196 |
| 18"T Handle Pent End Service Box Wrench | 5 ft. | 8 lbs. | 63200 2 |
| 18"T Handle Pent End Service Box Wrench | 6 ft. | 10 lbs. | 63203 |
| 18"T Handle 2-Hole End Service Box Wrench | 2 ft. | 6 lbs. | 63188 6 |
| 18"T Handle 2-Hole End Service Box Wrench | 3 ft. | 6 lbs. | 63189 6 |
| 18"T Handle 2-Hole End Service Box Wrench | 4 ft. | 8 lbs. | 63197 1 |

18" T Handle Service Box Wrenches

Rod End

This wrench fits the service box rod and is used to open or close the service valve.



Curb End

This wrench fits on the T-head of the service valve for opening and closing operations. Designed to work with $1\frac{1}{4}$ " & $2\frac{1}{2}$ " Buffalo style service boxes.



| PRODUCT DESCRIPTION | LENGTH | WT. | PART NO. |
|---|--------|---------|----------|
| 18"T Handle Rod End Service Box Wrench | 3 ft. | 6 lbs. | 63189 5 |
| 18"T Handle Rod End Service Box Wrench | 4 ft. | 7 lbs. | 63197 |
| 18"T Handle Rod End Service Box Wrench | 5 ft. | 8 lbs. | 63202 1 |
| 18"T Handle Rod End Service Box Wrench | 6 ft. | 10 lbs. | 63203 3 |
| 18"T Handle Rod End Service Box Wrench | 7 ft. | 12 lbs. | 63204 4 |
| 18"T Handle Rod End Service Box Wrench | 8 ft. | 14 lbs. | 63205 |
| 18"T Handle Curb End Service Box Wrench | 4 ft. | 8 lbs. | 63197 2 |
| 18"T Handle Curb End Service Box Wrench | 5 ft. | 9 lbs. | 63200 1 |
| 18"T Handle Curb End Service Box Wrench | 6 ft. | 11 lbs. | 63203 2 |
| 18"T Handle Curb End Service Box Wrench | 7 ft. | 12 lbs. | 63204 3 |
| 18"T Handle Curb End Service Box Wrench | 8 ft. | 14 lbs. | 63205 6 |
| 18"T Handle Curb End Service Box Wrench | 10 ft. | 16 lbs. | 63205 2 |
| 18"T Handle Curb End Service Box Wrench | 12 ft. | 19 lbs. | 63205 3 |

Rod End SBWs with Pent x 2-Hole on Handle

Rod x Pent x 2-Hole on Handle

This wrench has a rod end on the shaft for opening and closing the service valve and a pent end and 2-hole end on handle for removing either plug-type or 2-hole service box covers.

Rod x Pent x 2-Hole on Handle w/Debris Cleaner

This wrench has a rod end on the shaft for opening and closing the service valve. The handle has a pent end and 2-hole end for removing either type of service box covers plus a debris cleaner to clean around the plug on plug-type service box covers.



| PRODUCT DESCRIPTION | LENGTH | WT. | PART NO. |
|---|--------|---------|----------|
| Rod x Pent x 2-Hole on Handle Service Box Wrench | 2 ft. | 7 lbs. | 63188 1 |
| Rod x Pent x 2-Hole on Handle Service Box Wrench | 3 ft. | 8 lbs. | 63190 |
| Rod x Pent x 2-Hole on Handle Service Box Wrench | 4 ft. | 9 lbs. | 63193 |
| Rod x Pent x 2-Hole on Handle Service Box Wrench | 5 ft. | 11 lbs. | 63202 2 |
| Rod x Pent x 2-Hole on Handle Service Box Wrench | 6 ft. | 14 lbs. | 63203 1 |
| Rod x Pent x 2-Hole on Handle Service Box Wrench | 7 ft. | 17 lbs. | 63204 1 |
| Rod x Pent x 2-Hole on Handle Service Box Wrench | 8 ft. | 21 lbs. | 63205 1 |
| Rod x Pent x 2-Hole on Handle w/Debris Cleaner Service Box Wrench | 4 ft. | 11 lbs. | 63194 1 |
| Rod x Pent x 2-Hole on Handle w/Debris Cleaner Service Box Wrench | 5 ft. | 14 lbs. | 63199 |
| Rod x Pent x 2-Hole on Handle w/Debris Cleaner Service Box Wrench | 6 ft. | 17 lbs. | 63203 7 |

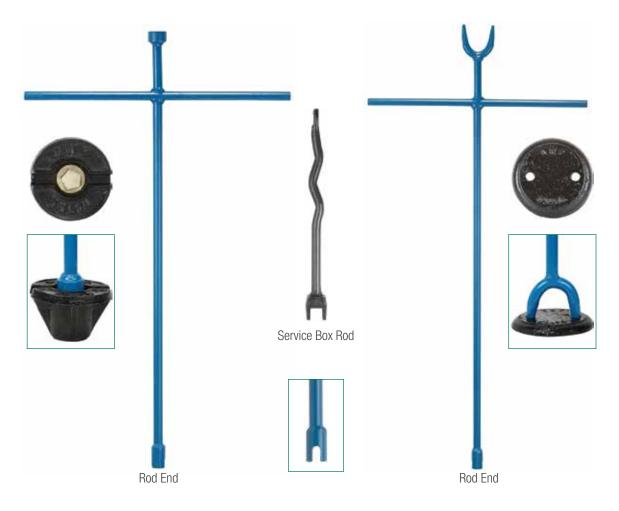
SERVICE BOX WRENCHES & ACCESSORIES SBWs with Extended Shaft

Rod x Pent with Extended Shaft

One end of this wrench fits the service box rod and is used to open or close the service valve. The other end is used to remove the plug from plug-type service box covers.

Rod x 2-Hole with Extended Shaft

One end of this wrench fits the service box rod and is used to open or close the service valve. The other end is used to remove 2-hole service box covers.



| PRODUCT DESCRIPTION | LENGTH | WT. | PART NO. |
|----------------------------------|--------|---------|----------|
| Rod x Pent with Extended Shaft | 4 ft. | 11 lbs. | 63193 2 |
| Rod x Pent with Extended Shaft | 5 ft. | 14 lbs. | 63202 3 |
| Rod x Pent with Extended Shaft | 6 ft. | 17 lbs. | 63203 4 |
| Rod x 2-Hole with Extended Shaft | 4 ft. | 11 lbs. | 63193 2H |
| Rod x 2-Hole with Extended Shaft | 5 ft. | 14 lbs. | 63202 3H |
| Rod x 2-Hole with Extended Shaft | 6 ft. | 17 lbs. | 63203 4H |


SERVICE BOX WRENCHES & ACCESSORIES SBWs with Extended Shaft

Curb x Pent with Extended Shaft

One end of this wrench has a curb end and is used to open or close the valve without a rod. The other end is used to remove the plug from plug-type service box covers. Designed to work with 11/4" & 21/2" Buffalo style service boxes.

18" T-Handle Pent with Curb Kicker

This handy wrench has a sliding cover lock which eliminates the common problem in plug-style service box covers; the cover un-screws while attempting to remove a stubborn pent plug. The slotted curb kicker holds the cover in place while the pent nut is unscrewed. This ruggedly built wrench comes in 3 ft. and 4 ft. lengths. Other lengths can be ordered.





| PRODUCT DESCRIPTION | LENGTH | WT. | PART NO. |
|---|--------|---------|----------|
| Curb x Pent with Extended Shaft Service Box Wrench | 4 ft. | 11 lbs. | 63193 2C |
| Curb x Pent with Extended Shaft Service Box Wrench | 5 ft. | 14 lbs. | 63202 3C |
| Curb x Pent with Extended Shaft Service Box Wrench | 6 ft. | 17 lbs. | 63203 4C |
| 18" T-Handle Pent with Curb Kicker Service Box Wrench | 3 ft. | 14 lbs. | 63189 CK |
| 18" T-Handle Pent with Curb Kicker Service Box Wrench | 4 ft. | 16 lbs. | 63196 CK |

SERVICE BOX WRENCHES & ACCESSORIES Slide Handle Service Box Wrenches

Rod x Pent

The Slide Handle makes this wrench more versatile than onepiece wrenches where the handle is fixed on one end or the other. The Rod end fits the service box rod and is used to open or close the service valve. The Pent end is used to remove the plug from plug-type service box covers.

Curb x Pent

The Slide Handle makes this wrench more versatile than one-piece wrenches where the handle is fixed on one end or the other. The Rod end fits the service box rod and is used to open or close the service valve. The Curb end opens or closes the service valve without the use of a rod. Designed to work with 1½" & 2½" Buffalo style service boxes.





Curb End

| PRODUCT DESCRIPTION | LENGTH | WT. | PART NO. |
|---|--------|---------|----------|
| Rod x Pent Slide Handle Service Box Wrench | 4 ft. | 10 lbs. | 63192 |
| Rod x Pent Slide Handle Service Box Wrench | 5 ft. | 11 lbs. | 63200 |
| Rod x Pent Slide Handle Service Box Wrench | 6 ft. | 12 lbs. | 63195 |
| Rod x Pent Slide Handle Service Box Wrench | 7 ft. | 13 lbs. | 63204 2 |
| Curb x Pent Slide Handle Service Box Wrench | 6 ft. | 17 lbs. | 63203 5 |
| Curb x Pent Slide Handle Service Box Wrench | 7 ft. | 22 lbs. | 63204 6 |
| Curb x Pent Slide Handle Service Box Wrench | 8 ft. | 24 lbs. | 63204 9 |

Slide Handle & Miscellaneous SBWs


Rod x 2-Hole

The Slide Handle makes this wrench more versatile than onepiece wrenches where the handle is fixed on one end or the other. The Rod end fits the service box rod and is used to open or close the service valve. The 2-hole end is used to remove 2-hole service box covers.



Point x Chisel Combo Key with Slotted Pent

This combination wrench has a slotted pentagon nut on the shaft, which gives it the ability to remove the pent nut from plug-style covers and to turn the service box rod to open or close the service valve. The handle has a pick point on one end and a chisel end on the other for removing debris and for prying.



| PRODUCT DESCRIPTION | LENGTH | WT. | PART NO. |
|--|--------|----------|----------|
| Rod x 2-Hole Slide Handle Service Box Wrench | 17 in. | 2.5 lbs. | 63204 8 |
| Rod x 2-Hole Slide Handle Service Box Wrench | 4 ft. | 4 lbs. | 63198 |
| Rod x 2-Hole Slide Handle Service Box Wrench | 5 ft. | 5 lbs. | 63200 4 |
| Rod x 2-Hole Slide Handle Service Box Wrench | 6 ft. | 6 lbs. | 63201 |
| Rod x 2-Hole Slide Handle Service Box Wrench | 7 ft. | 7 lbs. | 63204 5 |
| Rod x 2-Hole Slide Handle Service Box Wrench | 18 in. | 5 lbs. | 63212 3 |
| Rod x 2-Hole Slide Handle Service Box Wrench | 24 in. | 6 lbs. | 63212 4 |
| Rod x 2-Hole Slide Handle Service Box Wrench | 36 in. | 8 lbs. | 63212 5 |
| Rod x 2-Hole Slide Handle Service Box Wrench | 48 in. | 11 lbs. | 63212 6 |

Telescopic Curb Wrench

Telescopic Curb Wrench

This wrench is designed for Buffalo style service boxes. The curb end fits on the T-head of the service valve. There are 2 adjustable lengths available; 4' to 8' and 6' to 10'.



| PRODUCT DESCRIPTION | LENGTH | WT. | PART NO. |
|------------------------|----------|---------|----------|
| Telescopic Curb Wrench | 4-8 ft. | 14 lbs. | 63203 6 |
| Telescopic Curb Wrench | 6-10 ft. | 17 lbs. | 63203 8 |

Service Box Wrenches

16" Service Box Cross Wrench

This handy, all-purpose wrench is made like an automotive lug style wrench, for ease of use. It has a pentagon end and a 2-hole end for each style service box cover. It has a pick end for prying and a debris cleaner for removing dirt or ice from around the pentagon nut.

2½" Service Box Adjusting Tool, Screw Type

This 4 foot long wrench is used to adjust the length of 2½" Buffalo Style service boxes. Simply put wrench end into service box opening, and turn.





Service Box Wrench Ends









2-Hole End Slotted Pent End

Pent End Rod End

Curb End

| PRODUCT DESCRIPTION | WT. | PART NO. |
|--|---------|----------|
| 16" Service Box Cross Wrench | 4 lbs. | 63188 7 |
| 2½" Service Box Adjusting Tool, Screw Type | 21 lbs. | 63206 |
| 2-Hole Service Box Wrench End | < 1 lb. | 63210 |
| Slotted Pent Service Box Wrench End | < 1 lb. | 63204 |
| Rod Service Box Wrench End | < 1 lb. | 63207 3 |
| Curb Service Box Wrench End | < 1 lb. | 63207 15 |



SERVICE BOX ACCESSORIES

Rods & Risers Extensions Tools



SERVICE BOX ACCESSORIES

Rods & Risers

Centering Rod Adapter for 2½" Service Box

The 2½" Centering Rod Adapter is self-centering, assuring correct alignment of the curb stop, service box rod and curb box wrench in Buffalo Style service boxes.

The Centering Rod Adapter fits all curb stops. The 5/8" shaft is heavier than most service box rods making it strong enough to be used with 2" curb stops.



Telescoping Top Riser for 2½" Service Box

- Fits existing slide or screw type boxes by simply breaking off the pentagon bolt-tab.
- Has an adjustment height of 1" (minimum) to 12" or 24" (maximum).
- The top of the riser is offset to prevent it from turning while the pentagon stud is removed.
- Cover with standard pentagon head bolt is furnished.
- · Furnished with Dirt Shield.



| PRODUCT DESCRIPTION | LENGTH | WT. | PART NO. |
|---|---------|---------|----------|
| Centering Rod Adapter for 21/2" Service Box | 6 in. | 2 lbs. | 45349 2 |
| Centering Rod Adapter for 21/2" Service Box | 12 in.* | 2 lbs. | 45349 1 |
| Centering Rod Adapter for 21/2" Service Box | 24 in. | 5 lbs. | 45349 3 |
| Centering Rod Adapter for 21/2" Service Box | 36 in. | 9 lbs. | 45349 4 |
| Centering Rod Adapter for 21/2" Service Box | 48 in. | 14 lbs. | 45350 |
| Centering Rod Guide (not shown) | _ | 1 lb. | 45349 |
| Telescoping Top Riser for 21/2" Service Box | 12 in. | 8 lbs. | 45345 |
| Telescoping Top Riser for 21/2" Service Box | 24 in. | 15 lbs. | 45345 3 |
| Dirt Shield (only) | _ | < 1 lb. | 45345 1 |

^{*} Stock size, zinc plated

SERVICE BOX ACCESSORIES

Service Box Extensions

Service Box Extensions

Our service box extensions are made from Schedule 40 pipe and are used to increase the height of an existing service box or to accommodate greater depth in a new installation. The service box extension is installed by removing the existing cover and sliding the extension over the top of the box pipe. The extension is adjusted to the desired height and the set screw(s) are tightened to lock it in place before replacing the cover. Extensions are made in lengths from 3" to 24".



5/16" hardened, square head, cup point set screws for extra holding power and adjustability

| PRODUCT DESCRIPTION | LENGTH | WT. | PART NO. |
|---|--------|--------|----------|
| 1" Service Box Extension with 1 Set Screw | 3 in. | 1 lbs | 45594 |
| 1" Service Box Extension with 1 Set Screw | 6 in. | 1 lbs | 45595 |
| 1" Service Box Extension with 1 Set Screw | 9 in. | 2 lbs. | 45597 |
| 1" Service Box Extension with 1 Set Screw | 12 in. | 3 lbs. | 45600 |
| 1" Service Box Extension with 1 Set Screw | 18 in. | 4 lbs. | 45605 |
| 1" Service Box Extension with 1 Set Screw | 24 in. | 8 lb. | 45610 |
| 1" Service Box Extension with 2 Set Screws | 3 in. | 1 lbs | 45594 2 |
| 1" Service Box Extension with 2 Set Screws | 6 in. | 1 lbs | 45595 2 |
| 1" Service Box Extension with 2 Set Screws | 9 in. | 2 lbs. | 45597 2 |
| 1" Service Box Extension with 2 Set Screws | 12 in. | 3 lbs. | 45600 2 |
| 1" Service Box Extension with 2 Set Screws | 18 in. | 4 lbs. | 45605 2 |
| 1" Service Box Extension with 2 Set Screws | 24 in. | 8 lb. | 45610 2 |
| 1" Service Box Extension with 3 Set Screws | 3 in. | 1 lbs | 45594 3 |
| 1" Service Box Extension with 3 Set Screws | 6 in. | 1 lbs | 45595 3 |
| 1" Service Box Extension with 3 Set Screws | 9 in. | 2 lbs. | 45597 3 |
| 1" Service Box Extension with 3 Set Screws | 12 in. | 3 lbs. | 45600 3 |
| 1" Service Box Extension with 3 Set Screws | 18 in. | 4 lbs. | 45605 3 |
| 1" Service Box Extension with 3 Set Screws | 24 in. | 8 lb. | 45610 3 |
| 11/4" Service Box Extension with 2 Set Screws | 3 in. | 1 lbs | 45620 |
| 11/4" Service Box Extension with 2 Set Screws | 6 in. | 1 lbs | 45620 1 |
| 11/4" Service Box Extension with 2 Set Screws | 9 in. | 2 lbs. | 45620 2 |
| 11/4" Service Box Extension with 2 Set Screws | 12 in. | 3 lbs. | 45620 3 |
| 11/4" Service Box Extension with 2 Set Screws | 18 in. | 4 lbs. | 45620 4 |
| 11/4" Service Box Extension with 2 Set Screws | 24 in. | 8 lb. | 45620 5 |

SERVICE BOX ACCESSORIES

Service Box Tools

High Security Service Box **Locking Device**

The bronze Locking Device is placed on the service valve which prevents operation of the valve using a standard service box wrench. Because it's made of non-magnetic bronze, it can not be removed using a magnet.

To operate the service valve or to remove the locking device place the Extractor Tool down the service box and inset it into the Locking Device until the spring pin snaps into the spring pin hole.



| PRODUCT DESCRIPTION | WT. | PART NO. |
|--------------------------------------|--------|----------|
| Service Box Locking Device | 1 lb. | 63278 |
| Service Box Locking Device Extractor | 2 lbs. | 63278 1 |



Combination Valve & Curb Key Set All-In-One Combo Key




Combination Valve & Curb Key Set

Combination Valve & Curb Key Set

The Combination Valve & Curb Key Set takes the place of several waterworks wrenches. All components are stored in the heavy duty canvas bag which is rolled up and stored in your vehicle. You'll always have the right wrench available to operate any service or gate valve.





Consists of:

- A 1-Carrying bag
- **B** 1-2' Handle w/debris cleaner
- C 3-3' Extension shafts
- **D** 1-3' Rod end shafts
- E 1-2 Hole end
- F 1-Gate wrench end
- **G** 1-Curb end 3/4"-2"
- H 1-Pent End
- 5-Push pins

Carrying bag has extra compartments for other small tools.





| PRODUCT DESCRIPTION | LENGTH | WT. | PART NO. |
|----------------------------------|--------|---------|----------|
| Combination Valve & Curb Key Set | 42 in. | 30 lbs. | 63212 |

All-In-One Combo Key


The Swiss Army Knife of the Waterworks Industry

The Combo Key set combines six (6) waterworks service and valve box keys and wrenches into one lightweight assembly (approx. 23 lbs.). Its compact design makes it easy to store. The gate valve wrench and curb box key utilize a 4 ft. to 7 ft. telescoping shaft. All com-ponents slide together and lock in place with locking pins.



| PRODUCT DESCRIPTION | LENGTH | WT. | PART NO. |
|----------------------|-------------|---------|----------|
| All-In-One Combo Key | 4 ft - 7 ft | 23 lbs. | 63212 2 |





HEAVY DUTY SERVICE & VALVE BOX CLEANERS

Heavy Duty Service & Valve Box Cleaners
Cleaner Spoons
Cleaning Augers



SERVICE & VALVE BOX CLEANERS

Heavy Duty Service & Valve Box Cleaners

Heavy Duty Service & Valve Box Cleaners

- Twice the holding power of competitors' cleaners
- · Powder coated for corrosion resistance
- · Rubber coated handles for better grip
- · Interchangeable spoons
- · All welded construction



Valve and Service Box Cleaner Handle Assembly

Valve & Service Box Cleaner Spoons







Valve Box Clam Spoon



Retrieving Spoon Needle Nose Grip



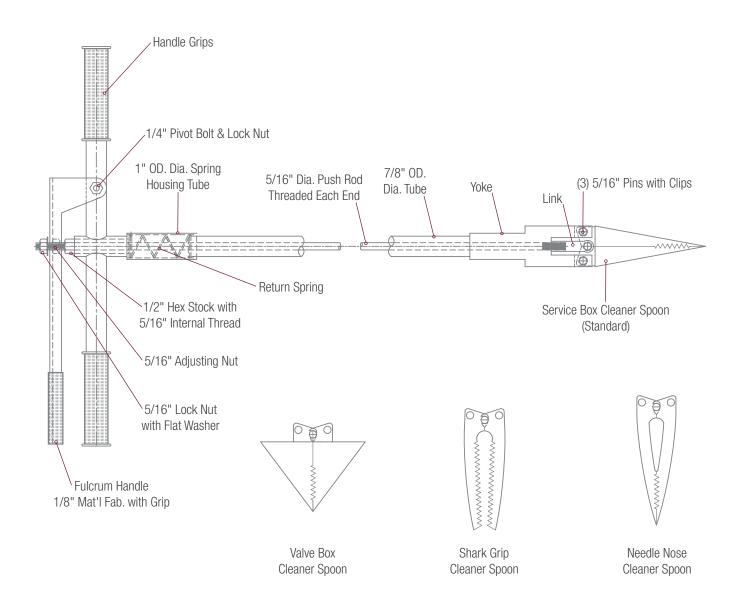
Retrieving Spoon Shark Grip

| PRODUCT DESCRIPTION | WT. | PART NO. |
|--------------------------|--------|-----------|
| Cleaner Handle Assembly | 3 lbs | 05922A |
| Std Valve & SB Spoon | 2 lbs | 63315 3SB |
| Std Spoons w/Yoke & Pins | 2 lbs. | 63315 3VB |
| 4½" VB Clam Spoon | 2 lbs. | 63322 CS |
| Needle Nose Spoon | 2 lbs. | 63315 3C |
| Shark Grip Spoon | 2 lbs. | 63315 3B |

| PRODUCT DESCRIPTION | LENGTH | WT. | STD NO. | CLAM NO. |
|-----------------------------|--------|---------|------------|-----------|
| Service & Valve Box Cleaner | 6 ft. | 13 lbs | 63315SB | 63318 1CS |
| Service & Valve Box Cleaner | 7 ft. | 14 lbs | 63315 1SB | 63316 1CS |
| Service & Valve Box Cleaner | 8 ft. | 15 lbs. | 63315 2SB | 63317 1CS |
| Service & Valve Box Cleaner | 10 ft. | 18 lbs. | 63315 10SB | 63317 5CS |
| Service & Valve Box Cleaner | 12 ft. | 25 lbs. | 63315 12SB | 63317 6CS |

Heavy Duty Service & Valve Box Cleaners

Interchangeable Cleaning Spoons



SERVICE & VALVE BOX CLEANERS

Cleaning Augers

1" Service Box Cleaning Auger* 2½" Service Box Cleaning Auger*



| PRODUCT DESCRIPTION | LENGTH | WT. | PART NO. |
|--------------------------------|--------|---------|----------|
| 1" Service Box Cleaning Auger | 4 ft. | 6 lbs. | 63313 01 |
| 1" Service Box Cleaning Auger | 5 ft. | 6 lbs. | 63313 02 |
| 1" Service Box Cleaning Auger | 6 ft. | 7 lbs. | 63313 |
| 1" Service Box Cleaning Auger | 7 ft. | 9 lbs. | 63313 04 |
| 2½" Service Box Cleaning Auger | 4 ft. | 7 lbs. | 63314 1 |
| 2½" Service Box Cleaning Auger | 5 ft. | 7 lbs. | 63314 3 |
| 2½" Service Box Cleaning Auger | 6 ft. | 8 lbs. | 63314 5 |
| 2½" Service Box Cleaning Auger | 7 ft. | 11 lbs. | 633147 |





Ratchet Gate Wrenches and Handles Telescopic Gate Wrenches Standard Gate Wrenches Extension Stems Accessories

GATE VALVE WRENCHES & ACCESSORIES Ratchet Gate Wrench or Handle (Only)

Ratchet Gate Handle

The new Ratchet Gate Wrench Handle makes operating a gate valve much easier. No more pushing and pulling a solid handle around and around. The gate wrench handle can be purchased separately or with standard 6 ft. gate wrench extension. It also can be adapted to existing gate wrenches by cutting off the han-dle and inserting and pinning the two together (template and pin included).



Steel Ratchet Gate Handle

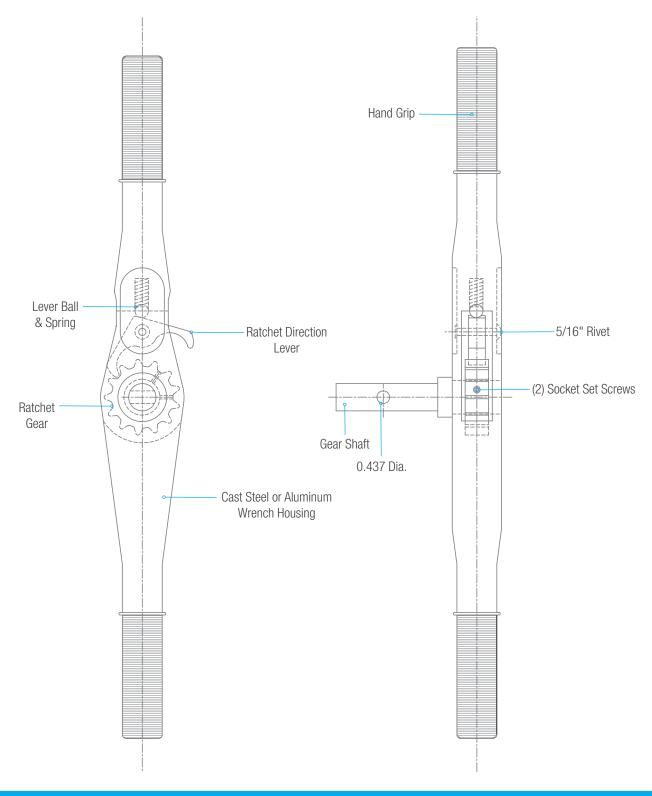


Swivel Nut

| PRODUCT DESCRIPTION | LENGTH | WT. | PART NO. |
|------------------------------|--------|---------|------------|
| Aluminum Ratchet Gate Wrench | 6 ft. | 24 lbs. | 63213 RHA |
| Aluminum Ratchet Gate Wrench | 7 ft. | 25 lbs. | 63208 3RHA |
| Aluminum Ratchet Gate Wrench | 8 ft. | 25 lbs. | 63216 RHA |
| Aluminum Ratchet Gate Wrench | 9 ft. | 26 lbs. | 63216 1RHA |
| Aluminum Ratchet Gate Wrench | 10 ft. | 29 lbs. | 63217 RHA |
| Aluminum Ratchet Gate Wrench | 11 ft. | 29 lbs. | 63217 1RHA |
| Aluminum Ratchet Gate Wrench | 12 ft. | 29 lbs. | 63208 5RHA |
| Aluminum Ratchet Handle | _ | 29 lbs. | 63209 2RH |
| Steel Ratchet Gate Wrench | 6 ft. | 30 lbs. | 63213 RHS |
| Steel Ratchet Gate Wrench | 7 ft. | 31 lbs. | 63208 3RHS |
| Steel Ratchet Gate Wrench | 8 ft. | 31 lbs. | 63216 RHS |
| Steel Ratchet Gate Wrench | 9 ft. | 32 lbs. | 63216 1RHS |
| Steel Ratchet Gate Wrench | 10 ft. | 35 lbs. | 63217 RHS |
| Steel Ratchet Gate Wrench | 11 ft. | 37 lbs. | 63217 1RHS |
| Steel Ratchet Gate Wrench | 12 ft. | 41 lbs. | 63208 5RHS |
| Steel Ratchet Handle | _ | 10 lbs. | 63209 3RH |

GATE VALVE WRENCHES & ACCESSORIES Ratchet Gate Handle

Aluminum & Steel Ratchet Gate Handle



GATE VALVE WRENCHES & ACCESSORIES

Telescopic Gate Wrenches

Straight Handle Telescopic Gate Wrenches

Telescopic Gate Wrenches are adjustable at the top and have a positive stop to prevent the bottom section from pulling free. A thumb screw secures the sections in position after length adjust-ment is made. The straight handle wrench is available in two adjustment lengths; 4'-8' and 6'-10'. The bottom shaft is made of 1¼" heavy wall tubing and the telescopic section is made of 1" square tubing. The handle is 24" long and made of 7/8" solid round stock.

Folding Handle Telescopic Gate Wrenches

The folding handle model allows for easy storage and shipping. It has an adjustment length of 52"-84". The bottom shaft is made of 1¼" heavy wall tubing and the telescopic section is made of 1" square tubing. The handle is 24" long and made of 1" solid round stock.



| PRODUCT DESCRIPTION | LENGTH | WT. | PART NO. |
|--|--------------|---------|----------|
| Straight Handle Telescopic Gate Wrench | 4 ft 8 ft. | 20 lbs. | 63213 3 |
| Straight Handle Telescopic Gate Wrench | 6 ft 10 ft. | 24 lbs. | 63213 4 |
| Folding Handle Telescopic Gate Wrench | 52 in 84 in. | 20 lbs. | 63213 2 |

GATE VALVE WRENCHES & ACCESSORIES Standard Gate Wrenches & Extensions

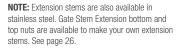
Standard Gate Wrenches

The shaft is made of 1" Schedule 80 steel pipe and has a heavy arch and a 2" square socket end. The handle is 24" long. Op-tional 2" swivel nut square socket end is available.



Gate Wrench Extension Stems

Each Extension Stem has a centering ring to keep it aligned in the valve box. It has a 2" heavy square socket on one end and a 2" heavy square nut on the other. Shafts are 1½" Schedule 40 pipe. Other shafts available on request. *Optional cup point set screws are available on request.





Standard Extension Stem With Fixed Operating Nut & Fixed Socket

| PRODUCT DESCRIPTION | LENGTH | WT. | PART NO. |
|----------------------------|--------|---------|----------|
| Standard Gate Wrench | 3 ft. | 15 lbs. | 63208 |
| Standard Gate Wrench | 4 ft. | 16 lbs. | 63208 1 |
| Standard Gate Wrench | 5 ft. | 18 lbs. | 63208 2 |
| Standard Gate Wrench | 6 ft. | 20 lbs. | 63213 |
| Standard Gate Wrench | 7 ft. | 21 lbs. | 63208 3 |
| Standard Gate Wrench | 8 ft. | 21 lbs. | 63216 |
| Standard Gate Wrench | 9 ft. | 22 lbs. | 63216 1 |
| Standard Gate Wrench | 10 ft. | 25 lbs. | 63217 |
| Standard Gate Wrench | 11 ft. | 27 lbs. | 63217 1 |
| Standard Gate Wrench | 12 ft. | 31 lbs. | 63208 5 |
| Gate Wrench Extension Stem | 1 ft. | 6 lbs. | 63209 |
| Gate Wrench Extension Stem | 2 ft. | 6 lbs. | 63209 2 |
| Gate Wrench Extension Stem | 3 ft. | 8 lbs. | 63209 3 |
| Gate Wrench Extension Stem | 4 ft. | 12 lbs. | 63209 4 |
| Gate Wrench Extension Stem | 5 ft. | 14 lbs. | 63209 5 |
| Gate Wrench Extension Stem | 6 ft. | 17 lbs. | 63209 6 |
| Gate Wrench Extension Stem | 7 ft. | 20 lbs. | 63209 7 |
| Gate Wrench Extension Stem | 8 ft. | 24 lbs. | 63209 8 |
| Gate Wrench Extension Stem | 9 ft. | 30 lbs. | 63209 9 |
| Gate Wrench Extension Stem | 10 ft. | 32 lbs. | 63209 10 |
| Gate Wrench Extension Stem | 11 ft. | 32 lbs. | 63209 11 |
| Gate Wrench Extension Stem | 12 ft. | 35 lbs. | 63209 12 |

GATE VALVE WRENCHES & ACCESSORIES Gate Wrench Accessories

Gate Stem Extension Bottom and Top Nut

Gate Stem Extension Nuts allow you to make your own gate valve extension stems by simply welding, pinning or bolting a length of pipe between them. They are available with attached pipe (shown below) designed to fit inside standard 11/4" pipe, or as nuts only.



Top Nut with Pipe Shaft



Gate Wrench End (only)





Opening Direction Plate Reversible for Open Right or Open Left

| PRODUCT DESCRIPTION | WT. | PART NO. |
|----------------------------------|---------|----------|
| Gate Stem Ext. Top Nut | 2 lbs. | 05795 A |
| Gate Stem Ext. Bottom Nut | 2 lbs. | 05796 A |
| Gate Stem Ext. Top Nut w/Pipe | 2½ lbs. | 05797A |
| Gate Stem Ext. Bottom Nut w/Pipe | 2½ lbs. | 05798 A |
| Opening Direction Plate | 1½ lbs. | 05800 A |
| Gate Wrench End (only) | 2 lbs. | 63218 |



GATE VALVE TOOLS & ACCESSORIES

Broken Nut Valve Wrench Rounded Nut Grabber Socket Ratchet Wrench Accessories



GATE VALVE TOOLS & ACCESSORIES

Broken Nut Valve Wrench

Broken Nut Valve Wrench

When a gate valve operating nut is broken off you can be left in a desperate situation. The Broken Nut Valve Wrench can solve your problem quickly. First, remove the broken nut from the valve box using one of the handy wrenches found on page 19 of this catalog. The Broken Nut Valve Wrench is attached to a T-Handle Wrench with a bolt and nut. The wrench is lowered in the valve box and the spring loaded pipe wrench jaws are slid around the stem. When the wrench is turned in the proper direc-tion, the jaw on the wrench will grab the valve stem, allowing you to open or close the valve while standing at ground level. The spring loaded jaw is reversible, allowing you to open or close a valve for both open right and open left valves.

Complete assemblies can be purchased in six different lengths length. See table below.



Broken Nut Valve Wrench Side View



Broken Nut Valve Wrench Bottom View



Broken Nut Valve Wrench Complete Assembly

| | | | 7 locorribity |
|---|--------|---------|---------------|
| PRODUCT DESCRIPTION | LENGTH | WT. | PART NO. |
| Broken Nut Valve Wrench | _ | 4 lbs. | 63269 |
| T-Handle (only) for Broken Nut Valve Wrench | 6 ft. | 20 lbs. | 63269 6H |
| T-Handle (only) for Broken Nut Valve Wrench | 7 ft. | 21 lbs. | 63269 7H |
| T-Handle (only) for Broken Nut Valve Wrench | 8 ft. | 22 lbs. | 63269 8H |
| T-Handle (only) for Broken Nut Valve Wrench | 9 ft. | 23 lbs. | 63269 9H |
| T-Handle (only) for Broken Nut Valve Wrench | 10 ft. | 25 lbs. | 63269 10H |
| T-Handle (only) for Broken Nut Valve Wrench | 11 ft. | 27 lbs. | 63269 11H |
| T-Handle (only) for Broken Nut Valve Wrench | 12 ft. | 31 lbs. | 63269 12H |
| Broken Nut Valve Wrench Complete Assembly | 6 ft. | 22 lbs. | 63269 6A |
| Broken Nut Valve Wrench Complete Assembly | 7 ft. | 23 lbs. | 63269 7A |
| Broken Nut Valve Wrench Complete Assembly | 8 ft. | 24 lbs. | 63269 8A |
| Broken Nut Valve Wrench Complete Assembly | 9 ft. | 25 lbs. | 63269 9A |
| Broken Nut Valve Wrench Complete Assembly | 10 ft. | 27 lbs. | 63269 10A |
| Broken Nut Valve Wrench Complete Assembly | 11 ft. | 28 lbs. | 63269 11A |
| Broken Nut Valve Wrench Complete Assembly | 12 ft. | 33 lbs. | 63269 12A |

GATE VALVE WRENCHES & ACCESSORIES

Rounded Nut Grabber (RNG)

Rounded Nut Grabber RNG Socket

The Rounded Nut Grabber is for operating valves that have deteriorated or for rounded operating nuts that a standard gate wrench will no longer open. The process of repairing or remov-ing valves in this condition is costly and time consuming. The R.N.G. Socket is made of heavy cast steel for strength and du-rability and will easily turn a compromised valve operating nut. This socket works on the "flats and rounds" principle. The socket fits over the 2" nut, grabbing the flat sides of the nut with the protruding rounds when rotated. The rounds will grab before the rotation can go past the corners. This unique tool is designed with a heavy-wall thickness to provide strength and torque ca-pability when dealing with valves that are difficult to turn. The stem is designed to fit firmly into a standard gate valve shaft for pinning or can be supplied complete with a T-handle wrench to your desired length. Each Rounded Nut Grabber is supplied with a template for drilling a hole in a gate wrench in the proper location. The Template can be purchased separately as well.



T-Handle for Rounded Nut Grabber

| PRODUCT DESCRIPTION | LENGTH | WT. | PART NO. |
|---|--------|---------|-----------|
| Rounded Nut Grabber | _ | 6 lbs. | 63264 |
| T-Handle (only) for Rounded Nut Grabber | 6 ft. | 20 lbs. | 63264 6H |
| T-Handle (only) for Rounded Nut Grabber | 7 ft. | 21 lbs. | 63264 7H |
| T-Handle (only) for Rounded Nut Grabber | 8 ft. | 22 lbs. | 63264 8H |
| T-Handle (only) for Rounded Nut Grabber | 9 ft. | 23 lbs. | 63264 9H |
| T-Handle (only) for Rounded Nut Grabber | 10 ft. | 25 lbs. | 63264 10H |
| T-Handle (only) for Rounded Nut Grabber | 11 ft. | 27 lbs. | 63264 11H |
| T-Handle (only) for Rounded Nut Grabber | 12 ft. | 31 lbs. | 63264 12H |
| Rounded Nut Grabber Complete Assembly | 6 ft. | 26 lbs. | 63264 6A |
| Rounded Nut Grabber Complete Assembly | 7 ft. | 27 lbs. | 63264 7A |
| Rounded Nut Grabber Complete Assembly | 8 ft. | 28 lbs. | 63264 8A |
| Rounded Nut Grabber Complete Assembly | 9 ft. | 29 lbs. | 63264 9A |
| Rounded Nut Grabber Complete Assembly | 10 ft. | 30 lbs. | 63264 10A |
| Rounded Nut Grabber Complete Assembly | 11 ft. | 32 lbs. | 63264 11A |
| Rounded Nut Grabber Complete Assembly | 12 ft. | 36 lbs. | 63264 12A |
| Template | _ | 11 oz. | 63264 TEM |

GATE VALVE TOOLS & ACCESSORIES

2" Socket Ratchet Wrench

2" Socket Ratachet Wrench

This versatile wrench is handy either in the field, where it can be used to operate gate valves before they are buried, or in a plant or pump station where it can replace the standard handwheel on non-rising stem valves so it can't be operated by unauthorized personnel. Ideal for quickly opening and closing tapping valves. Rugged heavy duty steel construction with rubber handle for comfort and safety.



| PRODUCT DESCRIPTION | LENGTH | WT. | PART NO. |
|--------------------------|--------|----------|----------|
| 2" Socket Ratchet Wrench | _ | 4.5 lbs. | 63182 9 |

GATE VALVE WRENCHES & ACCESSORIES

Gate Valve Accessories

Box Seat

The Box Seat is a high-strength, plastic device designed to eliminate the annoying and costly problem of having to re-dig a valve box base that has shifted off center during the backfilling process. The Box Seat is easily installed by removing the valve's operating nut and sliding it over the valve stem. When in place, it automatically centers the valve box base around the operating nut and prevents the backfill material from interfering with valve operation while still allowing surface water to drain out. Any surface debris that does enter the valve box can quickly and easily be cleaned out using a box cleaner (see page 19).



Handwheel For 2" Square Operating Nut

The Handwheel is made of ductile iron for strength. The square head cap screw with cup point assures that the handwheel stays locked onto the operating nut. The raised lettering is $\frac{1}{2}$ " high minimum. The 2" square nut protrudes $\frac{3}{4}$ " above the handwheel top surface which provides the option of using a Standard Gate Wrench. An optional $\frac{3}{4}$ " speed handle is available for valve exercising.



| PRODUCT DESCRIPTION | LENGTH | WT. | PART NO. |
|---------------------------------------|--------|---------|----------|
| Box Seat (QWP)* | _ | <1 lbs | 45158 |
| Box Seat (plain) | _ | <1 lbs | 45158 P |
| Handwheel For 2" Square Operating Nut | 10 in. | 7 lbs. | 40830 |
| Handwheel For 2" Square Operating Nut | 12 in. | 8 lbs. | 40831 |
| Handwheel For 2" Square Operating Nut | 14 in. | 10 lbs. | 40832 |
| Handwheel For 2" Square Operating Nut | 16 in. | 12 lbs. | 40833 |
| Handwheel For 2" Square Operating Nut | 20 in. | 17 lbs. | 40834 |
| Handwheel For 2" Square Operating Nut | 24 in. | 21 lbs. | 40836 |
| Rev. Speed Handle for Handwheel | _ | 1 lbs | 40837 |


^{*}Box Seats can be provided with your company logo. Call NCT for more information.

GATE VALVE TOOLS & ACCESSORIES

Gate Valve Accessories & Tools

Adjustable Stem Guide





Valve Setter*

The Valve Setter improves safety and simplifies the lowering of 4" to 12" gate valves with 2" operating nut into the trench.



New 2-piece design makes it stronger and easier to use!



| PRODUCT DESCRIPTION | LENGTH | WT. | PART NO. |
|-------------------------|--------|---------|----------|
| Adjustable Stem Guide | _ | 25 lbs. | 63330 |
| 4" to 12" Valve Setter* | _ | 5 lbs | 63214 |

^{*}Valve Setters are pull-tested and tagged with capacity.





Valve Box Top Lifter

Valve Box Cover Die Bar

Valve Box Cover Tongs




VALVE BOX TOOLS & ACCESSORIES

Valve Box Tools

Valve Box Top Lifter

The Valve Box Top Lifter is used to lift the top section* of slide-type valve boxes. All that is required is to dig half way around the top flange and put the lifter in place. Hook a chain to the lifter and, with a backhoe, gently lift to desired height.





Valve Box Cover Die Bar





22" Valve Box Cover Tongs

- · Rugged steel design
- · Zinc plated for rust protection
- · Extra long for less bending
- · Rubber grips on handles for comfort and safety





| PRODUCT DESCRIPTION | LENGTH | WT. | PART NO. |
|---------------------------|--------|--------|----------|
| Valve Box Top Lifter* | _ | 14 lbs | 63214 15 |
| Valve Box Cover Die Bar | _ | 2 lbs | 63282 2 |
| 22" Valve Box Cover Tongs | _ | 7 lbs | 63215 2 |

^{*}Works only with top flange valve box tops.



HYDRANT MARKERS & TOOLS


Markers Tools Accessories



Hydrant Markers & Tools Hydrant Markers

Galvanized Spring Flags with Reflective Bands

Spring-loaded Hydrant Markers are made of one-piece galvanized spring steel for corrosion resistance. The mounting bracket is part of the spring; a washer is supplied. Four 6" reflective weatherproof bands (two red and two white) are applied to the top section of the marker for superior visibility.



| PRODUCT DESCRIPTION | WT. | PART NO. |
|--------------------------------------|--------|----------|
| 4 ft. Spring Flag w/4" x 5" Flag | 4 lbs. | 40999 |
| 4" x 5" Replacement Flag | <1 lb. | 40999 1 |
| 4 ft. Spring Flag w/Reflective Bands | 3 lbs. | 41002 |
| 5 ft. Spring Flag w/Reflective Bands | 4 lbs. | 41002 1 |

HYDRANT MARKERS & TOOLS Hydrant Markers

Safety Orange Hydrant Markers

- · Double dipped in Safety Orange color paint
- 2 reflective, weatherproof stickers are supplied so hydrants can be easily located at night
- Standard rods are ½" with ½ loop for easy installation
- Large 4½" round flag—reduces chance of injury
- · Individually wrapped and packed 10 to a bundle

Universal Flag Kit

The Universal Flag Kit consists of a 4½" Lexan red disc and a center mounted U-clip and stainless steel set screw. The kit will fit any ¼" to ½" steel shaft.






| PRODUCT DESCRIPTION | WT. | PART NO. |
|------------------------------------|--------|----------|
| 48" Hydrant Marker 3/8" Galvanized | 3 lbs. | 41000 |
| 48" Hydrant Marker 1/2" Rebar | 3 lbs. | 41001 |
| 52" Hydrant Marker 3/8" Galvanized | 3 lbs. | 41004 |
| Universal Flag Kit | <1 lb. | 05819A |

HYDRANT MARKERS & TOOLS Hydrant Tools & Accessories

Hydrant Setter*

The hydrant setter greatly eases the installation of hydrants which can weigh as much as a half ton. The lifting rings, which are held in proper alignment by the spreader bar, fit over the 2½" hose nozzles and are locked in place by the hose nozzle caps.



"Out of Service" Fire Hydrant Sign



*Hydrant Setters are pull-tested certified and tagged with capacity.

| PRODUCT DESCRIPTION | WT. | PART NO. |
|---|---------|----------|
| Hydrant Setter with Spreader Bar | 10 lbs. | 63281 |
| Hydrant Out of Service Sign (7" O.D., 31/4" I.D.) | <1 lb. | 05634 1A |

HYDRANT MARKERS & TOOLS Hydrant Tools & Accessories

16" Adjustable Hydrant Wrench

This hydrant wrench is adjustable to fit up to 1¾" pentagon operating nuts and pumper or steamer caps. Also fits pin and rocker lug hose couplings with its double spanner. Now with rubber coated handle for a better grip. Zinc plated for corrosion protection.





Rubber handle for better grip

Hydrant Tags

- Galvanized attaching cable with duplex clips
- Unbreakable tempered virgin nylon
- Numbered or lettered both sides;
 3 characters standard;
 4 characters available for an additional charge
- 6 vivid color combinations
- · Crimping tool sold separately





| PRODUCT DESCRIPTION | WT. | PART NO. |
|---------------------------------|--------|----------|
| Adjustable Hydrant Wrench | 4 lbs. | 63279 |
| Hydrant Tag with Cable and Clip | <1 lb. | 41003 |
| 14" Hydrant Tag Crimping Tool | 3 lbs. | 63970 |



Service Line Puller Kits Hand Tools



Service Line Puller Kits

34" - 1" Service Line Puller Kits

With a backhoe and the Service Line Puller Kit you can remove old and failing service lines and replace them with new tubing with minimal digging, less property damage, reduced down-time and with less expense than digging the entire service and replacing it.

There are two Service Line Puller Kits available, one for ¾" and 1" pipe and one for 1¼" to 2" pipe. Each kit contains all the parts needed to remove and replace old copper, lead, steel and plastic pipe.

Features:

- The Split Bull Head gives greater "push/pull" power with its improved grabbing design.
- Our exclusive Split Bull Head attaches directly to the plain end
 of the cable, making field repairs simple, should a cable break.
 If the competitions' cable breaks you have to buy a new cable
 because the bull head is attached to it permanently.
- Our kit includes more parts than the competitions'. Refer to the tables below to see what's included.

| PRODUCT DESCRIPTION | WT. | PART NO. |
|----------------------------------|--------|-----------|
| 34"-1" Puller Kit w/50' Cable* | 48 lbs | 63150 |
| 34"-1" Puller Kit w/75' Cable● | _ | 63150 75 |
| 34"-1" Puller Kit w/100' Cable† | _ | 63150 100 |
| 3/8" x 50' Cable 7.44 ton test* | _ | 63150 2A |
| 3/8" x 75' Cable 7.44 ton test• | _ | 63150 3A |
| 3/8" x 100' Cable 7.44 ton test† | _ | 63150 4A |
| Split Bull Head*•† | _ | 63150 20 |
| Cable Grab*•† | _ | 63150 25 |
| Hammer Lock*●† | _ | 63150 30 |
| Oval Link*•† | _ | 63150 35 |
| Step Tool Box*●† | _ | 63212 9 |
| Worm Screw | _ | 63150 45 |
| Plastic Pipe Splitter*•† | _ | 63150 50 |
| Plastic Adapter* | _ | 63150 55 |
| Equalizer Pipe Grab | _ | 63150 60 |
| Cable Cutter | _ | 63150 65 |
| Starter Tool*●† | _ | 63150 70 |



Benefits:

- · Far less digging than conventional methods
- · Less damage to private property
- · No trench settlement
- · Reduces amount of time customer's service is down
- · Pulls old copper, lead, steel and plastic service lines
- · Pulls new service line and splits old plastic tubing

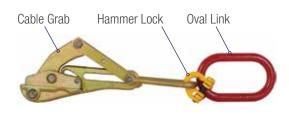




50'- 3/8" Cable 7.44 Ton Test Also available in 75' & 100' coils

Service Line Puller Kits

1¹/₄" - 2" Service Line Puller Kits





Bull Head



Bull Head



11/4" Screw-On 11/2" Screw-On 2" Screw-On Bull Head





50'- 1/2" Cable 13 Ton Test Also available in 75' & 100' coils

| PRODUCT DESCRIPTION | WT. | PART NO. |
|---|--------|-----------|
| 11/4"-2" Puller Kit w/50' Cable* | 52 lbs | 63153 |
| 1¼"-2" Puller Kit w/75' Cable● | _ | 63153 75 |
| 11/4"-2" Puller Kit w/100' Cable† | _ | 63153 100 |
| 1/2" x 50' Cable w/3/4" Pressed-On Stud* | _ | 05695 A |
| 1/2" x 75' Cable w/3/4" Pressed-On Stud. | _ | 05695 1A |
| 1/2" x 100' Cable w/3/4" Pressed-On Stud† | _ | 05695 2A |
| Cable Grab*•† | _ | 63150 25 |
| B-Hammer Lock*●† | _ | 63150 30 |
| B-Oval Link*•† | _ | 63150 35 |
| B-Step Tool Box*•† | _ | 63212 9 |
| B-Worm Screw | _ | 63153 15 |
| B-Cable Turning Crank | _ | 63153 20 |
| B-Cable Cutter | _ | 63153 25 |
| B-Screw-On Bull Head 1¼"*•† | _ | 63153 10 |
| B-Screw-On Bull Head 1½"*•† | _ | 63153 30 |
| B-Screw-On Bull Head 2"*●† | _ | 63153 35 |

See the next page for diagrams & instructions on how to use the **Service Line Puller Kit!**

Service Line Puller Kits

34" - 1" Service Line Puller Kit Instructions

A small pit, usually 4 ft. by 8 ft. is dug at the curb box and the service line is exposed. Approximately 6 to 8 inches of the exposed service line on the house side of the curb is cleaned and then cut off using a wheel cutter. Another cut is made in the line at the opposite end of the pit to allow maximum room for a long pull by the backhoe.

Inside the house, the water meter is disconnected and material around the service line is removed to allow for movement of the line.

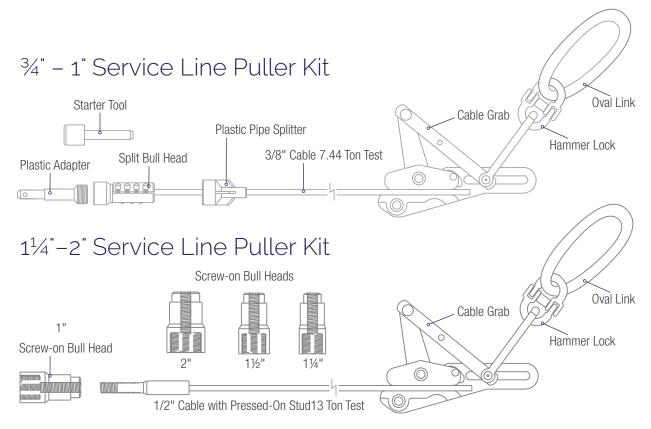
One end of the cable should be placed in the split style pulling unit (Split Bullhead 63150 20) as far as possible into the female connection. Tighten the 8 Allen screws, alternating left to right to secure them; then tighten the 3 screws on the opposite side.

If pulling iron pipe, use the Starter Tool (63150 70) with a sledge hammer to start or jar loose the pipe where it passes through the foundation; make sure the hole in the foundation wall is large enough for Split Bullhead, plastic Pipe Splitter (63150 55), male adapter or Plastic Adapter (63150 55) to pass through.

If plastic pipe is to be removed, you must use the plastic Pipe Splitter (63150 50), as plastic pipe will ball-up in the ground. If pulling plastic pipe, use the Plastic Adapter (63150 55); it is stepped for use with ¾" or 1" pipe. Simply slide your plastic pipe over the adapter and drill or punch a hole through the pipe. Then insert a bolt and locknut and tighten. Compression or flared male adapters can also be used to connect your new pipe.

Inside the house, the Split Bullhead (63150 20) and 3/8" Steel Cable is attached to the new ¾" or 1" service line. The cable is then pushed through the old service line until it is just exposed in the pit. The old service line itself is pulled slightly to make sure it will move. Once it has been determined that the line will move, the end of the cable is attached to the Cable Grab (63150 25) that is connected to one tooth of the backhoe. Initially, the cable and the old service line are pulled together, then the cable alone is used to pull the new line through. As the backhoe completes its maximum pull, the old line is cut and removed and the Cable Grab (63150 25) is reattached. This process is repeated until the new service line is pulled into position to be connected at the curb stop. Note: Always pull in a straight line; never at an angle, as this can weaken or fray the cable.

If soil conditions are extremely tight, it is advisable to use equalizer chain on the end of the pipe hooked to the oval link (63150 35). With this setup, you are pushing one end and pulling pipe at the same time. This works well and over time has shown that you will get approximately 90% of your pulls. Equalizer pipe grab (63150 60) is an optional item (see product tables).



Hand Tools

Deep Well Sockets with 1/2" Drive

These deep well sockets are ideal for use with Repair Clamps and Pipe Couplings.

Features:

- · All steel construction.
- · Six point socket for maximum surface contact.
- Approximately 7" overall length for use on clamps and couplings.
- Works with standard ½" drive ratchet.
- Recessed "hand hold" area reduces the chances of dropping.
- · Withstands minimum of 270 ft. lbs. of torque.
- Sizes: 7/8", 15/16", 11/16", 11/8" and 11/4".
- · Black industrial finish.



Features:

- · Vinyl grip handle provides greater comfort
- · Durable alloy steel blade
- Precision formed tips ensure a more secure fit
- · Chrome-plated bars for corrosion resistance

Sizes:

- 3/16" x 6" Standard
- 5/16" x 6" Standard
- 3/8" x 8" Standard
- 1pt x 3" Phillips®
- 3/16" x 3" Cabinet
- 2pt x 4" Phillips®



Deep Well Sockets come in this heavy duty canvas bag which can be rolled up for easy storage





| PRODUCT DESCRIPTION | LENGTH | WT. | PART NO. |
|-------------------------------|-----------|-------|----------|
| Deep Well Socket | 7/8 in | 1 lb | 63260 1 |
| Deep Well Socket | 15/16 in | 1 lb | 63260 |
| Deep Well Socket | 1-1/16 in | 2 lbs | 63260 2 |
| Deep Well Socket | 1-1/8 in | 2 lbs | 63260 3 |
| Deep Well Socket | 1-1/4 in | 3 lbs | 63260 5 |
| Deep Well Socket Set (in bag) | _ | 9 lbs | 63263 |
| Canvas Bag Only | _ | <1 lb | 63263 B |
| 6-pc Screw Driver Set | _ | 2 lbs | 91218 2 |

Hand Tools

Armstrong ½" Drive Micrometer Adjustable Torque Wrench



Armstrong Micrometer Torque Wrenches offer precise torque application in an easy-to-use du-rable design. Armstrong's Micrometer "Click" style torque wrenches are forged, heat treated, and assembled in the USA using high alloy, do-mestically produced steel. Manufactured to rigid specifications ensures torque wrenches are of un-equaled strength, durability, and accuracy.



Blackhawk Proto[®] 118-Piece Metric and Fractional Tool Set

Features:

- 103 Sockets & Accessories
- 5 Wrenches
- 10 Miscellaneous Tools



| PRODUCT DESCRIPTION | LENGTH | WT. | PART NO. |
|-------------------------------------|--------|--------|----------|
| Adjustable Torque Wrench | _ | 3 lbs | 63226 1 |
| 118-pc Metric & Fractional Tool Set | _ | 17 lbs | 91220 1 |

Hand Tools

2-pc Capped End Screwdriver Pry Bar Set

Features:

- All new two composite, ergonomically designed, capped-end handle.
- New capped-end handle allows the user to strike the bar with a hammer without damaging the head.
- 18" and 24" lengths.



Combo Flare & Rerounding Tool

We have redesigned the standard rounding tool by adding more gripping area and by knurling the handle, which assures a posi-tive grip and safer operation. Drive the tool part way in to round, or all the way in to flare.

The tubing end has been extended for better rounding and bored out to reduce weight. Machined pressure relief ports are added to prevent the tool from rebounding should back-pressure develop during either the rounding or flaring process. 3/4" through 2" sizes are available and feature black oxide finish to inhibit corrosion.



Combo Flare &
Rerounding Tools in handy
canvas carrying bag



| PRODUCT DESCRIPTION | LENGTH | WT. | PART NO. |
|---|---------------|--------|----------|
| 2-pc Capped End Screwdriver Pry Bar Set | 18 in & 24 in | 5 lbs | 91219 1 |
| Combo Flare & Rerounding Tool | 3/4 in | 2 lbs | 63905 |
| Combo Flare & Rerounding Tool | 1 in | 3 lbs | 63908 |
| Combo Flare & Rerounding Tool | 1-1/4 in | 4 lbs | 63911 |
| Combo Flare & Rerounding Tool | 1-1/2 in | 5 lbs | 63913 1 |
| Combo Flare & Rerounding Tool | 2 in | 8 lbs | 63916 |
| Combo Flare & Rerounding Tool Set in canvas bag | 3/4 - 2 in | 20 lbs | 63917 S |
| Canvas bag only | _ | <1 lb | 63917 B |

Hand Tools

3-pc Line-up Pry Bar Set

Features:

- Made of forged steel and heat treated for strength.
- · Black oxide finish.
- 2-Line-up Pry Bars, 14" and 20".
- 1-16" Rolling Head Pry Bar.



3-pc Rolling Head Pry Bar Set

Features:

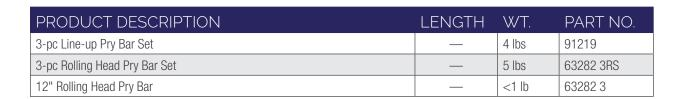
- Made of forged steel and heat treated for strength.
- · Black oxide finish.
- 3 Lengths: ½" x 12", 5/8" x 16" and ¾" x 21".



12" Rolling Head Pry Bar

Features:

- Made of forged steel and heat treated for strength.
- · Black oxide finish.



Hand Tools

Cast Iron Pipe Bursting Wedge



Dimension: 11/2" x 121/2"

NPT Corporation Cleaners

This tool can be used on corporations stops with NPT threads under the tube nut. The tube nut is removed and the cleaner is threaded on the corporation stop. Once the Cleaner is tightened the corporation can be opened and the drill bit is rotated down through the corporation, cleaning out any debris. After the Corporation Cleaner is removed the corporation is opened to flush out the loose debris.



| PRODUCT DESCRIPTION | LENGTH | WT. | PART NO. |
|-------------------------------|-----------|-------|----------|
| Cast Iron Pipe Bursting Wedge | 12-1/2 in | 3 lbs | 63303 |
| NPT Corporation Cleaners | 1/2 in | 5 lbs | 63150 5 |
| NPT Corporation Cleaners | 3/4 in | 5 lbs | 63151 |
| NPT Corporation Cleaners | 1 in | 5 lbs | 63152 |

Hand Tools

Meter Box Wrench

Made of 1" round stock. Handle is 8" long with chisel point for prying and a slot for operating meter valve on the other. Available for No. 1 (27/32") or No. 2 (11/32") pentagon nuts (see samples on right).



No. 1 Pent Nut 27/32"



No. 2 Pent Nut 11/32"





Hand Pentagon Wrench

This handy wrench is used for pentagon head bolts used in ser-vice boxes, repair lids and meter box covers. Made of steel for extra strength.



Corporation E-Z Out

The Corporation E-Z Out is used to remove $\frac{1}{2}$ " to 1" corpo-ration stops that have broken-off in the pipeline. Two sizes are available; $\frac{1}{2}$ " to $\frac{3}{4}$ " and $\frac{3}{4}$ " to 1".



| PRODUCT DESCRIPTION | SIZE | WT. | PART NO. |
|-------------------------------|-------------|-------|----------|
| Meter Box Wrench #1 Pent Nut | _ | 3 lbs | 63182 6 |
| Meter Box Wrench #2 Pent Nut | _ | 3 lbs | 63182 7 |
| Hand Pent Small 27/32 in. Nut | _ | 1 lb | 63182 4 |
| Hand Pent Large 11/32 in. Nut | _ | 1 lb | 63182 5 |
| Corporation E-Z Out | ½ in - ¾ in | 3 lbs | 63151 1 |
| Corporation E-Z Out | ¾ in - 1 in | 3 lbs | 63151 2 |

Hand Tools

No. 1 & 2 Meter Lid Wrenches

These wrenches are used to lock onto and lift meter lids with No. 1 or No. 2 pentagon nuts. Slotted pents can also be used to turn the meter valve and the points can be used to pry up covers or clean around the nut.



No. 2 Slotted Wrench

| PRODUCT DESCRIPTION | WT. | PART NO. |
|---------------------------------|-------|----------|
| No. 1 Meter Lid Wrench | <1 lb | 63182 |
| No. 1 Meter Lid Wrench, Slotted | <1 lb | 63182 01 |
| No. 2 Meter Lid Wrench | <1 lb | 63185 3 |
| No. 2 Meter Lid Wrench, Slotted | <1 lb | 63182 02 |

Hand Tools

5 ft. Tamping Bar

The angled bottom plate forces dirt under the pipe, insuring proper bedding. The top of the bar is forged flat to give it more bearing surface, helping it to hold better in the dirt while pushing pipe together.


Features:

- 11/8" round steel stock.
- 5/8" x 4" x 4" bottom plate angled to force dirt under pipe.
- Forged flat on top end for pushing pipe together.
- Weight: 16 lbs.±

This multipurpose tool can be used for tamping and assembling pipe!

Pipe Cleaner/Descaler

Our Pipe Cleaner/Descaler uses heavy chain and has more channels than our competitions'. Half of our channels are ser-rated to clean pipe more efficiently.




Now available with rubber handles

| PRODUCT DESCRIPTION | SIZE | WT. | PART NO. |
|-----------------------|---------------|--------|----------|
| Pipe Tamping Bar | 5 ft | 23 lbs | 63160 |
| Pipe Cleaner/Descaler | 3 in - 12 in | 4 lbs | 63014 |
| Pipe Cleaner/Descaler | 14 in - 36 in | 5 lbs | 63287 |

Hand Tools

48" Tile Probes

Tile probes are used as a quick and easy way to find buried water, sewer and drain lines, or electrical conduit. These simple devices can save thousands of dollars and many man hours repairing a broken line. Constructed of either fiberglass or steel for durability.



| PRODUCT DESCRIPTION | SIZE | WT. | PART NO. |
|-----------------------|-------|-------|----------|
| Fiberglass Tile Probe | 48 in | 2 lbs | 91235 1 |
| Steel Tile Probe | 48 in | 4 lbs | 63194 15 |
| Steel Tile Probe Tip | 48 in | <1 lb | 63154 1 |

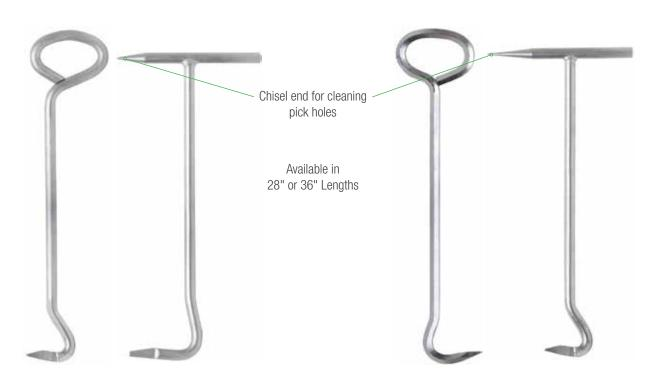


Manhole Cover Hooks Slings

Manhole Cover Hooks

Loop and Chisel & Hammer Handle Manhole Cover Hooks

In addition to the loop handle style, we've added a pick and hammer style handle, making this tool more practical. The pick end is used to clean out the pick holes and the hammer end can be used to help loosen the cover. The handle is offset 90° from the pry end and allows for two-handed operation and better leverage. In most cases this tool will be all you need to open your manhole covers. The Aluminum Manhole Cover Hook is lightweight, yet strong and it will not cause sparks that could ignite dangerous sewer gases.



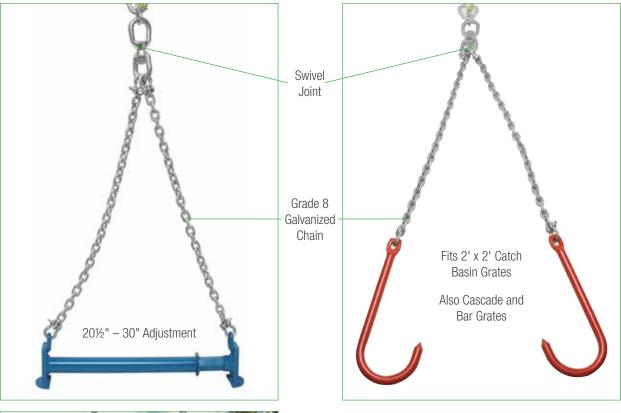
Aluminum Loop Handle and Standard Cover Hooks

Steel Loop Handle and Standard Cover Hooks

| PRODUCT DESCRIPTION | SIZE | WT. | PART NO. |
|---------------------------------|-------|-------|-----------|
| Aluminum Cover Hook | 28 in | 2 lbs | 62053 3 |
| Steel Cover Hook | 28 in | 5 lbs | 62054 |
| Steel Loop Handle Cover Hook | 28 in | 5 lbs | 62054 1 |
| Aluminum Cover Hook | 36 in | 3 lbs | 62053 5 |
| Steel Cover Hook | 36 in | 9 lbs | 62053 4 |
| Steel Loop Handle Cover Hook | 36 in | 9 lbs | 62053 2 |
| Aluminum Loop Handle Cover Hook | 28 in | _ | Non Stock |
| Aluminum Loop Handle Cover Hook | 36 in | _ | Non Stock |

Slings

Manhole/Catch Basin Setter Sling* Catch Basin Grate Sling*







*All slings and setters are pull tested.

| PRODUCT DESCRIPTION | WT. | PART NO. |
|-----------------------------|--------|----------|
| MH-Catch Basin Setter Sling | 18 lbs | 63284 2 |
| Catch Basin Grate Sling | 13 lbs | 63284 3 |

Slings

Precast Concrete Manhole Barrel Sling*





*All slings and setters are pull tested.

| PRODUCT DESCRIPTION | SIZE | WT. | PART NO. |
|-------------------------------|------|--------|----------|
| Precast Concrete Barrel Sling | 4 ft | 49 lbs | 63284 4 |
| Precast Concrete Barrel Sling | 5 ft | 59 lbs | 63284 5 |
| Precast Concrete Barrel Sling | 6 ft | 69 lbs | 63284 6 |
| Precast Sling Pin | _ | _ | 63284 1 |

INDEX

| Symbols | | G | |
|---|-------|---|----------|
| 2-pc Capped End Screwdriver Pry Bar Set | 51 | Galvanized Spring Flags with Reflective Bands | 41 |
| 2" Socket Ratchet Wrench | 35 | Gate Valve Accessories: | |
| 3-pc Line-Up Pry Bar Set | 52 | Adjustable Stem Guide | 37 |
| 3-pc Rolling Head Pry Bar Set | | Box Seat | 36 |
| 5 ft. Tamping Bar | | Handwheel for 2" Square Operating Nut | |
| 12" Rolling Head Pry Bar | | Gate Valve Tools: | |
| 14" Hydrant Tag Crimping Tool | | 2" Socket Ratchet Wrench | 35 |
| 16" Adjustable Hydrant Wrench | 44 | Broken Nut Valve Wrench | 33 |
| 22" Valve Box Cover Tongs | 39 | Rounded Nut Grabber (R.N.G.) | 34 |
| 48" Fiberglass Tile Probe | | Valve Setter | 37 |
| 48" Steel Tile Probe | | Gate Valve Wrenches: | |
| | | Accessories: | |
| A | | Bottom Nut with Pipe Shaft | 31 |
| $\overline{}$ | | Gate Stem Extension Bottom & Top Nut | |
| Adjustable Hydrant Wrench | 44 | Gate Wrench End (only | 31 |
| Adjustable Stem Guide | 37 | Opening Direction Plate | 31 |
| Adjustable Torque Wrench | | Top Nut with Pipe Shaft | 31 |
| All-In-One Combo Key | 21 | Aluminum Ratchet Handle (only) | 27–28 |
| Aluminum MH Cover Hooks | 59 | Gate Wrench Extension Stems | 30 |
| Aluminum Ratchet Gate Handle | | Ratchet Gate Handle (only) | 27–28 |
| Aluminum Ratchet Gate Wrench | | Ratchet Gate Wrenches | 27 |
| | | Standard Gate Wrenches | 30 |
| B | | Steel Ratchet Handle (only | 27-28 |
| D | | Telescopic Gate Wrenches | 29 |
| Blackhawk Proto 118-Piece Tool Set | | Folding Handle Telescopic Gate Wrenches | |
| Bottom Nut with Pipe Shaft | 31 | Straight Handle Telescopic Gate Wrenches | |
| Box Cleaners | 23-25 | Gate Wrench Extension Stems | 30 |
| Box Seat | 36 | | |
| Broken Nut Valve Wrench | 33 | \sqcup | |
| | | 1 1 | |
| | | Hand Pentagon Wrench | 54 |
| | | Handwheel For 2" Square Operating Nut | |
| Cast Iron Pipe Bursting Wedge | | Heavy Duty Service and Valve Box Cleaners | |
| Catch Basin Grate Sling | | Retrieving Spoons: | |
| Chisel & Hammer Handle MH Cover Hooks | | Needle Nose Grip | 23 |
| Combination Valve & Curb Key Set | | Shark Grip | 23 |
| Combo Flare & Rerounding Tool | | Standard Cleaner Spoon | |
| Corporation Cleaners | | Valve Box Clam Spoon | |
| Corporation E-Z Out | 54 | High Security Service Box Locking Device | |
| | | High Security Service Box Extractor | |
| | | | 10 |
| | | Hydrant Markers: | 11 |
| Deep Well Sockets with ½" Drive | 49 | Galvanized Spring Flags with Reflective Bands | |
| | | 4" x 5" Replacement Flag | 41 42 |
| F | | Safety Orange Hydrant Markers | |
| | | Universal Flag Kit | 42 |
| Folding Handle Telescopic Gate Wrenches | 29 | Hydrant Out of Service Sign | 43 |

INDEX

| Hydrant Setter | 43 |
|--|-----|
| Hydrant Tag Crimping Tool | 44 |
| Hydrant Tags | 44 |
| Hydrant Tools: | |
| 14" Hydrant Tag Crimping Tool | |
| 16" Adjustable Hydrant Wrench | |
| Hydrant Setter | 43 |
| | |
| | |
| Line-Up Pry Bar Set | 52 |
| Loop Handle MH Cover Hooks | |
| | |
| M | |
| | 0.0 |
| Manhole/Catch Basin Setter Sling | |
| Manhole Cover Hooks | |
| Meter Box Wrench | |
| Meter Lid Wrenches | 55 |
| N | |
| I V | |
| No. 1 & 2 Meter Lid Wrenches | 55 |
| NPT Corporation Cleaners | 53 |
| | |
| | |
| Opening Direction Plate | 31 |
| Out of Service Fire Hydrant Sign | |
| | |
| P | |
| Dina Claanar/Dagaalar | 56 |
| Pipe Cleaner/Descaler Precast Concrete Manhole Barrel Sling | |
| Pry Bar Sets: | |
| 3-pc Line-Up Pry Bar Set | |
| 3-pc Rolling Head Pry Bar Set | |
| 12" Rolling Head Pry Bar | |
| TE Holling Hodd Fry Ball | 02 |
| R | |
| | |
| Rolling Head Pry Bar Set | 52 |
| Rounded Nut Grabber (R.N.G.) | 34 |
| C | |
| 5 | |
| Safety Orange Hydrant Markers | 42 |
| Service Box Accessories: | _ |
| High Security Service Box Locking Device | 18 |
| Rods & Risers: | |

| Centering Rod Adapter | 16 |
|---|----------|
| Telescoping Top Riser 2." Service Box | 16 |
| Service Box Extensions: | |
| 1" SB Extension w/1 Set Screw | 17 |
| 1" SB Extension w/2 Set Screws | 17 |
| 1" SB Extension w/3 Set Screws | 17 |
| 1-1/4" Service Box Extension with 2 Set Screw | s 17 |
| Service Box Cleaners: | |
| Drawings | 24 |
| 1" Service Box Cleaning Auger | |
| 2-1/2" Service Box Cleaning Auger | |
| Heavy Duty Service & Valve Box Cleaner | 23 |
| Service & Valve Box Cleaner Handle Assembly | 23 |
| Service & Valve Box Cleaner Spoons | 23 |
| Service Box Wrenches: | |
| 18" T Handle: | |
| 2-Hole End | 6 |
| Curb End | |
| Pent End_ | |
| Pent with Curb Kicker | ` 1(|
| Rod End | ' ` |
| Extended Shaft: | · |
| Curb x Pent | 1(|
| Rod x 2-Hole | |
| Rod x Pent | |
| Miscellaneous: | |
| Point x Chisel Combo Key | 12 |
| Rod End: | |
| Rod x Pent x 2-Hole on Handle | 8 |
| Rod x Pent x 2-Hole on Handle w/Debris Cleane | er 8 |
| Slide Handle: | |
| Curb x Pent | 1 |
| Rod x 2-Hole | |
| Rod x Pent | |
| Telescopic Curb: | |
| Buffalo Style | 13 |
| Tools: | |
| 2." Service Box Adjusting Tool, Screw Type | 14 |
| 16" Service Box Cross Wrench | 14 |
| Wrench Ends | |
| Service Line Puller Kits: | |
| Sewer & Drain Products: | |
| Manhole Cover Hooks: | |
| Aluminum MH Cover Hooks | 59 |
| Chisel & Hammer Handle MH Cover Hooks | 59 |
| Loop Handle MH Cover Hooks | 5. |
| Steel MH Cover Hooks | 5. |
| Slings: | |
| Catch Basin Grate Sling | 60 |
| J | |

INDEX

| Manhole/Catch Basin Setter Sling | 60 |
|---|----|
| Precast Concrete Manhole Barrel Sling | |
| Socket Ratchet Wrench | 35 |
| Spoons: | |
| Needle Nose Grip | 23 |
| Shark Grip | 23 |
| Standard Cleaner Spoon | 23 |
| Valve Box Clam Spoon | 23 |
| Standard Gate Wrenches | 30 |
| 6-pc Screwdriver Set | |
| Steel MH Cover Hooks | 59 |
| Steel Ratchet Gate Handle | |
| Steel Tile Probe | 57 |
| Stem Guide | |
| Straight Handle Telescopic Gate Wrenches | |
| Τ | |
| Tamping Bar, Steel | 56 |
| Tile Probes: | |
| Fiberglass Utility Probe | 57 |
| Steel Tile Probe | 57 |
| Steel Tile Probe Tip | 57 |
| Top Nut with Pipe Shaft | 31 |
| Torque Wrench | 50 |
| \bigcup | |
| Universal Flag Kit | 42 |
| \vee | |
| Valve Box Tools: | |
| 22" Valve Box Cover Tongs | |
| Valve Box Cover Die Bar | |
| Valve Box Top Lifter | 39 |
| Valve & Service Box Cleaner Drawings | 24 |
| Valve & Service Box Cleaner Handle Assembly | 23 |
| Valve Setter | 37 |

| ١ | ١ | / | 7 |
|---|-----|----|---|
| ١ | .) | ί. | / |
| | V | V | |

| /aterworks lools: | |
|--|----|
| /4" - 1" Service Line Puller Kits | 46 |
| 3/4" - 1" Service Line Puller Kit Instructions | 48 |
| -1/4" - 2" Service Line Puller Kit | |
| 1-1/4" - 2" Service Line Puller Kit Instructions | |
| and Tools: | |
| 2-pc Capped End Screwdriver Pry Bar Set | 51 |
| 3-pc Line-Up Pry Bar Set | |
| 3-pc Rolling Head Pry Bar Set | 52 |
| 5 ft. Tamping Bar | |
| 48" Fiberglass Tile Probe | |
| 48" Steel Tile Probe | 57 |
| Armstrong 1/2" Drive Adjustable Torque Wrench | 50 |
| Blackhawk Proto 118-Piece Tool Set | 50 |
| Cast Iron Pipe Bursting Wedge | |
| Combo Flare & Rerounding Tool | |
| Corporation Cleaners | |
| Corporation E-Z Out | 54 |
| Deep Well Sockets with ½" Drive | |
| Fiberglass Tile Probe | |
| Hand Pentagon Wrench | |
| Line-Up Pry Bar Set | |
| Meter Box Wrench | |
| Meter Lid Wrenches | |
| No. 1 & 2 Meter Lid Wrenches | |
| NPT Corporation Cleaners | |
| Pipe Cleaner/Descaler | |
| Rolling Head Pry Bar | |
| 6-pc Screwdriver Set | 49 |
| Steel Tile Probe Tip | 57 |

TERMS AND CONDITIONS OF SALE

- Acceptance: All orders from the Purchaser are based upon acceptance within 10 days of receipt of written order, by authorized personnel of the Seller and with approval by Seller's Credit Department.
- Cancellations: SPECIAL OR NON-STOCK ITEMS MAY NOT BE CANCELLED OR RETURNED AFTER PRODUCT IS PLACED INTO PRODUCTION. All charges or costs incurred in cancellations or order changes will be billed to the purchaser.
- Claim of Mechanic's Lien: Pursuant to the provisions of applicable state law, purchaser and owner, or person having charge of property for which labor is to be performed or materials to be supplied, are on notice of seller's claim of a mechanic's lien on said property pending full payment of the amount contained on this invoice, plus applicable service charges.
- Communications: Payments are to be directed to: New Concept Tools, PO Box 350002, Boston, MA 02241-0502; All other correspondence to 25 Town Farm Road, PO Box 419, S. Barre MA 01074; Telephone: 1-978-355-4641.
- Returns: Materials cannot be returned without NCT's written consent. THE SOLE AND EXCLUSIVE REMEDY FOR ITEMS ALLEGED TO BE DEFECTIVE IN WORKMANSHIP OR MATERIAL WILL BE THE REPLACEMENT OF THE ITEMS SUBJECT TO THE MANUFACTURER'S INSPECTION AND WARRANTY. All other returned material is subject to a MINIMUM 25% RE-HANDLING CHARGE, plus transportation charges. Unless otherwise agreed by the Buyer and NCT, all credit for returned material will be applied to future orders, subject to approval by the NCT Credit Department. All credits once written will be applied to future purchases.
- Shipment: Shipment of all products is to one given destination for all items including pipe, unless otherwise indicated in writing. Risk of loss shall transfer to the Buyer upon tender of goods to Buyer, Buyer's representative, or common carrier. The cost of any special packing or special handling caused by Buyer's requirements or requests shall be added to the amount of the order. If Buyer causes or requests a shipment delay, or if NCT ships or delivers the products erroneously as a result of inaccurate, incomplete or misleading information supplied by Buyer or its agents or employees, storage and all other additional costs and risks shall be borne solely by Buyer. Claims for products damaged or lost in transit should be made by Buyer to the carrier, as NCT's responsibility ceases upon tender of goods to Buyer, Buyer's representative or common carrier. Delivery will be made on hard surfaces only. Any damage or towing charges resulting from "non-hard surface deliveries" shall be the responsibility of the buyer.
- Guarantee: NCT agrees to furnish new merchandise in exchange for any merchandise sold that is found to be defective in manufacture for a period of one year if used for its intended purpose and within warranties and/or guaranties of the Manufacturer. We assume no further liability of any kind such as for labor costs, expenses or any type of damage, direct or indirect, resulting from the use of the merchandise claimed defective. Written notice must be received by this office within 14 calendar days of first becoming aware of any defective merchandise in order to mitigate damages and allow NCT an opportunity to place the manufacturer on notice. Failure to provide proper notice to NCT will bar any claim for defective material.
- Limited Warranty: Neither NCT nor the product manufacturer shall be liable for any injury, loss or damage rising out of the use or inability to use any product sold by us. Before using any product contained in our catalog, the user must determine the product's suitability for its intended use. The user assumes all risk in connection therewith; neither NCT nor the manufacturer knows or has reason to know the use to which the user will put the product. THE BUYER'S SOLE AND EXCLUSIVE WARRANTY, IF ANY, IS THAT PROVIDED BY THE PRODUCT'S MANUFACTURER. NCT MAKES NO EXPRESS OR IMPLIED WARRANTIES. NCT HEREBY DISCLAIMS ALL EXPRESS OR IMPLIED WARRANTIES, WHETHER IMPLIED BY OPERATION OF LAW OR OTHERWISE, INCLUDING, WITHOUT LIMITATION, ALL IMPLIED WARRANTIES OF MERCHANTABILITY AND FITNESS OR FITNESS FOR A PARTICULAR PURPOSE. UNDER NO CIRCUMSTANCES, AND IN NO EVENT, WILL NCT BE LIABLE FOR PERSONAL INJURY OR PROPERTY DAMAGE OR ANY OTHER LOSS, DAMAGE, COST OR REPAIRS OR INCIDENTAL, PUNITIVE, SPECIAL, CONSEQUENTIAL, OR LIQUIDATED DAMAGES OF ANY KIND, WHETHER BASED UPON WARRANTY, CONTRACT, STRICT LIABILITY, NEGLIGENCE OR ANY OTHER CAUSE OF ACTION ARISING IN CONNECTION WITH THE DESIGN. MANUFACTURE, SALE, TRANSPORTATION, INSTALLATION, OR REPAIR OF THE PRODUCTS SOLD BY NCT. BUYER ACKNOWLEDGES AND AGREES THAT UNDER NO CIRCUMSTANCES, AND IN NO EVENT, SHALL NCT'S LIABILITY, IF ANY, EXCEED THE NET SALES PRICE OF THE DEFECTIVE PRODUCT(S).

- Loss or Damage: NCT's responsibility ends when goods are delivered in good condition to and receipted for by the carrier, consignee or purchaser.
- Payment Terms: NCT Open Credit accounts are established for commercial, non-consumer use only. Unless an approved commercial Open Credit account is established, payment in good funds or approved check must be made before or at time of delivery. Commercial Credit terms are Net 30 days, no cash discounts allowed. Service Charges commence after 30 days and are calculated on the last day of the month in which the 30th day falls. SERVICE CHARGE IS 1½% PER MONTH (18% A.P.R.) ON THE BALANCE OVER 30 DAYS OF AGE. THE BUYER AGREES TO PAY ALL COSTS AND EXPENSES OF COLLECTION, INCLUDING REASONABLE ATTORNEY'S FEES, and NCT claims a mechanic's lien under applicable state law.
- **Prices:** Subject to change without notice except where firm quotations have been approved in writing by authorized management personnel of the Company.
- Product Use: Products listed in our catalog are intended for use only by
 professionals in the water, sewer and drain industry. Special training, permits
 and/or licenses may be required before using various items in this catalog.
 Many items in this manual are harmful if used improperly. We recommend
 reading and following manufacturer's instructions and procedures carefully.
 Please contact your NCT representative before proceeding if you have problems.
- **Purchaser's Terms:** Purchase orders issued pursuant to a NCT quotation shall be deemed issued subject to all NCT terms and conditions herein contained. These terms and conditions shall supersede those of the purchaser.
- Shipments: NCT shall not be responsible for delays caused by strikes, embargoes, fires, accidents or any other cause beyond our control, including delays in manufacturing or in shipment by the manufacturer for material not in stock at NCT warehouse at the time of sale.
- Inspection and Acceptance: Claims for damage, shortage or errors in shipping must be reported within 10 days following delivery to Buyer. Buyer shall have 10 days from the date Buyer receives any products to inspect such products and services for defects and nonconformance and notify NCT, in writing, of any defects, nonconformance or rejection of such products. After such 10 day period, Buyer shall be deemed to have irrevocably accepted the products, if not previously accepted. After such acceptance, Buyer shall have no right to reject the products for any reason or to revoke acceptance. Buyer hereby agrees that such 10 day period is a reasonable amount of time for such inspection and revocation.
- Taxes: Prices do not include any present or future federal, state, or local taxes (including, without limitation, sales tax, use tax, excise tax, or otherwise) unless specifically stated. It is the responsibility of the Buyer to pay all such taxes. Taxes where applicable may be added to the price of the products and shall be paid by the Buyer, unless the Buyer furnishes to NCT a tax exemption certificate in a form agreeable to the applicable taxing authorities. If NCT is required to prepay and such tax, Buyer will reimburse NCT in full upon demand.
- Governing Law: This transaction shall be governed in all respects by the laws of the State of Massachusetts (excluding choice of law provisions). All actions, regardless of form, arising out of or in connection with this transaction, the products sold by NCT, or the relationship between the Buyer and NCT shall be brought in the courts of the State of Massachusetts within the applicable statutory period.
- Entire Agreement: This document constitutes the entire, complete, and exclusive agreement between the parties with respect to the subject matter hereof and contains all the agreements and conditions of sale; no course of dealing or usage of the trade shall be applicable unless expressly incorporated herein. The terms and conditions contained herein may not be added to, modified, superseded or otherwise altered except by a written modification signed by authorized management personnel of NCT. All transactions shall be governed solely by the terms and conditions contained herein. All purchase orders issued pursuant to a NCT quotation shall be deemed issued subject to all NCT terms and conditions herein contained. These terms and conditions shall supersede those of the Buyer.
- Warranty Disclaimer: NCT has made a conscious effort to accurately describe the products contained in our catalog. Descriptions and illustrations are intended only for identification purposes and do not express or imply a warranty that these products are merchantable or fit for a particular purpose or that the products contained in this manual will necessarily conform to the illustrations or descriptions.



Who We Are

For over 30 years, QWP has been a trusted source of leading-edge products for the water and wastewater industries. Working with our partner foundries and manufacturers, we have been able to develop and distribute whole lines of specialized products.



PIPE FABRICATION

Pipe Fabrication and Specialty Products for the Water and Wastewater Industry

Quality Water Products has been manufacturing and distributing waterworks products throughout the Northeast since 1978. As a member of the National Association of Pipe Fabricators, we are third party inspected by The National Sanitation Foundation (N.S.F.) to ensure the highest quality workmanship and full compliance with ANSI/AWWA standards.

Estimating & Sales Department

Our veteran sales and estimating staff is a knowledgeable group with years of experience. We can provide a detailed item by item take-off for any size treatment plant or pump station, as well as assist you with technical help you may need along the way. We offer full sets of AutoCad drawings, color coded and piece marked for easy installation of the most complicated systems.



Fabrication & Machine Shop

In response to our growing need to expand the "Full Service Concept," Quality Water Products offers pipe fabrication and direct technical support. These services are available at our fabrication facility in South Barre, Mass. The QWP machine shop is geared specifically to produce all types of flanged and grooved pipe as well as drilling, tapping, welding and other diverse fabrications. QWP's fabrication facility is capable of handling pipe sizes from 3" to 60" in lengths up to 20 feet and can fabricate flanged ductile iron pipe to your exact requirements.

CASTINGSFrames and Covers

QWP is the name behind successful products like the Pav-Loc frame, Quick Rise, EZ Rise and Lok-N-Rise covers, to name just a few.

Certain-Teed Line of Hinged Ductile Iron Manhole Frames Covers & Grates

QWP is an authorized Certain-Teed master-stocking distributor.





CASTINGS

A Complete Line of Valve and Service Boxes

Features both slide and screw type as well as the most complete selection of the various risers for all types of boxes including valve, service, Erie and roadway.

Meter Box Covers

QWP is one of the largest manufacturers of North American meter box covers and is also capable of producing piped meter pits for up to 2" meters, plus specialty pits such as our flush type hydrant pit.

A Complete Line of Products for the Growing Manhole Rehabilitation Business, Such As:

SealGuard Water Sealing Solution - SealGuard II is a highly reactive two-component hydrophobic polyurethane water stop system.

LADTECH HDPE Riser Rings - Ladtech, Inc. has revolutionized the underground industry by reinventing the manhole adjusting ring - offering a solution to the age-old problems associated with concrete manhole adjusting rings.

Warren Environmental liner systems - The Warren Environmental System of specialty 100% solids, zero V.O.C. epoxies have been used to rehabilitate and protect deteriorating infrastructure for over twenty years.

Hinged Manhole Frames And Covers - are designed to be ergonomically positive — that is, easy for one person to operate, with no special equipment necessary



More Products: Valve and Service Boxes, Risers and Covers, Lok-n-Rise Valve Box Covers, Service Box Repair Lids, Meter Pits & Covers and Highway Castings.



6" & 12" E-Z Rise



Fixed Risers



Slide Risers w/Dirt Shield



Telescoping Top Riser for 2½" Service Box

Meter Pits



Lok-n-Rise Valve Box Cover



Standard Valve Box Cover



Service Box Covers



Service Box Foot Piece



Meter Pit Covers



Erie Style Service Boxes



Valve Boxes



Inside & Outside Buffalo Box Repair Lids



Frames & Covers



Frames & Grates





PIPE O.D. CHART

| WATER PIPE | | | | | | | | | | | | | | | | | | | | | |
|--|-------|-------|-------|-------|-------|-------|-------|-------|-------|-------|-------|-------|-------|-------|-------|-------|-------|-------|-------|-------|-------|
| Copper Tubing & Polyethylene (CTS) | | | | | | | | | | | | | | | | | | | | | |
| Nominal Pipe Size (Inches) | 1/2 | 3/4 | 1 | 1-1/4 | 1-1/2 | 2 | 2-1/2 | 3 | 4 | 5 | 6 | 8 | 10 | 12 | 14 | 16 | 18 | 20 | 24 | 30 | 36 |
| Copper Tubing | 0.625 | 0.875 | 1.125 | 1.375 | 1.625 | 2.125 | 2.625 | 3.125 | 4.125 | 5.125 | 6.125 | | | | | | | | | | |
| Polyethylene (CTS) | 0.625 | 0.875 | 1.125 | 1.375 | 1.625 | 2.125 | | | | | | | | | | | | | | | |
| | | | | | | | | | | | | | | | | | | | | | |
| Nominal Pipe Size (Inches) | 1/2 | 3/4 | 1 | 1-1/4 | 1-1/2 | 2 | 2-1/2 | 3 | 4 | 5 | 6 | 8 | 10 | 12 | 14 | 16 | 18 | 20 | 24 | 30 | 36 |
| Steel Pipe - Schedule 40 STD | 0.84 | 1.05 | 1.315 | 1.66 | 1.90 | 2.375 | 2.875 | 3.50 | 4.50 | 5.563 | 6.625 | 8.625 | 10.75 | 12.75 | 14.00 | 16.00 | 18.00 | 20.00 | 24.00 | 30.00 | 36.00 |
| PVC Plastic Pipe (Polyvinylchloride) | | | | | | | | | | | | | | | | | | | | | |
| Sch 40 & 80 (ASTM D1785) SDR 21-41 | | | 1.32 | | 1.90 | 2.38 | 2.88 | 3.50 | 4.50 | | 6.63 | 8.63 | 10.75 | 12.75 | 14.00 | 16.00 | 18.00 | 20.00 | 24.00 | 30.00 | 36.00 |
| AWWA C900 (4"-12"), C905 (14-48") | | | | | | | | | 4.80 | | 6.90 | 9.05 | 11.10 | 13.20 | 15.30 | 17.40 | 19.50 | 21.60 | 25.80 | 32.00 | 38.30 |
| Cast/Ductile Iron | | | | | | | | | | | | | | | | | | | | | |
| Nominal Pipe Size (Inches) | | | | | | 2 | | 3 | 4 | | 6 | 8 | 10 | 12 | 14 | 16 | 18 | 20 | 24 | 30 | 36 |
| Class 100-250 AWWA Centrifugal | | | | | | | | 3.96 | 4.80 | | 6.90 | 9.05 | 11.10 | 13.20 | 15.30 | 17.40 | 19.50 | 21.60 | 25.80 | 32.00 | |
| Class A - B AWWA Pit Cast | | | | | | 2.50 | | 3.80 | 4.80 | | 6.90 | 9.05 | 11.10 | 13.20 | 15.30 | 17.40 | 19.50 | 21.60 | 25.80 | 31.74 | |
| Class C-D AWWA Pit Class | | | | | | | | 3.96 | 5.00 | | 7.10 | 9.30 | 11.40 | 13.50 | 15.65 | 17.80 | 19.92 | 22.06 | 26.32 | | |
| All Classes - Ductile Iron/C-900 | | | | | | | | 3.96 | 4.80 | | 6.90 | 9.05 | 11.10 | 13.20 | 15.30 | 17.40 | 19.50 | 21.60 | 25.80 | 32.00 | 38.30 |
| Polyethylene HDPE 3408 (High Density Polyethylene) | | | | | | | | | | | | | | | | | | | | | |
| Nominal Pipe Size (Inches) | 2 | 3 | 4 | 5 | 6 | 7 | 8 | 10 | 12 | 14 | 16 | 18 | 20 | 22 | 24 | 26 | 28 | 30 | 32 | 34 | 36 |
| Polyethylene 3408 (IPS Size) | 2.37 | 3.50 | 4.50 | 5.56 | 6.62 | 7.12 | 8.62 | 10.75 | 12.75 | 14.00 | 16.00 | 18.00 | 20.00 | 22.00 | 24.00 | 26.00 | 28.00 | 30.00 | 32.00 | 34.00 | 36.00 |
| HDPE 3408 - DI Pipe Size | | | | | | | | 3.96 | 4.80 | | 6.90 | 9.05 | 11.10 | 13.20 | 15.30 | 17.40 | 19.50 | 21.60 | 25.80 | 32.00 | 38.30 |
| Asbestos-Cement Class 150-200, Transite | | | | | | | | | | | | | | | | | | | | | |
| Nominal Pipe Size (Inches) | | | | | | | | 3 | 4 | | 6 | 8 | 10 | 12 | 14 | 16 | 18 | 20 | 24 | 30 | 36 |
| Machined End | | | | | | | | 3.84 | 4.81 | | 6.91 | 9.11 | 11.66 | 13.92 | 16.22 | 18.46 | 20.94 | 23.28 | 27.96 | | |
| Ring-Tite Rough Barrel | | | | | | | | 4.13 | 5.07 | | 7.17 | 9.37 | 11.92 | 14.18 | 16.48 | 18.72 | | | | | |
| Minimum Standard Rough Barrel | | | | | | | | | 4.97 | | 7.047 | 9.27 | 11.82 | 14.08 | 16.38 | 18.62 | 21.20 | 23.54 | 28.22 | | |
| Maximum Standard Rough Barrel | | | | | | | | | 5.32 | | 7.37 | 9.57 | 12.12 | 14.38 | 16.73 | 18.97 | 21.20 | 23.54 | 28.22 | | |
| SEWER PIPE | | | | | | | | | | | | | | | | | | | | | |
| Nominal Pipe Size (Inches) | | | | | 4 | 5 | 6 | 8 | 10 | 12 | 14 | 15 | 16 | 18 | 21 | 24 | 27 | 30 | 36 | 42 | 48 |
| Asbestos-Cement Sewer | | | | | | | | | | | | | | | | | | | | | |
| AC Class 1500 | | | | | 4.81 | 5.90 | 6.92 | 9.02 | 11.12 | 13.22 | 15.30 | 16.34 | 17.38 | | | | | | | | |
| AC Class 2400 | | | | | 4.87 | 5.97 | 6.98 | 9.04 | 11.16 | 13.26 | 15.36 | 16.42 | 17.46 | 19.54 | 21.66 | 25.78 | | | | | |
| AC Class 3300 | | | | | 5.03 | 6.15 | 7.14 | 9.22 | 11.36 | 13.50 | 15.46 | 16.66 | 17.72 | 19.82 | 21.88 | 26.10 | | 32.34 | | | |
| AC Class 4000 | | | | | | | | | 11.50 | 13.64 | 15.78 | 16.84 | 17.90 | 20.02 | 22.10 | 26.32 | | 32.60 | | | |
| AC Class 5000 | | | | | | | | | 11.70 | 13.86 | 16.00 | 17.06 | 18.14 | 20.36 | 22.32 | 26.60 | | 32.90 | | | |
| ABS and Armco Truss | | | | | | | | | | | | | | | | | | | | | |
| ABS-SDR 23.5 D-2751 | | | | | 4.21 | | 6.27 | | | | | | | | | | | | | | |
| Armoc Truss - D-2680 | | | | | | | | 9.41 | 11.75 | 14.07 | | 17.60 | | | | | | | | | |
| PVC SDR 35 | | | | | | | | | | | | | | | | | | | | | |
| PVC SDR 35 | | | | | 4.21 | | 6.27 | 8.40 | 10.50 | 12.50 | | 15.30 | | 18.70 | 22.05 | 24.80 | 27.95 | 32.00 | 38.30 | 44.50 | 50.80 |
| Clay Pipe | | | | | | | | | | | | | | | | | | | | | |
| | | | | | 5.115 | 6.48 | 7.56 | 9.67 | 12.19 | 14.53 | | 17.95 | | 21.53 | 25.28 | 28.67 | 31.57 | 35.00 | | | |
| Clay (average) | | | | | | | | | | | | | | | | | | | | | |
| PVC Schedule 40 | | | | | | | | | | | | | | | | | | | | | |
| | | | | | 4.50 | | 6.62 | 8.62 | 10.75 | 12.75 | | | | | | | | | | | |
| PVC Schedule 40 | | | | | 4.50 | | 6.62 | 8.62 | 10.75 | 12.75 | | | | | | | | | | | |
| PVC Schedule 40 PVC Schedule 40 ASTM D-1785 | | | | | 4.50 | | 6.62 | 9.16 | 10.75 | | | 17.65 | | 21.10 | | 28.30 | | 36.10 | 42.25 | | |
| PVC Schedule 40 PVC Schedule 40 ASTM D-1785 Corrugated Polyethylene Drainage | | | | | | | | | | | | 17.65 | | 21.10 | | 28.30 | | 36.10 | 42.25 | | |

